

CONTENTS

AFL Sydney 2010 Officials	1
AFL State Manager – AFL NSW/ACT Development's Report	2
Senior Football Operations Manager's Report	4
Football Services Manager's Report	8
AFL Sydney Umpiring Group Report	11
Club Pathway Policy	14
Representative Football	17
Phelan Medal	26
Phelan Medallist	27
NAB Rising Star	28
Volunteer of the Year	29
Hall of Fame	30
Club Championship Award	31
AFL Sydney Team of the Year	32
AFL Merit Award	34
AFL NSW/ACT Life Membership	35
Finals	36
Finals Match Results	38
Grand Final Photo's	45
Publicity	46
Club Field Umpires	47
Club Incentive Scheme	47
Television Coverage	48
Mean Fiddler Player of the Week	48
Sponsorship/Approved Suppliers	49
Football Record	49
Footy Tipping	50
Photography	50
Tribunal	51
2010 Premiers	52
2010 Grand Final Best on Ground Winners	53
2010 Miscellaneous Awards	53
2010 Leading Goal Kickers	54
2010 League Best and Fairest	55
2010 Competition Ladders	57
From the Vault	59
2010 Home and Away Results	60
Club Statistics	73
Best & Fairest Votes – Complete	74

Photo's in the Annual Report courtesy of Michael Vettas Photography

AFL SYDNEY

2010 OFFICIALS

Senior Football Operations Manager Garry Burkinshaw

Football Services Manager - North Andrew Knott

Club Development Officer – Western Sydney Kirsty Moon

Tribunal Panel

Brian Langton (Chair) Chris Raper Barry Richardson Richard O'Keefe Kim Perry Tony O'Donnell Jason Downing Daniel Reiss *Appeals Board* Peter Hastings (Chair) Alec Leopold Don Roach

Representative Staff

Coach	Seniors Leigh Forsyth	Development Brad Pullin	Emerging Players Leigh Brain
Asst Coaches/	Terry Mudge	Mick Keys	Leigh Forsyth
Selectors	Richard Gerke		0 7
Selector	Garry Burkinshaw	Garry Burkinshaw	
Selector/Manager	Graeme Merkel	Adrian Raftery	Garry Burkinshaw
Captain	Declan Donohue	Lachlan Pryor	Kieran Emery
Physios	David Pattison	Ryan Broad (Wagga)	David Pattison
Trainers	Bruce Hunter	Lee Clout (Wagga)	Bruce Hunter
	Russell Penton	Megan Sales (Wagga)	
Boardman	Brett Pettersen		
Statistics	Don Leishman		

Hall of Fame Members

Ralph Roberston, Jack Dean, Stan Milton, Roy Hayes, Jimmy Stiff, Jack Williamson, Harry Free, Col Harris, Billy McKoy, Rod Podbury, Ellis Noack, Cec Quilkey, Jack Armstrong, John Hardy, Frank Dixon, Rod Miles, Bryan Tyler, Dan Wilson, Ray Moore, Alf Penno, Ian Allen, John Grose, Anthony Quinn, Chris O'Dwyer, Graeme Sambrook, Paul Bouchier, Simon Wilson, William Cottis, Ralph Turner, Bob Sterling

AFL STATE MANAGER - NSW/ACT DEVELOPMENT'S REPORT



Season 2010 has provided some significant achievements which has put the competition in a great position heading into the future.

The introduction of divisionalisation last year has already paid dividends with two new clubs, Auburn and Saints afc, plus five new teams entering the competition this season.

The establishment of the under 18 pathway policy this year is a major stepping stone which will help encourage junior players to transition into see this as a major process for the betterment of the competition

senior football. We see this as a major process for the betterment of the competition.

Representative football was again played at a high standard this year. The AFL Sydney senior side travelled to Melbourne to play Victorian Amateurs. While the team didn't get the result they were seeking, players would have benefited immensely from the experience under the guidance of Leigh Forsyth. Representative football was also played in Wagga Wagga at the 2010 Regional Championships. Congratulations to AFL Sydney which went on to win the coveted title. It was a fantastic achievement for the side given the average age was 20-years-old and they beat the best country footballers from the Riverina, Farrer and Black Diamond leagues.

There has been plenty of talk about the establishment of the Northern States League in 2011. This league will change the landscape of AFL Sydney football and it is hoped to have Sydney representation in 2012.

The local football competition in Sydney continues to improve in standard both on and off the field. We acknowledge that the resources available to clubs are limited however we are indebted to the role the game's volunteers play.

The introduction of Team GWS has also assisted in providing players with more opportunities to play for the club in the TAC Cup. Local players have again had the opportunity to play as a top up player in the Sydney Swans reserves side. This experience is invaluable for players aspiring to join an AFL club in future drafts.

Once again we couldn't be happier with the number of AFL Sydney matches scheduled at Blacktown Olympic Park. The state of the art facility is easily the best AFL Sydney ground and we look forward to playing there again next year.

In 2010 the Facilities Department has been able to contribute towards a number of outcomes for senior AFL clubs in Metropolitan Sydney. These include the completion of a \$5.3 million new amenities building and club rooms for the Balmain AFC at Drummoyne Oval, the completion of \$500,000 Surface Reconstruction for the Western Suburbs AFC at Picken Oval, the opening of Gipps Road Oval for the Holroyd/Parramatta AFC following the completion of the \$400,000 resurfacing project, the completion of the \$100,000 resurfacing project for the Campbelltown AFC at Monarch Oval, as well as acquiring two new grounds in Mona Park for the Auburn Tigers to train and play matches.

The AFL (NSW/ACT) Talented Player Program, which has grown significantly in recent years, has been bolstered with the establishment of the Sydney Swans and Team GWS Academies. This is a major milestone with the possibility of NSW/ACT players now being provided with additional development work and the increased opportunity to play at the elite level in their home state.

While over ten players joined AFL clubs through the AFL (NSW/ACT) scholarship system, which ended in July, Team GWS has signed a number of southern NSW players in Kurt Aylett, Sam Schulz, Anthony Miles, Mark Whiley, Jacob Townsend along with Canberra's Josh Bruce.

Again, thank you for all of your dedication and support this season. As you can tell we have made some significant achievements which will put the game in better shape for future generations.

Simon Laughton AFL State Manager - NSW/ACT Development

SENIOR FOOTBALL OPERATIONS MANAGER'S REPORT



The 2010 season has now concluded and it is time to reflect on what has been a successful season.

2010 was an exciting time with the introduction of two new clubs, Auburn and Saints afc. Both clubs fielded sides in the Division Four competition and had a successful start with Auburn winning the Premiership and Saints afc being eliminated in the Preliminary Final. Indications are that both clubs will field multiple teams in 2011. After just one season there inclusion has had a positive impact on AFL Sydney.

Overall 54 (49 in 2009 senior teams and 18 (19 in 2009) Under 18's sides competed in 2010 although Balmain Dockers Under 18's side withdrew

after six rounds. These matches involving Balmain Dockers were voided and the competition refixtured.

There were seven individual Premiers and congratulations must go to East Coast Eagles on winning Back-to-Back Premier Division titles, UTS on also taking out successive Division One Premierships, Southern Power in Division Two; Moorebank Sports in Division Three, Auburn as unbeaten Premiers in Division Four, Sydney University in Under 18's Premier Cup in their first season and Penrith who claimed the Under 18's Challenge Cup Premiership after winning all matches throughout the season. All Grand Finals were played at Blacktown Olympic Park and were well attended.

UTS also took out the Club Championship Award for the third year in a row. Southern Power came in second place with Sydney University coming in third. The Club of the Year program was again in place in 2010 to reward those clubs who achieve administration excellence. This year \$23,660 was returned to the club under this program.

Individual reviews were held with each club, in October. The reviews included discussions about their on and off field performances in 2009, financial position, plans for 2010 as well and any AFL Sydney issues they wished to raise. The reviews were well received and will continue moving forward.

Financial Benchmarking was again undertaken and it was pleasing to note that all clubs participated. The main point to come out of the Benchmarking was the pressure that clubs are under to raise funds and the importance of finding alternative income sources. AFL Sydney clubs have proven an ability over the years to be able to operate successfully on limited income.

Another pleasing aspect was that almost all clubs were able to meet their financial obligations to the league in 2010.

Planning for the 2010 season started prior to the conclusion of the 2009 season with a process called "Towards 2010" undertaken. This involved all clubs making suggestions on ways AFL Sydney could be improved in areas such as Competition Structure, Administration, Under 18's, Umpires, Representative Football etc. Once the clubs made their suggestions these were then collated and sent to the clubs for comment. Clubs then responded to this request, the responses were summarised and sent to clubs. This process was not overly supported and will not be continued in 2011.

Items raised from the "Towards 2010" process were discussed at the Planning Meeting with the following changes implemented:

- Amended Wet Weather policy which prevented matches being transferred to alternate day;
- · Changes to Finals Qualification to include a provision for Long Term Injuries;

2010 also saw the introduction of the AFL Sydney Pathway Policy for Under 18 players. The aim of the policy was to get junior players to progress through to senior clubs within their region. It was also designed so that the senior clubs take a greater interest in the development of the junior clubs in their region. Another major reason for the implementation of the Policy was to ensure that the quality Under 18's is maintained. Without the policy the possibility exists that the strong clubs would cannibalise the Under 18's competition.

The Policy received a mixed reaction as senior clubs, junior clubs, players and parents become accustomed to the restrictions placed upon them.

Overall though, following the introduction of the Policy only eight players played outside their Pathway in 2010 as opposed to 63 in 2009.

2010 also saw the second year of Divisionalisation and the first whereby clubs participated after being promoted or relegated from the previous season. The key indicators i.e., average margins, win/loss ratios and percentage ranges have shown an improvement which is positive and as teams continue to get promoted and relegated the competitiveness of the competitions and the health of clubs should also be increased. Another positive sign was the way that the clubs have adapted to having their club split when playing away from home.

Once again in 2010 saw the production of an Operations Handbook. The booklet was in A5 format and included AFL Sydney Information, club contacts, By-Laws and AFL NSW/ACT Regulations, AFL Transfer Policy, AFL Sydney Tribunal Rules and Guidelines (the Guidelines were written to assist clubs in better understanding the Tribunal Rules and requirements), AFL Sydney 2010 Fixtures, Footyweb Guidelines and the Laws of Australian Football 2010.

Footyweb continued to play an important role in the AFL Sydney Competition Management and membership database. The clubs were required to maintain their own membership database and match day requirements. This included inputting new registrations, printing off team sheets prior to each match and, at the conclusion of the each match day, the home club inputting match scores, goalkickers and best players of all matches by 9pm on match day. Most clubs exceeded this expectation and it was not uncommon that by 7pm on matchday all match details were able to be viewed via the website and it is well received by football followers around Australia as well as overseas. Clubs had the opportunity to attend training sessions on Footyweb usage. Thank you to all clubs for their efforts.

Prior to the season starting there was also the Annual Football Operations Meeting whilst Presidents meetings were held in February and July. The Coaches were invited to a meeting with Sydney Swans Coaches Daniel McPherson and Stuart Dew to discuss the position with Sydney Swans Reserves and the top-up players required for the season. This session also included a tour of the Swans facilities. These meetings were all important in ensuring the competition ran as smoothly as possible and I believe they achieved their objectives.

In 2010 AFL Sydney adopted all of the new Laws of Football including the "Deliberate Rushed Behind" as well as the "Free after Disposal" which were not introduced in 2009.

During the season AFL Sydney were required to provide players to assist the Sydney Swans Reserves (Top-ups) every time they played in Sydney. The process was managed by Daniel McPherson (Sydney Swans Reserves Coach) and he was responsible for liaising with the Swans, the AFL Sydney clubs and the players. Throughout the year 39 players from AFL Sydney had the opportunity to play for the Sydney Swans Reserves.

39 Players from AFL Sydney clubs were also called upon to support the Team GWS which participated in the TAC Cup Competition.

Both the Sydney Swans Reserves and Team GWS TAC Cup side presents the players with fantastic opportunities. The clubs need to be congratulated for supporting the process and although at times the provision of players was inconvenient, they still managed to meet their obligations.

Each Premier Division Club and the NSWAF Umpires Association were again provided with a complimentary uncatered corporate box for a Swans home game. In addition to this all clubs received ten (10) complimentary tickets to each Swans home game. Club Presidents were also invited to attend the Swans Presidents Lunch prior to the Swans vs Brisbane Lions match.

Club Umpires again played an important role in AFL Sydney, as whilst the umpiring numbers are increasing there is still insufficient numbers to fulfil the requirements. Club umpire training was conducted by Carl Fletcher with sessions held prior to the season as well as one session during the year. This year we had 164 Registered Club Umpires of which 90 officiated in matches. The general feedback regarding the quality of club umpires was encouraging. This process will continue in years to come.

There were five senior competitions with Premier Division to Division Three all consisting of ten teams whilst fourteen teams competed in the Division Four competition. The Under 18's Premier Division competition commenced with 11 teams however following the withdrawal of Balmain Dockers this was reduced to ten teams. Seven teams competed in the Under 18's Challenge Cup competition.

Whilst the senior competitions were very competitive there is a concern regarding the Under 18's competitions and a review of these competitions will be conducted prior to 2011.

The draw for all competitions were finalised by Christmas 2009 utilising the AFL Software. With the competition restructure from club based to team based this required extra work with the draw to ensure that the senior and reserve grade teams were not split excessively. A Draft draw was sent to clubs who had the opportunity to request the day and times for their home games. In addition to this each club were required to transfer two home games to Blacktown Olympic Park. Other matters that needed to be taken into considerations included the Swans home draw, Drummoyne Oval and Sydney Uni No 1 Oval Rugby Union requirements & Henson Park Rugby League requirements. Overall we were able to keep the club splits to a minimum.

With Easter falling on the first weekend in April all competitions commenced for the 2010 season on the weekend of April 10/11 with the Grand Final replay between East Coast Eagles and UNSW/ES being the highlight. Round 12 was the Round designated as the "Health Awareness Round" which once again raised funds for the Cancer Council "Call to Arms" program, whilst Western Suburbs and Pennant Hills clashed in Round 15 at Blacktown Olympic Park for the annual Blacktown "Mayoral Shield", which Western Suburbs retained.

With Balmain Dockers withdrawing from the Under 18's Premier Cup competition after Round 6 the Premier Cup fixture was redone with every team playing 16 matches. Included in the redraw was a round in which all ten teams played at Blacktown Olympic Park on the same day.

All competitions consisted of 18 home and away matches, with two designated wet weather rounds. Four weeks of finals were required for the Premier Division, Division One and Under 18's Premier Cup competitions with the Grand Final played on September 18 at Blacktown Olympic Park. The Lower Division and Under 18's Challenge Cup had three weeks of finals with their Grand Final played on September 11 also at Blacktown Olympic Park.

The majority of competition matches were played on Saturday, Saturday night and Sunday. In order to celebrate East Coast Eagles ten year association with West Coast Eagles their Round 3 match was played at Blacktown Olympic Park on Friday night, 23 April 2010. Whilst the idea was good the issue with travelling to Blacktown on Friday evening prevented the match from being as well attended as it should have been.

Wet weather plagued the competition during the middle of the season which required in excess of 100 matches to be transferred to alternate venues due to ground closures. With a change in By-Laws at the beginning preventing the matches being transferred to an alternate day the ability to get all matches played was a challenge. Matches were played on each of the two designated wet weather rounds. Despite the wet weather only one Division One and Division Two and two Under 18's Premier Cup matches were unable to be replayed which was a fantastic effort.

The standard of the Premier Division continues to improve as the younger players make their mark on the competition. The average age of the Premier Division this year was 23 years of age. Despite the lack of financial resources, clubs in 2010 were able to bring a number of high quality recruits into the competition. This certainly helps increase the standard as these players mix with the younger players.

All competitions were fiercely contested with the average margin in four of the five senior competitions being reduced significantly from the previous year. This alone is evidence that the Divisionalisation process is working. Forfeits were again an issue with clubs on 23 occasions (19 in Under 18's) being unable to meet their commitments. Greater financial penalties were imposed on those clubs who forfeited matches with 50% of the penalty being offered to the home club affected by the forfeit.

The Premier Division Finals were all played at Blacktown Olympic Park, except for the Second Semi Final which was played at Bruce Purser, due to BOP being unavailable. All finals at both venues were very well attended despite the inclement weather for the matches at Bruce Purser Reserve.

The Lower Division Finals were split between Henson Park and Gipps Rd Oval with the Grand Final being played at Blacktown Olympic Park.

A highlight for the year was the re-opening of Gipps Rd Oval after being redeveloped. The quality of the venue was such that Geelong played an intra-club trial game there in February. AFL NSW/ACT continues to invest in improving AFL Sydney facilities with major works to be undertaken on Drummoyne Oval, Mike Kenny Oval, Weldon Oval and Picken Oval. These works are due to be completed either prior to, or during the 2011 season.

In 2010 a total of 28 venues were used to host AFL Sydney matches. Manly Warringah were again required to use Pittwater No 6 Oval as their home ground whilst Weldon Oval renovations continued. Apart from the normal home grounds, other grounds used included Alan Davidson Oval, Henson Park, Mahoney Park, Blacktown Olympic Park No 1 & No 2 Oval and University Northern Oval.

Eight breach notices were issued during the year for "Possible Breaches of the By-Laws". These included playing ineligible players, playing an Under-age player & playing a match with only one field umpire. On one occasion the decision of the match was reversed, on another the match was voided and the club who didn't provide a club umpire were deemed to have forfeited and on other occasions clubs received a fine.

Representative football again played a significant role within AFL Sydney with three games scheduled, as well as a post season International Rules games against the NSW Gaelic Athletics Association (NSWGAA). The Senior side played Victorian Amateurs in Melbourne, the Development side (23 years and under) played and won the NSW Regional State Championships in Wagga Wagga and the Emerging Players side played Team GWS TAC Cup side in a Pre-season match at Blacktown Olympic Park. In addition to six players represented NSW at the 2010 Landmark Australian Football Carnival in Canberra.

The Phelan/Snow Medal Presentation Dinner was once again the off-field highlight of the year, with over 440 people attending the gala event at Doltone House, Pyrmont.

Insurance for clubs, players and public liability was again taken out through JLT Sport as part of the National AFL Program.

The prescribed penalty system continued in 2010. The system meant that players who were reported were given the option of taking a set penalty rather than appearing before the tribunal. The reporting umpire completed a report template which was then assessed and converted into points and subsequently the number of weeks that the player would be offered under the Prescribed Penalty. There were a total of 91 reports in 2010 of which 76 were offered a Prescribed Penalty. 56 players opted to take the Prescribed Penalty.

2010 continued the practice whereby Umpires, Club Officials and other officials had the opportunity to report any incident which they believe should be brought to the attention of the Administration Committee via the "Incident Referral Form". During the year 11 Referrals (17 in 2009) were received of which all were investigated and action taken as warranted. Of these one was referred to the AFL Sydney Investigator with the remainder being able to be handled by the Administration Committee. This action taken included two cases being sent to the tribunal as well as Clubs being spoken to or sent notices requesting them address a number of matters with their members.

The practice of visiting clubs bring alcohol into opposition grounds again caused some concerns during the year especially given the Liquor Licence Regulations. At the Presidents meeting in July it was agreed that alcohol was not permitted to be taken into any AFL Sydney venue.

2010 saw the introduction of a new CBA Agreement with the NSWAF Umpires Association, and after almost 18 months of negotiations a satisfactory outcome for all parties was reached.

Umpires were again supplied by the NSWAF Umpires Association and we thank them for their support.

Through Sporting Pulse AFL Sydney conducted a Tipping Competition in 2010 with 78 tipsters involved. Each week participants were required to tip the winner for each match as well as the margin on one designated match. At the conclusion of the season Mark Coles was the winner on percentage from Daniel Bylsma and Col Huggins. Interestingly the winners had a tipping success rate of 76%.

Media Exposure was again a challenge however through the hard work of Jordan Laing as well as club personnel, AFL Sydney is well represented in the Regional papers. In the National papers our scores are included each Monday whilst the Daily Telegraph printed the Premier Division teams in Saturday's edition as well the Premier Division Goal Kickers and Best Players and all our Division scores in Monday's paper. When you compare this with other second tier codes we do pretty well.

AFL Sydney Match of the Week was again shown on Foxtel on Main Event Channel 518 each Friday evening as a lead in to the AFL Friday night match. This is important exposure for the league and none more evident than when you go to a hotel in Noosa Heads on a Friday night and there shown on every television screen was the AFL Sydney Match of the Week. A big thank you goes to Craig Abercrombie and his team at Digital Sports, not only for the job they do with the Match of the Week, the Phelan Medal and the finals but also for all the help they provide me during the year. Craig was also able to bring the Mean Fiddler on board as a sponsor for the Player of the Week and this award is much appreciated.

In closing I would like to thank all those people who have assisted me in my role. In particular Simon Laughton, Bob Robinson, Andrew Knott, Kirsty Moon, Jordan Laing, Joseph La Posta, the Club Presidents, Secretaries and Graham Glassford and the Umpiring Group.

See you in 2011.

Garry Burkinshaw Senior Football Operations Officer





FOOTBALL SERVICES MANAGER'S REPORT



The Football Services department continued to support clubs with their governance and administration and capacity to provide a quality club environment. Notable programs and activities conducted during 2010 include:

Quality Club Program

The AFL NSW/ACT Quality Club program entered its first full year in 2010 with moderate uptake from clubs. The program provides a nationally recognised AFL accreditation system which enables clubs to be their administrative processes.

benchmark and improve their administrative processes.

During the course of the season six clubs were accredited at the Bronze level - Auburn, Campbelltown, East Coast Eagles, North Shore, St George and Wollongong. Well done to these clubs for taking the first steps and we encourage these clubs continue to build on their good work and step up to the Silver level this year.

Being the premier league in NSW, we expect that all clubs would be able to accredit themselves at the minimum Bronze level by the end of 2011. I encourage all clubs engage your club development officer or myself to help you complete the requirements.

Club Development Report

The Club Development Report ran for the third year and contained information on grants, club education, tips and hints on how to improve your club administration.

The newsletter will be continuing in 2011.

NAB Introducer Program

The NAB Introducer Program rolled on into 2010 and opportunistic clubs again reaped substantial financial windfalls. Over \$20,231 in commission was distributed to AFL Sydney clubs in the year to date as part of a total of \$60,098 given back to community clubs across NSW and ACT.

With fundraising and sponsorship opportunities becoming harder to obtain, the NAB Introducer Loan program is a great way for clubs to raise sizeable cash for little effort.

AFL Sydney Volunteer of the Year

The AFL Sydney can never thank enough the amazing work our volunteers do to keep our clubs in great shape. For the third year running, we gave all clubs the opportunity to recognise their volunteers via the AFL NSW/ACT Volunteer of the Year Program.

After receiving a number of nominations, this year's winner of the AFL Sydney Volunteer of the Year was Anthony Leach of the UTS Bats – here is a short excerpt from his nomination:

"Leachy" has a massive heart and has a lot to give to the game he loves and the Club that he has made his own. He has given more to this Club in its short history than any other individual and in return he has asked for the least. His success on and off the field is in no small part to his dedication the sport he loves, his professionalism and meticulous eye for detail – Scott Baker, Vice President, UTS Bats

Congratulations to Anthony, to the other nominees and also thank you to those volunteers within all clubs who worked tirelessly to ensure their club was the best it could be in 2010.

AFL Merit Award

As part of the AFL's commitment to recognising volunteers, Ian Parker of Pennant Hills was awarded with an AFL Merit Award.

AFL Merit Awards are awarded to people who have contributed outstanding service to Australian Football. The award criteria states that these volunteers must have contributed significantly to football in a number of roles for a minimum of 10 years, however, recipients are generally recognised for a lifetime of service and dedication to our game.

Ian was one of two AFL Merit Award recipients across NSW and ACT for 2010. Here is the short version of lan's lifetime involvement in football:

Ian has been a stalwart of Sydney football since 1991 after a long and distinguished career in Tasmanian football, including membership of the North Hobart Team of the Century and Life Membership of that club. In Sydney, Ian has been at the forefront of junior football as a member/coach/team manager of Westbrook and membership of Northwest and Northside Association committees. He has been a very active member of the Pennant Hills Demons since 1998 and is a valued Life Member and currently Vice President of the club. Ian is well respected for his deep football knowledge, his high levels of accountability and integrity and his willingness to get involved in the cause of improving Sydney AFL. There is barely a role within football that Ian has not taken on with success, from being a Tasmania FL Director, through to talent identification officer, through to timekeeper, Ian has an imposing list of achievements throughout over 38 years in both junior and senior football networks. Ian is still going strong today.

- Peter Campbell, President, Pennant Hills

Congratulations on a productive and continuing life in football, Ian.

Health Awareness Round – July 3rd / 4th

The weekend of July 3rd and 4th marked the fourth year of AFL Sydney's Health Awareness Weekend; 2010's purpose was once again to promote and create awareness of a disease with the potential to affect all our players, officials and volunteers – cancer.

The affect of cancer was brought closer to home through the story of UNSW/ES U18 Coach, Mick Keys, who lost his father to cancer. Mick became the face of the Health Awareness Campaign for AFL Sydney.

AFL (NSW/ACT) teamed up with the Cancer Council of Australia via their 'Call to Arm's' initiative which saw all players in all divisions take the field wearing yellow armbands to create awareness of men's cancers. Clubs were also asked to donate funds via donations on game day.

The total registered clubs in the program increased 21% from last year, and we thank all clubs we were able to raise a significant amount of money for the Cancer Council.

Club Education Sessions

'Hands Up' Volunteer Coordinator Training

In a pilot program with the NSW Department of Sport and Recreation, a two-session training program was conducted to educate Volunteer Coordinators from clubs on issues of volunteer recruitment, retention and coordination. A special session on volunteer mentoring was also conducted by a representative of the AIS.

The training was provided to address the overt need of clubs to improve their internal volunteer recruitment and management practices. Following the training, participating clubs were also provided with the opportunity to advertise volunteer positions on the Centre for Volunteering jobseeker website.

Further volunteer coordinator training will be provided to clubs in 2011.

Club Development Month

In February, for the third year running, AFL NSW/ACT ran 'Club Development Month' – a series of club management education sessions. The session on 'Raising Club Revenue' was particularly well attended, however other sessions did not receive similar interest.

In season 2011, we will continue with Club Development Month and will endeavour to make these more interactive, relevant and accessible for all clubs in February 2010.

Respect and Responsibility Training Module

As part of an ongoing commitment to player education and welfare, the Respect and Responsibility training program was offered to all clubs in 2010. The broad aim of the program is to provide underage players with information that may assist them to build and maintain social relationships with women that are healthy and respectful. Training sessions for U18 teams were co-facilitated by trained ex-AFL player, Nic Fosdike, and an AFL program manager.

We encourage all clubs who have not yet conducted a session for their U18 players to ensure that they undertake training during the 2011 season.

Leading Teams Pilot Program

In 2010 two clubs – North Shore and Pennant Hills – were provided the opportunity to engage the skills of Leading Teams, a specialist sports consulting group.

The clubs were selected as part of a national AFL pilot program which focussed on a 'whole-ofclub' review and planning exercise for community clubs. As part of program, an external facilitator was engaged to assist the clubs through five strategic planning workshops.

AFL Community Club website

This season saw the launch of the new AFL Community Club website – <u>www.aflcommunityclub.com.au</u>. The website is a 'one stop shop' for resources and information to assist clubs in all aspects of their operations. I recommend the site to all club administrators, coaches and members alike.

I look forward to working with you all in 2011.

Andrew Knott Football Services Manager – Northern NSW







AFL SYDNEY UMPIRING GROUP REPORT



The AFL Sydney Umpiring Group continues to grow within the structure and frameworks of the competition. In the 2009 Annual Report there were six areas indentified that required more work within the umpiring group, they were:-

- Lack of attendance at training by umpires in the lower grades of football to ensure they are proficiently skilled for each of the games.
- Recruiting quality field Umpires in order to officiate in every AFL Sydney game being played.
- The age of the core boundary Umpires. The boundary Umpires is an aging list and more work is required to engage younger people

onto the boundary.

- Improvement in relations between the Umpiring group and the clubs. Clubs to invite umpires to training sessions during the year and the umpiring group to invite clubs to their training especially during the pre-season.
- Training of club umpires to an appropriate level.
- Greater coaching of umpires in lower grades on game day.

I can report that we achieved or made inroads to five of the areas.

Training attendance of community umpires

Training attendance is always difficult challenge to solve. Many of the umpires with other elements in their life make it difficult to attend training on a regular basis. While the group has two training bases there are still people that find it difficult. Coaching sessions for umpires were split in 2010 with the community field umpires coaching session being conducted on Tuesday nights while the Premier Division panel field umpires coaching session was on Thursday nights. This allowed for the community umpires to engage more in the coaching session.

A secure coaching intranet was also established for the field umpires so that all coaching sessions were uploaded onto the website for review and to allow those unable to attend the chance to participate in the coaching sessions.

Goal and boundary umpires also had regular coaching sessions throughout the year and in 2011 will also have the ability to log into the secure coaching intranet to review or catch up on the coaching session missed

Recruiting quality field umpires to officiate in every game played

This season saw an increase in the number of umpires in all disciplines. The field umpire numbers increased from 68 in 2009 to 72 in 2010. The table below represents the number of games that had league appointed umpires.

Grade	No. of Games	Full Panels F, B, G	League Field Ump appointed	No Club Field Umpires required
Premier Division	90	90	90	N/A
Division One	89	77	89	N/A
Division Two	88	9	88	N/A
U18 Premier Cup	79	47	79	N/A
Division Three	89	1	70	4
Division Four	124	2	45	3
U18 Challenge Cup	48	0	37	10
TOTALS	607	226	498	17

The above figures do not include finals.

A total of 515 games out 607 had at least one field umpire appointed, this equates to 84.8% of all games having a league appointed umpire.

A full panel of field, boundary and goal umpires were provided 37.2% of all games played.

The age of the core boundary umpires

The average age of the boundary umpires fell in 2010 to 27.7 years along with recording an increase in numbers from 18 in 2009 to 27 in 2010. The Premier Division boundary umpires average age was 28.3 years. Through the juniors umpiring in AFL Sydney football there has been a number of younger recruits that have decided to become a boundary umpire over field umpiring.

Improvement in relationships between clubs and umpires

This is always a work in progress however many of the clubs issued invites to umpires to attend the after match drinks and where possible umpires would attend. There were also a number of clubs that invited umpires to a training session to assist.

Training of club umpires to an appropriate level

Four training were conducted for new club umpires or club umpires that had not umpired consistently over the last two years. As from the end of the 2012 season all umpires will need to be accredited under the National Umpire Accreditation Scheme and therefore even club umpires will be required to obtain their Level 1 Accreditation. The accreditation process is based on performing key competencies.

Greater coaching of umpires in the lower grades

A Community Umpires Coach, Glen Callaghan was appointed for the first time to work with umpires in the Division Two and Three grades. While it is still very difficult for one person to view all the games every week we were able to provide critical performance feedback each week for the community umpires along with tailoring a coaching program suitable for their needs

A comparison to umpire numbers between the 2009 and 2010 season

	2009	2010
Field	68	72
Boundary	18	27
Goal	22	25

Training was again conducted at Blacktown Olympic Park on Tuesday evenings and North Sydney Oval on Tuesday and Thursday nights. The average number of attendees at training each night was 47.4 compared to 44.6 umpires per training session.

With the work of Carl Fletcher, Umpire Development Officer, the junior umpiring groups were engaged to assist with boundary and goal umpiring of Under 18, Division One and Two games. In all 75 junior umpires (475 appointments) were involved in either boundary or goal umpiring on their 'off' day to the junior competition.

For the Foxtel game each week umpires used a MatchCom system which allowed umpires to talk to each on the ground. MatchCom vastly improves the team work and communication between umpires along with the ability for the game day coach to be able to listen in during the game. The MatchCom was also part of the Digital Sports coverage giving Sydney football an insight into the umpire's decisions during the coverage. MatchCom also provides an invaluable tool for the reviewing of games and the coaching of umpires.

Over the course of 2010 a number of umpires were selected for higher appointments as part of the development pathway. Those umpires were:-

NAB U18 National Championships

Field: Nathan Elsworthy (Live-in), Paul Barron, Danny Deigan, Justin Fox, Tristan Stevens Boundary: Robert Taylor (Live-in), Pat Cran

Goal: Adam Gardner, Roy Goh, Angus McKenzie-Wills

NAB U16 National Championships Goal: Angus McKenzie-Wills

AFL Sydney vs VAFA Field: Matthew Gestier Boundary: Robert Taylor Goal: Frank Dicosmo

<u>NSW/ACT Regional Championships</u> Field: Matthew Baigent, Will MacArthur

Australian Country Championships Field: Will MacArthur

Australian Schools Championships Field: Sam Skinner

TAC Cup Panel

Field: Nathan Elsworthy, Pierce Field, Carl Fletcher, Tristan Stevens Boundary: Patrick Cran

The Sydney Umpiring Group was also well represented on the AFL Umpiring List with two boundary Umpires –Luke McSpeerin and Michael Saunders and Sergio Villagra – goal Umpire.

At the end of the season Matthew Gestier was invited to trial for the AFL Field Umpires Panel. Matthew is one of 12 umpires vying for three contracted spots and six 'rookie' spots.

Finally I would like to personally thank the coaching staff for their hard work and dedication:-

Field Umpires' Coach Assistant Field Umpires' Coach Community Field Umpires' Coach Boundary Umpires' Coach Goal Umpires' Coach Western Sydney Umpires' Coach Game Day Coaches

Sports Scientist Strength and Conditioning Coaches Simon Harrison David Beauchamp Glen Callaghan Stewart Eckerman Ken Ray Christine Burrows George Acland Nick Angelos Richard Cox Graeme Hill Lukas Cannan Patrick Laba Jack Townsend

Graham Glassford AFL Sydney Umpires Coach



CLUB PATHWAY POLICY

2010 saw AFL Sydney introduce a Club Pathway Policy (CPP), which created a designated Pathway from Junior football through to Senior Football.

Currently once a player finishes playing Junior Football (Under 16's) they are then required to find a senior club to continue playing football. Under the CPP all players, and clubs will know which senior clubs are in their Pathway and with better interaction between the Senior and Junior Clubs the transition for the player from Junior to Senior Football should be a smooth one.

Whilst the CPP may prevent some players from playing for the Under 18's Club of their choice Senior Football Operations Manager, Gary Burkinshaw believes that some level of control or management of development of growth in our club market which is demographically distorted is required, at least in the short to medium term.

"It is important for the development of AFL across the region as a whole that junior players are encouraged to continue playing senior football at their local senior clubs" Burkinshaw said.

"The CPP will also enhance the quality of the Youth competitions across the board as a result of closer and more effective links between clubs in the 10 pathway areas" he added.

In 2010 (after the introduction of the CPP), eight players played out outside their designated pathway as opposed to 63 in 2009 (prior to introduction of CPP).

How would the Pathway Policy work?

The structure would be:

- Each junior player registered in AFL GSJ, excluding Central Coast & Newcastle, is identified as part of a club pathway.
- The pathway is based around premier division club plus and may have one or more lower division clubs and a number of junior clubs aligned to it.

The management of players coming through the youth level pathway would necessitate senior clubs identifying and having a better knowledge of the youth in their area. The cornerstone of the pathway process will require senior clubs, on an annual basis, to assess their under 18 potential market. The process would work as follows:

- A player is bound to the senior club within their region for the period they are eligible for under 18s.
- Each AFL Sydney club, expecting to have under 18 team(s) will, at the designated time (Dec 31), nominate one list of 30 players (the named list). This list would include players from both their existing list and known under 16 players coming out (i.e., 17 years old after Dec 31) of the junior football system from junior clubs designated to their pathway.
- Under 15 and 16 year olds are not to be included on the named list, rather they are to play in their pathway
- Any existing under 18 player who has played 5 or more games in the previous season is automatically included on a senior clubs named list.
- If the senior club has more than one under 18 team only players who have played 5 or more games in the Premier Cup team the season before will automatically be included on the named list.
- These lists essentially become the clubs in the pathway required lists. With multiple senior teams in a pathway some players may appear on more than one list.
- Players coming out of the junior system must have played at least 5 games in the previous season with that junior club in the pathway.

- After these named lists are signed off by all senior clubs and AFL Sydney any existing under 18 players not named become openly available to register or seek a clearance to any club. In effect the un-nominated player has the choice to play with any club.
- On this basis a senior club may then build a base beyond the original 30.
- The principle is that under 18 players will not be able to move outside their designated pathway unless agreed to by the senior club(s) having name listed that player. That said their may be some circumstances where that principle should be reviewed.
- An appeal process to the AFL Administration Committee for players looking for an exception to sign with a club outside of their pathway will be in provided. Any decision of that committee is final. Some of the possible reasons an appeal may be successful include moving residential location or school significantly impacting the players ability to train or play for the club(s) in the players original pathway.
- The table on the following page outlines the principle of pathways scenario applied to the 2009 season

Premier Division Clubs	Lower Division Clubs	AFL GSJ Clubs
		Dapto, Albion Park, Nthn Dist, Kiama, Pt Kembla, S'harbour, W'gong,
Wollongong		Sthn Highlands, Western Kangaroos
St George	Southern Power	Bankstown, Bangor, Miranda, Heathcote, Cronulla, Ramsgate, Penshurst
Western Suburbs		Wests, Concord, Bankstown
Balmain		Drummoyne, Glebe, Nth Ryde
UNSW-ES	UTS	Maroubra, Easts
Sydney University		Moore Park, Newtown plus the following Private Schools (Newington College, St Aloysius College, Sydney Boys High School, Sydney Grammar School, The Scots College, Waverley College, Cranebrook School, Trinity Grammar)
Nth Shore	Manly	St Ives, Forest, Willoughby, Manly, Mosman, Pittwater
East Coast Eagles	Nor West, Holroyd Parra,	B'lk. Hills, K'ville, H'kesbury, W'ston Hills, Q'kers Hill, Parra, Blacktown, St Clair
Pennant Hills	Macquarie Uni	Pennant Hills, W'brook, Hornsby, North Ryde
Campbelltown	Camden, Penrith, Moorebank	W'dilly, Sth C'town, Ingleburn. L'pool, H'worthy, C'town, Emu Plains, Camden, Bankstown, St Clair, Penrith, Blue Mtns

Pathways / Linkages AFL GSJ Clubs to AFL Sydney U18's @ 2010

REPRESENTATIVE FOOTBALL

In 2010, the AFL Sydney Representative program was again very busy and included the biannual match against Victorian Amateurs for the senior side and a pre-season match against the Team GWS for an AFL Sydney Emerging Players side. The Development squad played in the NSW Regional State Championships, and the annual International Rules clash against the NSF Gaelic Athletics Association.

Six AFL Sydney players also had the honour of representing their state after gaining selection in the NSF side that played in the 2010 Landmark Australian Country Football Carnival.

Seniors

AFL Sydney travelled to Melbourne to take on the Victorian Amateur Football Association (VAFA) in their bi-annual clash. The match was played at Elsternwick Park on 14 June 2010.

With Rohan Graham taking up a position with North Shore, Leigh Forsyth was appointed as the new coach. Leigh was assisted by Terry Mudge and Richard Gerke. Graeme Merkel took on the role of Team Manager as well as Chairman of Selectors, whilst Garry Burkinshaw was also a selector.

Merkel did an excellent job as Team Manager and was a major reason was the Rep Program ran smoothly and his professionalism and thoroughness was appreciated by the players and the officials.

A selector was in attendance at almost every Premier Division Senior game in the lead up to the Representative match. At the completion of Round 3 a training squad of 44 players was selected. Another five players were added to the squad during the program. From the original squad eight players withdrew through injury with another ten players making themselves unavailable. Declan Donohue was named Captain of the Representative side with Earl Shaw and Damien Bowles (*pictured*) his deputies.

The squad trained six times in total (one was washed out), three at Henson Park, two at Blacktown Olympic Park and recovery session at Picken Oval. Each training session was attended by trainers Bruce Hunter and Russell Penton as well as Physiotherapist David Pattison who ensured that all injuries and ailments were well managed. The input and professionalism of these three people was much appreciated by the players.

The squad was reduced to 25 in the week prior to the match and on the Tuesday night prior to the game the squad gathered at Picken Oval for a massage and game plan meeting. The squad also had a team dinner at the Wests Rules Club where the players and officials were presented with their playing gear, representative shirt, jacket and bag.

All players and officials were required to wear their team shirt, black dress pants and black shoes travelling to Melbourne, to the game as well as to the after match function. This requirement was completed without exception and presented a positive image for AFL Sydney.

The side travelled with Virgin Blue departing Sydney lunchtime Saturday. The team stayed at "Crest on Barclay", St Kilda and had a light training run at an oval near the motel on Saturday afternoon. A team dinner was held at the motel on Saturday night. After the official match function on Sunday night the players had some free time which enabled them to sample to local scenery. The players returned to Sydney on Monday morning.

The side prepared well for the match, although the result of the match did not go according to plan. (see match report below). Fortunately there were no major injuries from the game and all players were available for their clubs the following week.

Following the game the players, officials and supporters progressed to the function room for the after match function, which included finger food and refreshments.

Presentations took place at the function and included the presentation of the trophy to the VAFA as well as Best Player awards to Earl Shaw (as selected by the AFL Sydney Coaching Staff) and Chris Jordan (selected by the VAFA Coaching Staff).

In the weeks following the match the players were provided with a questionnaire in relation to all aspects of the Representative Program. The feedback received was very informative and will be beneficial for future programs.

All players and officials were presented with a Representative Pack which included a Team photo, DVD of the match and a copy of the Football Record as mementos of the experience.

Match Report

AFL Sydney was no match for Victorian Amateurs (VAFA) going down by 80 points at Elsternwick Oval, 20.11.131 to 7.9.51.

AFL Sydney battled hard however were unable to contain the home sides run in the second half.

A good crowd was in attendance, and included many AFL Sydney followers, with the match being played in overcast conditions. The rain held off although the ground was in a heavy condition.

AFL Sydney made a perfect start to the match when Alex Lee took a good mark and then converted the goal. VAFA responded courtesy of a dubious free kick in front of goal and followed this up with another major before Damien Bowles kicked a long goal from 50 metres out on the run. A late goal from the home side saw them go into the first break leading by 10 points.

The second quarter saw the home side lift there game and with costly turnovers by Sydney putting the defence under plenty of pressure. To their credit though the defence led by captain Declan Donohue and Chris Jordan was standing tall. Two strong marks up forward saw the Amateurs kick three goals for the quarter however two late goals by Matt Edwins and Alex Lee saw the home side get within 17 points at the half time break. This could have been even closer except for two missed shots on goal from 20 metres out late in the quarter.

At the long break the AFL Sydney coaching staff emphasised the need to for the team to make better use of the possession.

The start of the third quarter saw the VAFA side take control of the match, with three goals in the first five minutes had the visitors on the back foot. With the Sydney side continuing to turn over the ball under the pressure of the home side the VAFA were able to run the ball at will and with a dangerous forward line they were able to kick seven goals for the term to set up a match winning lead of 51 points at the final break. The highlight of the third term for Sydney was goals to Daniel Spiteri and Sam Crichton.

The final term continued in the same vein with the VAFA continuing to display their skills and AFL Sydney battling hard to contain them. Ben Absolum was able to kick a goal after clever work from Edwins, however in the end the VAFA were too strong winning by 80 points.

Despite the shoreline the AFL Sydney side were far from disgraced and the young players would have benefited enormously from the experience and will be keen for revenge in two years time when the VAFA travel to Sydney.

At the aftermath function Earl Shaw was presented with the best player award as judged by the AFL Sydney Coaching staff whilst Chris Jordan received the award presented by the VAFA.

Victorian Amateurs	4.1	7.4	14.10	20.11.131
AFL Sydney	2.3	4.5	6.7	7.9.51

Goals: Alex Lee 2, Daniel Spiteri, Ben Absolute, Sam Crichton, Matt Edwins, Damien Bowles

Best: Earl Shaw, Dampen Bowles, Chris Jordan, Daniel Spiteri, Ryan Silvester, Shane Ryan

Umpires: Matt Gestier (Field), Rob Taylor (Boundary), Frank Dicosmo (Goal)

NAME	CLUB	NAME	CLUB
Ryan Bottin-Noonan	Campbelltown	Declan Donohue	St George
Matt Edwins	Campbelltown	Sam Crichton	Sydney University
Chris Jordan	Campbelltown	Mark Egan	Sydney University
Rowan Bilkey	East Coast Eagles	Alex Lee	Sydney University
Damien Bowles	East Coast Eagles	Jeremy Kiel	UNSW/ES
Shane Ryan	East Coast Eagles	Leigh Lavery	UNSW/ES
Daniel Spiteri	East Coast Eagles	Earl Shaw	UNSW/ES
Ryan Silvester	East Coast Eagles	Ben Absolum	Western Suburbs
Jamie Vlatko	East Coast Eagles	David Linsen	Western Suburbs
Chris Murphy	North Shore	Rohan Lilly	Western Suburbs
Teddy Strudwick	North Shore	Matt Withers	Western Suburbs
Kieran Wright	Pennant Hills		

AFL Sydney Representative Team:



Back Row: Daniel Spiteri, Ben Absolum, David Linsen, Chris Jordan, Ryan Silvester, Kieran Wright, Matt Edwins, Rowan Bilkey, Alex Lee, Mark Egan

Middle Row: Russell Penton (Trainer), Teddy Strudwick, Damien Bowles, Jeremy Kiel, Jamie Vlatko, Rohan Lilly, Earl Shaw, Ryan Bottin-Noonan, Chris Murphy, Matt Withers, Leigh Lavery, David Pattison (Physio), Don Leishman (Stats) Front Row: Sam Crichton, Bruce Hunter (Trainer), Brett Pettersen (Boardman), Terry Mudge (Assistant Coach), Declan Donohue (Captain), Leigh Forsyth (Coach), Richard Gerke (Assistant Coach), Graeme Merkel (Team Manager), Shane Ryan

Development Squad (23 years & Under)

AFL Sydney decided to send their Development Squad to Wagga Wagga to contest the NSW Regional State Championships on 13-14 June 2010.

Brad Pullin was appointed coach, assisted by Mick Keys with Adrian Raftery the Team Manager. The senior Coaching Panel Leigh Forsyth, Terry Mudge, Richard Gerke, Graeme Merkel and Garry Burkinshaw also involved in the selection process.

Raftery did an excellent job as Team Manager and was a major reason for the Development Teams success. His professionalism and attention to detail ensured the trip ran smoothly, and his efforts were appreciated by the players and the officials, even the 6am team walk on Sunday morning.

A selector was in attendance at almost every Premier Division Senior game in the lead up to the Championships. At the completion of Round 7 a training squad of 37 players was selected. This squad included 16 players who dad already been training with the senior squad. Another ten players were added to the squad during the program including one on the morning the side departed. From the original squad ten players were selected in the Senior team to play in Melbourne, 3 withdrew through injury whilst another twelve players made themselves unavailable.

The squad were scheduled to train four times in total however one session was washed out. They trained twice with the senior squad, once at Henson Park and once at Blacktown Olympic Park. The final training session was also held at Henson Park. The training sessions were well attended on all occasions. Each training session was attended as Physiotherapist from Balmain Sports Physio to ensure that all injuries and ailments were well managed.

On the Tuesday night prior to the game the squad had a team dinner at the Wests Rules Club where the players and officials were presented with their playing gear, representative shirt, jacket and bag. At the dinner Lachlan Pryor was named captain of the side with Ben Rogers named as vice-captain.

All players and officials were required to wear their team shirt, black dress pants and black shoes to the games each day as well as when they went out to dinner and also the Championship function. This requirement was completed without exception and presented a positive image for AFL Sydney.

In addition to the players and officials Will MacArthur and Mat Baigent of the AFL Sydney Umpires Association also made the trip as the field umpires representing AFL Sydney.

The trip to Wagga Wagga on Friday was by bus, engaged from Port Stephens Coaches. The coaching staff kept the players busy on the trip which engendered a firm sense of comradeship amongst the group.

Accommodation was at the Centralpoint Motel & Apartments in the centre of Wagga Wagga and upon arrival the squad went to Bolton Park for a light training run.

A team dinner was held on the Friday Night at the La Porchetta Restaurant.

At the Championships, the players were attended to by Physio Ryan Broad, as well as trainers Lee Clout and Megan Sales. These three were all from Wagga Wagga and they ensured that all injuries and ailments were well managed.

Match day on Saturday involved playing 3 pool games against Riverina Football League, Farrer Football League and Black Diamond AFL, each consisting of 2 x 17 minute halves. After losing their first game to the Farrer Football League the side won their next two games to progress through to the final on Sunday. (See match report).

A down side was the injuries suffered by Shanan Kershaw (Broken arm - Game 1) and Jesse Martin (Concussion- Game 2) who were both required attend to hospital. Both players were accompanied to hospital by Megan Sales whilst Garry Burkinshaw remained with them until they were released. Shanan was released that afternoon whilst Jesse was not released until 9pm that night. Families off both players were informed of the players injuries and kept informed with their progress.

Both players were unable to play on Sunday and in fact Shanan unfortunately missed the remainder of the season.

The Championship Function was held at the Rules Club on Saturday night which the players and officials attended. Trophies were presented to the best players for each team with Ben Woods collecting the best player award for AFL Sydney.

On Sunday, the team played the Black Diamond AFL in the final, which consisted of 4 x 15 minute quarters, and played possibly their best game of the carnival winning easily. (See match Report)

Following the final the players received medallions whilst the team was presented with the Regional Championship trophy. Pryor was also named as player of the Championships.

After the match on Sunday the players returned to Sydney.

Overall it was a fantastic performance to win the Championships against strong senior leagues on a limited preparation and full credit must go to Brad, Mick and Adrian who worked well



as a team and ensured the players were able to play to their potential over the championships.

Match Report

Saturday

AFL Sydney Development Representative side progressed through to the final of NSW Regional State Championships being held in Wagga Wagga.

After a sluggish start which saw the side lose to Farrer Football League by two points, after trailing by 17 points at half time, the youthful AFL Sydney side defeated the highly fancied Riverina Football League by one point, courtesy of a late Kieran Emery goal. In the final game the AFL Sydney side were too strong for the Black Diamond AFL winning by 26 points.

The side had to overcome the loss of Shanan Kershaw (broken arm) and Jesse Martin (concussion), both of whom were unable to play on Sunday as well.

Farrer FL	3.2	4.2 (26)
AFL Sydney	0.3	3.6 (24)

Goals: Ben Rogers, Ben Woods, Kieran Emery **Best:** Jackson Potter, Ben Woods, Michael Holmes, Tom Elkington, Ben Rogers and Shanan Kershaw

AFL Sydney3.35.4 (34)Riverina AFL2.15.3 (33)

Goals: Kieran Emery 2, Jackson Potter, Ben Rogers, Lachlan Pryor **Best:** Dale Chivas, Lachlan Pryor, Matt Keys, Jackson Potter, Ben Woods and Ben Rogers

AFL Sydney	4.3	7.5 (47)
BDAFL	1.2	3.3 (21)

Goals: Ben Rogers 2, Kieran Emery 2, Jackson Potter 2, Bryce Addison 1 **Best:** Ben Woods, Ben Rogers, Damian Dell A'quila, Kieran Emery, Michael Holmes and Jackson Potter

Sunday

AFL Sydney Under-23's have taken out this year's AFL (NSW/ACT) 2010 Cougar Sportswear Regional Championships in Wagga Wagga.

Eight AFL leagues travelled to the heart of the Riverina for the event as large crowds gathered to watch the best footballers from around the state battle it out for their respective leagues.

The equation was simple for AFL Sydney to make the grand final. A loss in their first match ensured they would need to win their next two games if they were to have any chance of progressing. They came up against last Championships' winners, Riverina FL, in their second match and a gutsy one point win meant they would need to beat the undefeated Black Diamond in their final game of day one. The side did exactly that and earned themselves a rematch against Black Diamond in the Grand Final.

AFL Sydney U23's produced a hard running brand of football that couldn't be matched by Black Diamond AFL, the surprise packet of the tournament that knocked out the Riverina fancied leagues on their way to the biggest game of the weekend.

AFL Sydney U23's were simply too good, winning at every change and as the match wore on the side looked to be getting better. AFL Sydney often switched the ball from one end of the ground to the other without their opponents getting their hand on the football. Gutsy running, hard tackling and fluent football was the catalyst to AFL Sydney's 50 point victory over Black Diamond.

The team will now carry the title of the state's best league for the next two years. Lachlan Pryor capped off a superb tournament claiming the Player of the Championships award.

AFL Sydney2.33.57.810.8 (68)BDAFL0.10.41.42.6. (18)

Goals: Kieran Emery 3, Ben Rogers 2, Trent Baker 2, Jackson Potter 2. Tim Barton

Best: Lachlan Pryor, Jackson Potter, Michael Holmes, Brendan Fitzgerald, Lynn Roehrig, Ben Woods

Coaches Report

The NSW/ACT Regional Carnival held in Wagga Wagga on the June long weekend was an outstanding success for the NSW U 23 development Squad which culminated in them winning the Division 1 title.

After a narrow defeat in the first game to the Farrer FL by 2 points the team remained un defeated and eventually won the grand final on the Sunday against the Black Diamond FL. Best players over the two days were: L Pryor, B Rogers, B Woods, J Potter, D Chivas.

I would like to thank all the Assistant coaches and support staff for there on going help over the weekend.

A special thanks to team manager Adrian Raftery for his organisational skills and to the individual clubs for releasing their players.

The end result was a great indication of the standard of talent that is playing in the AFL Sydney football competition and I was honoured to be part of this team as their coach.

Brad Pullin

AFL Sydney Development Squad:

NAME	CLUB	NAME	CLUB
Dale Chivas	Campbelltown	Michael Holmes	St George
Shanan Kershaw	Campbelltown	Tim Barton	Sydney University
Matt Keys	Campbelltown	Jack Caspersonn	Sydney University
Trent Baker	East Coast Eagles	Tom Elkington	Sydney University
Ben Rogers	East Coast Eagles	Jesse Martin	Sydney University
Kieran Emery	North Shore	Mitchell Thompson	Sydney University
Brendan Fitzgerald	North Shore	Chris Ogle	UNSW/ES
Lachlan Pryor	North Shore	Ben Woods	UNSW/ES
Damian Dell'Aquila	Pennant Hills	Marcus Linsen	Western Suburbs
Jarred Mobbs	Pennant Hills	Lynn Roehrig	Western Suburbs
Jackson Potter	Pennant Hills	Jeremy Daniher	Wollongong
Bryce Addison	St George	Mitch Hogan	Wollongong



Back Row (left to right); Megan Sales (trainer), Lee Clout (trainer), Mark Davis (Runner), Mick Keys (Assistant Coach), Damian Dell'Aquila, Matt Keys, Jack Caspersonn, Mitch Thompson, Lynn Roehrig, Tom Elkington, Kieran Emery, Michael Holmes, Dale Chivas, Adrian Raftery (Team Manager), Brad Pullin (Coach), Ryan Broad (Physic) Front Row (left to right: Jarred Mobbs, Ben Rogers, Shanan Kershaw, Ben Woods, Chris Ogle, Jeremy Daniher, Brendan Fitzgerald, Marcus Linsen, Jackson Potter, Trent Baker, Jesse Martin, Mitchell Hogan, Bryce Addison, Tim Barton, Lachlan Pryor

Emerging Players (19 Years and under)

An invitation was issued by Team GWS for an AFL Sydney side to play a pre-season match against their TAC Cup side at Blacktown Olympic Park on 20 March 2010.

Leigh Brain as appointed coach, assisted by Leigh Forsyth. Garry Burkinshaw was also a selector.

The side consisted of players under the age of 19 years with twenty five players taking to the field.

The squad trained twice at Henson Park which, on both occasions, was well attended. Each training session and the match was attended by trainer Bruce Hunter as well as Physiotherapist, David Pattison to ensure that all injuries and ailments were well managed.

The players received a pair of shorts and socks for playing in the match. Team GWS won a closely fought match (see match report)

After the match the players and officials were provided with sports drinks and subway sandwiches.

Match Report

Team GWS have recorded their first win with an 11 point victory over the AFL Sydney Emerging Players side at Blacktown today, 6.12.48 to 5.7.37.

In hot conditions both sides struggled with their skills which was to be expected given the conditions and also the fact that it was the first game of the season for most of the players. The enthusiasm and commitment of the players could not be faulted however and the match was a tight contest throughout.

The match was played over 5 x 15 minute periods and Team GWS got the jump early and kicked the first three goals of the game to lead by 20 points at the first change. AFL Sydney then slowly got their game into gear and kept the GWS side goalless for the next two periods to trail by one point after three periods.

Both sides suffered from poor conversion on front of goals and with one period remaining GWS led by three points. AFL Sydney kicked the first goal in the final term to hit the front however two late GWS goals saw them take the match by 11 points.

Team GWS	3.3	3.3	3.7	4.10	6.12.48
AFL Sydney	0.1	1.6	3.6	4.7	5.7.37

Goals

Teams GWS: Gourlay, Dwyer, Webster, Perry, Stubbs, White AFL Sydney: Spiteri 3, Linsen, Steer **Best:** Team GWS: Newell, Webster, Stevens, Bruce AFL Sydney: Gulden, Spiteri, Emery, Costello, Strudwick, Kruger, Brazill

AFL Sydney Emerging Players Squad

NAME	CLUB	NAME	CLUB
Joseph Britton	Balmain Dockers	Jason Harry	North Shore
Ryan Bottin-Noonan	Campbelltown	Teddy Strudwick	North Shore
Jake Brazill	Campbelltown	Jarred Mobbs	Pennant Hills
Alex Sneddon	Campbelltown	Jason Andriske	St George
Ben Yakimov	Campbelltown	James Bloor	St George
Ben Bourke	East Coast Eagles	Lachlan Perris	St George
Dean Costello	East Coast Eagles	Nick Roberts	Sydney University
Eugene Kruger	East Coast Eagles	Kale Temple	Sydney University
Daniel Spiteri	East Coast Eagles	Adam Gulden	UNSW/ES
Justin Steer	East Coast Eagles	Marcus Linsen	Western Suburbs
James Brackin	Macquarie University	Brenton Mumme	Western Suburbs
Max Carter	North Shore	Luke Rutter	Wollongong
Kieran Emery	North Shore		



International Rules

The annual International Rules match with the NSW Gaelic Athletic Association (NSWGAA) was held at Mahoney Park on 10 October.

Leigh Forsyth was appointed Coach assisted by Rohan Graham whilst Adrian Raftery provided his International Rules knowledge at both training sessions. Graeme Merkel was the Team Manager.

Invitations were issued to the Representative Players, Team of the Year members and other players considered suited to the International Rules format. Unfortunately a number of players were unavailable due to clubs having their end of season trips that weekend. In the end twenty one (21) players represented AFL Sydney in the match.Ron Wason was named as Captain.

In addition to the above, four NSWAF Umpires Association umpires also made themselves available for the game i.e. Central: Paul Barron, Boundary : Gordon MacArthur and Goal: John Curran and Frank Dicosmo.

The player had two low key training sessions with the main emphasis being on getting used to handling the round ball as well as the rules.

The match, which was well attended, was a quality affair despite the windy conditions with NSWGAA winning the match (see match report).

Players from both sides adjourned to Durty Nellie's pub in Paddington for the after match function.

Match Report

The NSW Gaelic Athletic Association (GAA) side has won The Mick Raftery Cup for the first time with an emphatic 25 point victory over AFL Sydney in the International Rules match played at Mahoney Park today. Final score 4.7.8 (53) to 0.7.7 (28).

Blustery conditions greeted the two sides in the third annual clash between the two local codes and how the teams mastered the strong wind would be crucial to the final outcome. Running with the wind, the Irish fully utilised the conditions and made the perfect st 24 point lead in the first quarter. Any fear that the NSWGAA had on a AFL Sydney three-peat had been quickly extinguished with two early goals by Mickey Kennedy and Padraig Berry, much to the delight of the strong Irish contingent in the crowd.

Three overs by Declan Donahue early in the second quarter inspired the AFL Sydney to bounce back strongly but poor disposal of the round football would ultimately prove costly as the Irish defence stayed firm to secure a 14 point lead at the main break.

In the third quarter, the NSWGAA continued to pile on scoreboard pressure with deft handling of the round football in the conditions and extended their lead to 24 points with a goal to Roch Hanmore who plays Australian Rules with Premier Division side, UTS.

These International Rules clashes are renowned for the strong finishing by the Australians and with the wind behind their backs for the last quarter, it was expected that AFL Sydney would mount a strong challenge to retain their crown and set the match up for a thrilling climax. But any hope of the AFL Sydney winning the Mick Raftery Cup for a third time was evaporated by goal in the opening minute of the last quarter by the GAA's (and UTS) ruckman Alex Whooley.

After the match NSWGAA's captain Mark Murphy was presented with the Mick Raftery Cup from Mai Raftery whilst NSWGAA's Padraig Berry, who has played county football in Ireland with Longford, was presented with the Kerry Murphy medal for a best on ground performance.

In the earlier match of the day, the NSWGAA women easily accounted for the SWAFL 8.19.16 (119) to 0.1.5 (8).

NSWGAA 2.3.5 2.4.5 3.7.5 4.7.8 (53) AFL Sydney 0.0.2 0.4.3 0.5.5 0.7.7 (28) AFL Sydney Goals: Nil Overs: Declan Donahue 3, Lynn Roehrig, Matt Edwins, Ryan Bottin-Noonan, Earl Shaw Behinds: Declan Donahue 2, Lynn Roehrig, Matt Edwins, Ryan Bottin-Noonan, Alex Sneddon, 1 rushed Best: Declan Donahue Lynn Roehrig, Max Carter, Matt Edwins, Ryan Bottin-Noonan, Alex Sneddon, 1

Best: Declan Donahue, Lynn Roehrig, Max Carter, Matt Edwins, Ryan Bottin-Noonan, Jack Dimery

Kerry Murphy Medallist: Padraig Berry (NSWGAA)

AFL Sydney International Rules Team:

NAME	CLUB	NAME	CLUB	
Joseph Britton	Balmain Dockers	Max Carter	North Shore	
Ryan Bottin-Noonan	Campbelltown	Lachlan Clancy	North Shore	
Matt Edwins	Campbelltown	Jason Harry	North Shore	
Alex Sneddon	Campbelltown	Teddy Strudwick	North Shore	
Ben Yakimov	Campbelltown	Ron Wason	North Shore	
Damien Bowles	East Coast Eagles	Declan Donohue	St George	
Dean Costello	East Coast Eagles	Jack Caspersonn	Sydney University	
Jack Dimery	East Coast Eagles	Earl Shaw	UNSW/ES	
James Brackin	Macquarie University	Lynn Roehrig	Western Suburbs	
Pat Brackin	North Shore	Mitchell Hogan	Wollongong	
Sam Carruthers	North Shore			



Back Row: Rohan Graham, (Assistant Coach), Leigh Forsyth (Coach), Teddy Strudwick, Ron Wason, Max Carter,, Pat Brackin Mitch Hogan, Alex Sneddon, Earl Shaw, Lachlan Clancy, Ryan Bottin-Noonan, Damein Bowles, James Brackin, Matt Edwins, Ben Yakimov, Russell Penton (Trainer), Gavin Dimery (Trainer) **Front Row**: Lyn n Roehrig, Jack Dimery, Sam Carruthers, Joe Britton, Jason Harry, Jack Caspersonn, Declan Donohue, Dean Costello

New South Wales



Six AFL Sydney players (maximum allowed under Carnival Rules) were selected to represent New South Wales at the 2010 Landmark Australian Football Carnival which were held in Canberra from 25-28 July 2010.

Damien Bowles, Jamie Vlatko, Daniel Spiteri (East Coast Eagles), Declan Donohue (St George), Kieran Wright (Pennant Hills) *(pictured)*, Kieran Emery (North Shore) and Earl Shaw (UNSW/ES) played in the Carnival whith Shaw named as Vice-Captain.

Lachlan Pryor (North Shore), Jeremy Kiel, Ben Woods (UNSW/ES), Ben Rogers (East Coast Eagles), Jeremy Stiller and Josh Houlihan (North Shore) were also named in the ot make the final squad

initial training squad however did not make the final squad.

New South Wales came fifth at the Carnival with 2 wins, 1 draw and five losses.

All AFL Sydney players performed well at the Carnival.

PHELAN MEDAL NIGHT



In excess of 440 people attended AFL Sydney's Night of Nights at Doltone House, Pyrmont on Monday, 15 September. Hosted by Mark Beretta, the night recognised the achievements of individuals, volunteers and clubs who excelled during the 2010 season.

All past Phelan Medal winners were invited along with Life Members, members of the NSW AFL History Committee,

Representatives of Team GWS and Sydney Swans and sponsors. Each Premier Division Club was represented by at least two tables and the other Clubs by one. Also in attendance were Liberal Senator for NSW, Senator Marise Payne and State Member for Penrith, Mr Stuart Ayres.

Digital Sports provided the audience with a fantastic presentation which included video and photographic highlights from the 2010 season. A full vote count was conducted for all Premier Division Seniors games. Alex Lee was named the winner of the 2010 Phelan Medal with 19 votes. In all other divisions the top ten vote getters were acknowledged. Well renowned comedian, Paul Martell and young singer Nellie Dargan provided the entertainment on the night.

Three new members were inducted in to the AFL Sydney Hall of Fame at the event. Bob Sterling, William Cottis and Ralph Turner were in attendance along with family and friends to celebrate their achievements and contribution to AFL in Sydney.

Ian Parker from Pennant Hills was presented with the prestigious AFL Merit Award for outstanding service to Australian Football.

Kevin Taylor contribution to AFL (NSW/ACT) was also acknowledged when he was made a Life Member.

Award	Winner	Club	
Phelan Medal (B&F Premier Division)	Alex Lee	Sydney University	
Snow Medal (B&F Division One)	Tim Air	Sydney University	
Sanders Medal (B&F Division Two)	Liam Davis	Southern Power	
Kealey Medal (B&F U18 Premier Cup)	Monty Krochmal	Sydney University	
Hart Medal (B&F U18 Challenge Cup)	Matthew Payne	Penrith	
McFarlane Medal (B & F Division Three)	Lachlan Smith	Penrith	
Armstrong Medal (B&F Division Four)	Jason Ware	Penrith	
AFL Sydney Players Hall of Fame Inductee	Bob Sterling		
AFL Sydney Players Hall of Fame Inductee	William Cottis		
AFL Sydney Players Hall of Fame Inductee	Ralph Turner		
NAB Rising Star Award	Ryan Bottin-Noonan	Campbelltown	
Ken Ferguson Award (Volunteer of the Year)	Anthony Leach	UTS	
Stan Milton Trophy (PD Leading Goalkicker)	Matt Eurell	Western Suburbs	
Division One Leading Goalkicker	Patrick Wilson	UTS	
Division Two Leading Goalkicker	Alan Fritsch	Southern Power	
U18 Premier Cup Leading Goalkicker	Gabe Robbie	Sydney University	
U18 Challenge Cup Leading Goalkicker	Ben McGovern	Penrith	
Division Three Leading Goalkicker	Lyndon Hall	Southern Power	
Division Four Leading Goalkicker	Salem Kassem	Auburn	
Digital Sports Mark of the Year	Tim Garrett	UNSW/ES	
Digital Sports Goal of the Year	Peter Dugmore	East Coast Eagles	
Howarth Medal (Rep Player of the Year)	Lachlan Pryor		
AFL Merit Award	lan Parker		
AFL (NSW/ACT) Life Member	Kevin Taylor		

Full list of award winners:

PHELAN MEDALLIST

Sydney University's Alex Lee has capped off a remarkable year claiming the Phelan Medal last night for AFL Sydney's best and fairest player.

The 26-year-old polled 19 votes, two votes ahead of teammate Ben Mankarious and St George's Declan Donohue.

While it was a fitting reward for the consistency the midfield/forward has shown all season, this weekend's grand final will be the last time he dons the Sydney University Guernsey for at least a year.

The financial advisor will be taking the 2011 season off footy as he jet-sets around the world. "I'm a bit surprised actually, I had odds on favourite for Macca [Adam McConnochie] followed by Manka [Ben Mankarious] and Kieran Wright so yeah it was a good surprise," Lee said.


Lee's victory is only the third time in the club's 123 year history that a player has won the coveted Phelan Medal - with only Brydon Coles (2009) and Michael Davis (1990) before him.

After five years playing in AFL Sydney, Lee will take next year off as he travels around the world. His teammates and the wider football community will be eagerly anticipating his return in the 2012 season.

East Coast Eagles utility Damien Bowles polled the most Phelan Medal votes (21) but was ineligible to win the award after serving a two match suspension for being reported in Round 15.









NAB RISING STAR

Campbelltown youngster Ryan Bottin-Noonan has celebrated a stellar first season by being named as the 2010 AFL Sydney NAB Rising Star Award.

Bottin-Noonan spent most of the year playing at Centre Half Back with the responsibility of containing the oppositions best forward and he completed this task with aplomb. He was also able to provide plenty of counter attacks for his side with his hard running through the middle of the field.

The 18 year old's year was highlighted by selection in the AFL Sydney Representative side which played against the Victorian Amateurs and also in the AFL Sydney Team of the Year.

Ryan received a trophy along with a \$500 cheque from NAB.

Full list of nominees:

Round	Name	Club
1	Nick Roberts	Sydney University
2	Angus Robson	UNSW/ES
3	Ryan Bottin-Noonan	Campbelltown
4	Luke Slater	North Shore
5	Blake Guthrie	St George
6	Jackson Potter	Pennant Hills
7	Eugene Kruger	East Coast eagles
8	Beau Black	Wollongong
9	Chris Bolt	Balmain Dockers
10	Nick Bills	Pennant Hills
11	Michael Clinch	East Coast eagles
12	Blake Bray	Western Suburbs
13	James Lewington	Sydney University
14	Jonathan Gourlay	Pennant Hills
15	Justin Steer	East Coast Eagles
16	Jack Barrett	Western Suburbs
17	Scott Pierce	East Coast Eagles
18	Zach Manley	North Shore



Photo: Ryan Bottin-Noonan (right) receiving his award from Jose Luque – State Manager – AquisitionsNAB Retail NSW/ACT

AFL SYDNEY VOLUNTEER OF THE YEAR

Anthony Leach joined the UTS Bats AFC in 2002 in the formative years of the UTS Bats from the Wollongong league. The Club soon knew he had a passion for Aussie rules and helping others. This Melbourne boy and Melbourne supporter was there to make a difference, not for personal gain, but purely because he is "that sort" of person who sees volunteering to make things happen a normal part of his life. He understands "community" and thrives on old fashioned values. "Leachy" has a massive heart and has a lot to give to the game he loves and the Club that he has made his own. He has given more to this Club in its short history than any other individual and in return he has asked for the least. His success on and off the field is in no small part to his dedication the sport he loves, his professionalism and meticulous eye for detail.



It would be embarrassing to calculate the volunteer hours Leachy has given The Bats and the Game of AFL in Sydney. Not only has he volunteered enormous hours but he has also managed to be one of only 5 players to reach the 100 game milestone for our Club.

There's a saying around the Bats "Ask Leachy" - he is the walking talking encyclopedia of the Bats, there is little he doesn't know with respect to running an AFL Club in Sydney. Our reliance on this person became so great after many years of him doing so much, we had to conduct a "if Leachy got hit by bus" audit on the Club and established just how much this guy does for us including organising pre season training venues and pre season opponents, wet weather training venues, physics, medical equipment, coaching interviews, filling coaches requirements, umpires, council liaison, ground management, UTS Union liaison, registering players, player clearances, AFL liaison officer, washing jumpers, ordering Jumpers, socks, shorts and other equipment, setting up for match days on Friday nights, ordering new footballs, ensuring footballs are pumped up ready for training, returning equipment to the ground after dark when others are onto their 2^{°d} or 3^{°d} beer, cleaning up the home and away rooms well after the last person has left for the day, sending off or entering match results to the AFL, organising trophies for presentation nights. He has also developed a club availability roster via "Teamer" to improve the selection process this year. He knows all 150 players by name and organises the weekend's jumper bags off the top of his head by knowing every player and their number. On top of this, in 2010 he continues his on field passion by being the Second division runner. Anthony has been also been the instigator of the selfless winter "cans of food to train nights" he organizes each year to support the homeless at Matthew Talbot hostel, not far from our home ground.

Leachy's willingness to help build this Club and lead so many men by example has been inspirational. He lives by the motto "Respect" and and demonstrates this in all facets of his life.

This list is merely a sample of how he contributes and is certainly not exhaustive. His contributions are not one offs; they are the 1 % ers 100% of the time year in year out.

Leachy is an incredibly valuable asset to this Club, the Code of AFL and is one of life's true gentlemen. We are proud to be nominating him for the AFL volunteer of the year award and firmly believe he constantly lives the values of our club and those of the AFL. He would be an extremely worthy recipient of this award.

Photo: Anthony Leach (left) receiving his award from David Metthews - General Manager - AFL National & International Development

HALL OF FAME

In 2003 Sydney AFL established a Players' Hall of Fame. Nominees are judged by the selection committee to have made an outstanding contribution to the AFL Sydney competition.

The Hall of Fame is principally for players with the following criterion used in the selection of inductees:

- Level of service and overall contribution to the game
- The number of playing years is a consideration but not the sole determining factor in assessing a
 person's eligibility
- A player may only be eligible to be inducted as a Hall of Fame member once they have been retired from playing for a minimum period of three years
- Only those who have played in a senior competition in Sydney are eligible.

In 2010, three new members were inducted in to the AFL Sydney Players' Hall of Fame:

Bob Sterling

- He played 175 senior matches for St George from 1962 to 1972 mostly as a centreman, Centre Half Back or Half Back Flanker
- He joined the club after playing his junior football with Penshurst AFC
- Won St George Best & Fairest on a record five occasions (1964, 1965, 1967, 1969 & 1970)
- Played in St George's 1964 Premiership winning team and was also a member of their losing Grand Finals teams in 1965 & 1966.
- Represented Sydney Football league in 1965
- Played for NSW on eight occasions between 1967 & 1970 playing against the likes of QLD, ACT & VFL Seconds side.
- After retiring at the young age of 28 years, Bob has remained an active member of the St George AFC filling numerous roles
- In 2008 He was awarded the AFL Sydney Volunteer of the Year for his contribution to the St George Football Club and AFL Sydney

William (Bill) Cottis

William `Bill' Cottis was an outstanding centreman for Newtown in the Sydney Competition from the mid 1940's to the mid 1950's. He played in 5 consecutive Premiership sides for Newtown from 1946 to 1950. Bill Cottis was one of Newtown's leading players during this time.

Bill won the Phelan Medal at the age of 19 in 1946. The 1940's are regarded as probably the strongest period of Australian Football in Sydney as there was a large influx of Victorian and other interstate players as a result of service in World War 2 and National Service. Leading VFL players who played in Sydney during this time included Phonse Kyne, Sam Loxton, Keith Miller and many others.

Bill also represented NSW on a number of occasions.


Ralph Turner

- Ralph Turner was born circa 1936 in Preston, Victoria.
- He joined the Australian Navy in 1954 and was drafted to HMAS Albatross at Nowra.
- He played for South Sydney from 1955 to 1959, winning the clubs best player award in 1957 & 1959.
- He won his first Phelan Medal in 1959, polling 37 votes which equals the highest number of votes polled by one player. He polled votes in all bar one match.
- In 1960 he transferred to Sydney Naval Club in the NSWANFL where he played until he joined the RAAF and returned to Victoria.
- He was Captain/Coach in 1961 & 1962 and captain in 1963 & 1964.
- He played in Sydney Naval's Premiership teams in 1960 & 1962.
- He won his second Phelan Medal in 1961.
- In 1965 he joined the RAAF and was posted to Victoria where he played for Werribee in the VFA. He won Werribee's Best & Fairest player award in 1965 and 1966. He was named in Werribee's Silver Anniversary team (1965-1989).
- He returned to Sydney in 1971 and was Captain Coach of the Combined Services in Sydney's 2rd Division Competition.
- He also represented his State in 1955-57,1959,1961 (capt),1962, 1963 & 1964 (both as captain)













CLUB CHAMPIONSHIP AWARD

The Club Championship Award is awarded to the leading AFL Sydney Club based on the onfield performance of their top three grades.

Points were awarded as follows:

Seniors: 6 points for a win; 3 for a draw, 0 for a loss

Reserves: 4 points for a win; 2 for a draw, 0 for a loss

Under 18's/Thirds: 2 points for a win; 1 for a draw, 0 for a loss

If a club only had two teams their total points have a 10% weighting added to them.

The winning club was presented with a perpetual trophy at the Phelan/Snow Medal Presentation Dinner as well as a payment of \$1,000. The Runner Up received \$500 and the third placed club \$250.

Finals Standings were:

	Seniors	Reserves	U18's/Thirds	Weighting	Total
UTS	96	68	28		192
Southern Power	102	48	30		180
Sydney University	96	52	26		174
Moorebank Sports	96	48	14		158
Penrith	78	44	36		158
North Shore	72	44	30		146
Western Suburbs	90	20	18		128
Macquarie University	78	36	14		128
East Coast Eagles	78	20	30		128
Manly Warringah	84	20	18		122
Nor West	60	40		10	110
Pennant Hills	60	32	18		110
Holroyd Parramatta	72	8	18		98
St George	36	22	22		80
Balmain Dockers	36	26		6.2	68.2
Campbelltown	36	24	1		61
Camden	33	12		4.5	49.5
UNSW/ES	24	8	14		46
UTS	12	12	13		37



John Colbert, UTS President (left) receiving the club Championship Trophy from AFL General Manager National & International Development, David Matthews.

AFL SYDNEY TEAM OF THE YEAR

Sydney University duo Roger Moten and Mark Egan were recognised for their sides excellent season by being named Coach and Captain of the 2010 AFL Sydney Team of the Year.

The team was announced at the Phelan Medal Presentation evening held at Doltone House.

Twelve players were named for the first time, whilst McConnochie and St George Captain Declan Donohue were honoured for a fourth time.

Nine of the clubs had representatives in the team with both Sydney University and Western Suburbs having the most representatives with four.

Matt Gestier was awarded the Umpire of the Year.

The Team of the Year was selected by the AFL Sydney Premier Division Coaches, and Football Operations Manager, Garry Burkinshaw based on the following criteria:

- Players must have played a minimum of seven (7) games as at Round 15;
- The Coaches could not pick players from their own clubs

The selections were based on the following categories with the team to comprise 18 on field players, 4 Interchange Players, Captain, Coach & Umpire:

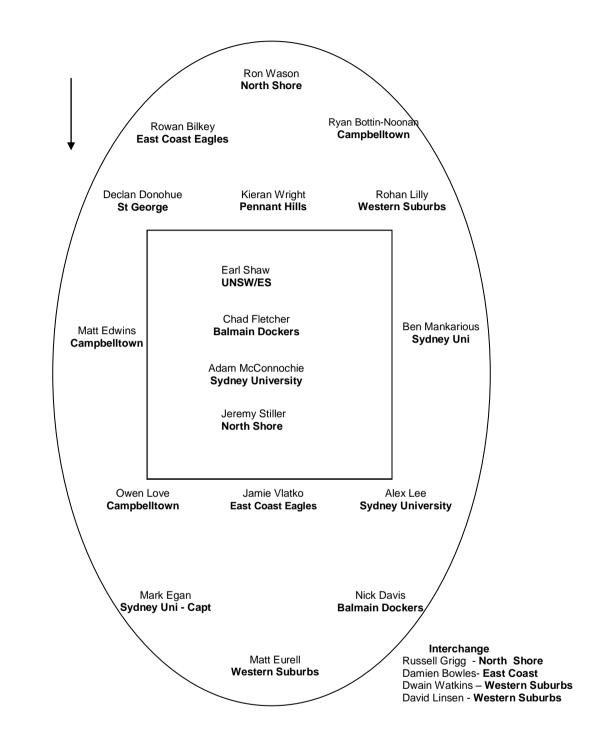
- Defenders (six (6) players to be chosen)
- Midfielders (eight (8) players to be chosen)
- Forwards (six (6) players to be chosen)
- Ruckmen (two (2) to be chosen)

2010 AFL Sydney Team of the Year



Back Row L to R: Matt Gestier (Umpire), Owen Love, Damien Bowles, Ryan Bottin-Noonan, Ron Wason, Earl Shaw, Jamie Vlatko, Ben Mankarious, Matt Eurell, Rowan Bilkey, Front Row L to R:Jeremy Stiller, Alex Lee, Declan Donohue, Kieran Wright, Mark Egan, Roger Moten (Coach), Adam McConnochie, Matt Edwins, Dwain Watkins Absent: Rohan Lilly, Chad Fletcher, Nick Davis, David Linsen, Russell Grigg

2010 AFL Sydney Team of the Year



Coach Roger Moten – Sydney University

Umpire Matt Gestier

AFL MERIT AWARD

Pennant Hills stalwart Ian Parker was presented with the prestigious AFL Merit Award at the Phelan Medal Presentation Dinner on Monday night.

AFL Merit Awards are presented to people who have contributed outstanding service to Australian Football. The criteria states that these volunteers must have contributed significantly to football in a number of roles for a minimum of 10 years, however, recipients are generally recognised for a lifetime of service and dedication to our game. The award has been running since 1931 and over the years recipients of the award have included household football names such as David Parkin, Sir Kenneth Luke and Noel Judkins, and closer to home, Ian Ferguson, Ian Granland and Ian Wright.

Each recipient's name is added to the honour board in AFL house alongside the names of 600 other past winners and they also receive a AFL framed certificate signed by the AFL CEO, Andrew Demetriou, and AFL Commission Chairman, Mike Fitzpatrick.

Ian has been a stalwart of Sydney football since 1991 after a long and distinuished career in Tasmanian football, including membership of the North Hobart Team of the Century and Life Membership of that club.

In Sydney, Ian has been at the forefront of junior football as a member/coach/team manager of Westbrook and membership of Northwest and Northside Association committees.

He has been a very active member of the Pennant Hills Demons since 1998 and is a valued Life Member and currently Vice President of the club. Ian is well respected for his deep football knowledge, his high levels of accountability and integrity and his willingness to get involved in the cause of improving AFL Sydney.

There is barely a role within football that Ian has not taken on with success, from being a Tasmania FL Director, through to talent identification officer, through to timekeeper, Ian has an imposing list of achievements throughout over 38 years in both junior and senior football networks.

Ian is still going strong today. In a state league club that has a very young and local list, he is still the 'go to' man for many players for advice, counseling and support. Throughout a life in football, Ian has made a valuable and sustained contribution to the game and upholds all of the values of youth and player development.



Photo: Ian Parker (right) receiving award from Simon Laughton - AFL State Manager - NSW/ACT Development

AFL (NSW/ACT) LIFE MEMBER

Kevin Taylor was awarded Life Membership of AFL (NSW/ACT) as recognition for his contribution to AFL in this state. Taylor was presented with his award at AFL Sydney's Presentation Dinner.

Taylor relocated from Melbourne to Sydney in the mid 1970s due to his employment in movie theatre management.

He became a member of the Board of Directors of North Shore AFC, and also served as Treasurer of the NSWAFL.

For a number of years, the VFL match of the day on Saturday afternoon was televised live to Sydney, by Channel Nine and by Channel Seven. Kevin helped promote the game in Sydney by hosting a panel discussion during half time of the VFL match. This was the first television exposure in Sydney of the local Australian Football competition on a regular basis.

Kevin also obtained segments promoting the local NSWAFL competition on the major radio stations in Sydney including 2UE, 2GB and 2KY. Prior to Kevin's involvement, the only radio exposure was the broadcasting of the match scores. Kevin's segments included player interviews and panel discussions.

Kevin's radio and TV promotion of the NSWAFL helped promote the code in Sydney at an important time when the VFL was looking to expand the competition to a National Competition.

In the late 1970's the VFL played matches at the SCG for competition points. Previously a number of exhibition matches had been played. The late 1970s and early 1980s was a strong period for Australian Football in Sydney, before the Swans came to Sydney and the national AFL competition was established.

Kevin produced the NSWAFL/SFL Record for as number of years. It became a much more informative publication than just listing of players and details of matches from the previous round.

Kevin has also published a number of books on Australian Football including a history of the Swans Club and detailed statistics and records.

His Footystats web site has been operating for 25 years and is a wonderful detailed free resource of statistics and football information to delight all Australian Football enthusiasts.

Kevin was also the inaugural Secretary of the NSW Australian Football History Committee.



Photo: Kevin Taylor (right) receiving award from Simon Laughton - AFL State Manager - NSW/ACT Development

FINALS

Premier Division Finals

Once again 2010 saw the Premier Division Finals consist of the top five finishes following the home and away season.

All finals with the exception of the Second Semi Final were played at Blacktown Olympic Park (BOP). Due to BOP being unavailable for the Second Semi Final this match was played at Bruce Purser Reserve.

BOP was in excellent condition for the finals and players, officials and spectators all appreciated the excellent facilities available at the venue.

All final days featured three matches with the Premier Division, Division One and Under 18's Premier Cup matches scheduled.

Catering for the AFL Sydney finals is allocated on a rotating basis and in 2010 it was Pennant Hill's turn to undertake the task. They paid a catering levy to the League of \$2,000. I am certain that the club would have benefited greatly r is arrangement which would be a just reward for the effort that they put in.

East Coast Eagles were appointed the Gatekeeping duties and they completed this task with great diligence. The club received 12.5% of the gate keeping proceeds.

The admission charge for all finals was increased to \$10 for adults whilst entry for children Under 16 remained free. Each participating team (including umpires) received 35 player/official entry passes if they had one team and 32 passes for each subsequent team. Football Records were given away for free. Parking was free at all venues.

The finals were well supported with good crowds at all finals. The Grand Final Day was attended by in excess 2,000 people.

The weather for all finals was excellent except for the second semi final which was played in rain.

BOP was in excellent condition for the finals and players, officials and spectators all appreciated the exellent facilities available at the venue. The ground staff at Blacktown Venue Management provided great support during the finals and we thank them for that. Unfortunately rain in the lead up to and during the day made for a muddy cricket pitch area at Bruce Purser Reserve however the remainder of the ground was in good condition given the weather. Thanks also to East Coast Eagles for their support in ensuring the ground was in good condition for the match.

For the Grand Final the AFL (NSW/ACT) logo, along with the logo of the two competing teams was painted onto the playing surface. This was well received and added to the presentation of the day.

The National Anthem was performed by Nellie Dargan, who also performed at the Phelan Medal.

The coin toss for the Premier Division match was performed by 2010 NAB AFL Sydney Rising Star, Ryan Bottin-Noonan.

The Premiers in each grade were presented with individual player medallions and the Premiership Cup on a stage on the ground in front of the grandstand. The presentations were completed with the assistance of a person nominated by the Premiership winning club. A presentation was also made to the player adjudged by the Digital Sports Commentators as "Best on Ground". In the Premier Division, Damien Bowies received the Rod Podbury Medal.

YEAR	Qualifying Finals	Semi Finals	Prelim Final	Grand Final	TOTALS
2005	n/a	3609.00	1430.10	7055.00	12094.10
2006	n/a	4125.00	2566.55	7085.00	13796.55
2007	n/a	4974.05	4731.75	8025.85	17731.65
2008	3963.00	1758.00	2978.00	6186.00	14885.00
2009	4349.00	4825.30	3045.00	7392.80	19612.10
2010	7410.30	6288.60	6320.10	12965.00	32984.00

Annual Finals Gate Takings Comparison (2005-2010)

Lower Division Finals

The Lower Division Finals consisted of the top four sides at the end of the Home and Away season.

Three venues were used for the First Division Finals in 2010. Henson Park for the First & Second Semi, Gipps Rd Oval for the Preliminary Final and Blacktown Olympic Park for the Grand Final.

All Lower Division Finals had four matches scheduled, Division Two, Division Three, Division Four and Under *18*'s Challenge Cup.



The weather conditions were fine except for the Preliminary Final which was played in extremely wet conditions.

The catering was undertaken by Holroyd Parramatta who were charged a levy of \$1,000. The Club did an excellent job in ensuring that those who attended the Lower Division finals were well fed and did not go thirsty.

Moorebank Sports were appointed the Gatekeeping duties and they completed this task with great diligence. The club received 25% of the gate keeping proceeds for the Semi Finals & Preliminary Final and 12.5% for the Grand Final.

The admission charge for Semi Finals & Preliminary Final was \$5 for adults with children Under 16 free. For the Grand Final this was increased to \$10 for adults whilst children Under 16 were still admitted free. Each participating team (including umpires) received 35 player/official entry passes if they had one team and 32 passes for each subsequent team. Football Records were given away for free. Parking was free at Gipps Rd Oval and Blacktown Olympic Park with a \$5.00 per car fee charged for parking inside Henson Park.

The finals were well supported with good crowds at all finals. The Grand Final Day was well attended with approximately 1,000 people in attendance. The atmosphere in the grandstand during the day was fantastic as supporters provided excellent encouragement for their teams.

The Premiers in each grade were presented with individual player medallions and the Premiership Cup on the ground in front of the grandstand. The presentations were completed with the assistance of the President of the Premiership winning team. A presentation was also made to the player adjudged by the Umpires as "Best on Ground".

Annual Finals Gate Takings Co	omparison (2009-2010)
-------------------------------	-----------------------

YEAR	Semi Finals	Prelim Final	Grand Final	TOTALS
2009	3175.00	1467.00	3617.00	8259.00
2010	3701.80	1342.0	10205.65	15249.45

FINALS MATCH RESULTS

PREMIER DIVISION FINALS

Qualifying Final - Blacktown Ol			11.10	15 11 (101)	
WESTERN SUBURBS EAST COAST EAGLES	6.3, 3.3,	7.7, 6.3,	14.10, 7.4,	15.11 (101) 10.10 (70)	
GOALS	0.0,	0.5,	7.4,	10.10 (10)	
WESTERN SUBURBS: D. Linsen	3, B. Bray 3, M. W	/ithers 2, E. Kassem	2, D. Cresswell 2	P, D. Watkins 2, K. Cochrane 1	
EAST COAST EAGLES : J. Vlatko	3, D. Charleston 2	2, J. Vlatko 1, M. Beard	dsley 1, D. Bowles	s 1, M. Goodey 1, D. Costello 1	
BEST,	D Lines D L				
WESTERN SUBURBS : J. Minichiell EAST COAST EAGLES : R. Fitto					
UMPIRES: M.Gestier, F. Kalayzich		. Viatko, J. Dimery,	D. Chaneston,	vi. Deardsley	
,	,				
Elimination Final - Blacktown					
PENNANT HILLS	33,	8.4,	11.5,	12.8 (80)	
NORTH SHORE GOALS,	2.5,	4.9,	6.14,	8.15 (63)	
PENNANT HILLS : A. Brawn 5, N. E	Bills 2, J. Potter 2.	S. Parker 1. M. Aitke	n 1. J. Ferauson	1	
NORTH SHORE :C. Murphy 3, K. H			, 5		
BEST,					
PENNANT HILLS : J. Ferguson, A.				ills	
NORTH SHORE :C. Holmes, K. H UMPIRES: A.Lewis, D.Deigan, J.Fo		J. Brain, T. Strudwic	ск, С. Murpny		
Cini Inces. A.Lewis, D.Deigan, J.I.					
Second Semi Final - Bruce Pur	ser Reserve Sa	aturday September	4		
SYDNEY UNIVERSITY	3.0,	61,	10.9,	14.10 (94)	
WESTERN SUBURBS	2.3,	8.4,	10.6,	12.9 (81)	
GOALS, SYDNEY LINIVERSITY: M. Egan		ankarious 2 D Mitche	all 1 McGuirk 1	, A. McConnochie 1, T. Roberts 1, A. Kraefft 1, J. M	artin 1
WESTERN SUBURBS: M. Eurell					
BEST,	.,	,,	, .,	.,	
SYDNEY UNIVERSITY :D. Mitch					
WESTERN SUBURBS :D. Linsen, I		mbert, D. Watkins, M.	. Eurell, D. Cusick		
UMPIRES: A.Lewis, J.Fox, P.Barro	n				
First Semi Final - Blacktown O					
	lympic Park Su	undav September 🗄	5		
EAST COAST EAGLES	lympic Park St 1.0,	unday September 6.2,	5 8.2,	12.5 (77)	
EAST COAST EAGLES PENNANT HILLS				12.5 (77) 10.12 (72)	
EAST COAST EAGLES PENNANT HILLS GOALS,	1.0, 5.3,	6.2, 5.3,	8.2, 8.7,	10.12 (72)	
EAST COAST EAGLES PENNANT HILLS GOALS, EAST COAST EAGLES :M. Goodey	1.0, 5.3, / <i>4,</i> J. Vlatko 2, R	6.2, 5.3, R. Fitton 1, P. Dugmore	8.2, 8.7, e 1, T. Baker 1, D.	10.12 (72)	
EAST COAST EAGLES PENNANT HILLS GOALS, EAST COAST EAGLES :M. Gooder PENNANT HILLS :A. Brawn 4, 7, 7	1.0, 5.3, / <i>4,</i> J. Vlatko 2, R	6.2, 5.3, R. Fitton 1, P. Dugmore	8.2, 8.7, e 1, T. Baker 1, D.	10.12 (72)	
EAST COAST EAGLES PENNANT HILLS GOALS, EAST COAST EAGLES :M. Goodey	1.0, 5.3, / 4, J. Vlatko 2, R Angel 2, N. Bills 2	6.2, 5.3, R. Fitton 1, P. Dugmore P. M. Aitken 1, L. Bilbe	8.2, 8.7, e 1, T. Baker 1, D. 1	10.12 (72) Chapman 1, D. Spiteri 1, J. Dimery 1	
EAST COAST EAGLES PENNANT HILLS GOALS, EAST COAST EAGLES :M. Goode PENNANT HILLS :A. Brawn 4, 7, 7 BEST, EAST COAST EAGLES :J. Stee Kruger PENNANT HILLS :M. MCC	1.0, 5.3, / 4, J. Vlatko 2, R Angel 2, N. Bills 2 r, D. Charleston amey, K. Wright,	6.2, 5.3, R. Fitton 1, P. Dugmore P, M. Aitken 1, L. Bilbe I, M Goodey, J. Dim A. Fraunfelter, J. Cla	8.2, 8.7, e 1, T. Baker 1, D. 1 nery, D. Costello	10.12 (72) Chapman 1, D. Spiteri 1, J. Dimery 1 o, E.	
EAST COAST EAGLES PENNANT HILLS GOALS, EAST COAST EAGLES :M. Goode! PENNANT HILLS :A. Brawn 4, 7, 7 BEST, EAST COAST EAGLES :J. Stee	1.0, 5.3, / 4, J. Vlatko 2, R Angel 2, N. Bills 2 r, D. Charleston amey, K. Wright,	6.2, 5.3, R. Fitton 1, P. Dugmore P, M. Aitken 1, L. Bilbe I, M Goodey, J. Dim A. Fraunfelter, J. Cla	8.2, 8.7, e 1, T. Baker 1, D. 1 nery, D. Costello	10.12 (72) Chapman 1, D. Spiteri 1, J. Dimery 1 o, E.	
EAST COAST EAGLES PENNANT HILLS GOALS, EAST COAST EAGLES :M. Gooder PENNANT HILLS :A. Brawn 4, 7, 7 BEST, EAST COAST EAGLES :J. Stee Kruger PENNANT HILLS :M. McC Dell'Aquila UMPIRES: M.Gestier, D	1.0, 5.3, / 4, J. Vlatko 2, R Angel 2, N. Bills 2 r, D. Charleston amey, K. Wright,).Deigan, N.Elswo	6.2, 5.3, R. Fitton 1, P. Dugmore P, M. Aitken 1, L. Bilbe I, M Goodey, J. Dim A. Fraunfelter, J. Cla orthy	8.2, 8.7, 9.1, T. Baker 1, D. 1 nery, D. Costello arke, A. Brawn, D	10.12 (72) Chapman 1, D. Spiteri 1, J. Dimery 1 o, E.	
EAST COAST EAGLES PENNANT HILLS GOALS, EAST COAST EAGLES :M. Goode PENNANT HILLS :A. Brawn 4, 7, 7 BEST, EAST COAST EAGLES :J. Stee Kruger PENNANT HILLS :M. MCC	1.0, 5.3, / 4, J. Vlatko 2, R Angel 2, N. Bills 2 r, D. Charleston amey, K. Wright,).Deigan, N.Elswo	6.2, 5.3, R. Fitton 1, P. Dugmore P, M. Aitken 1, L. Bilbe I, M Goodey, J. Dim A. Fraunfelter, J. Cla orthy	8.2, 8.7, 9.1, T. Baker 1, D. 1 nery, D. Costello arke, A. Brawn, D	10.12 (72) Chapman 1, D. Spiteri 1, J. Dimery 1 o, E.	
EAST COAST EAGLES PENNANT HILLS GOALS, EAST COAST EAGLES :M. Goode; PENNANT HILLS :A. Brawn 4, 7, 7 BEST, EAST COAST EAGLES :J. Stee Kruger PENNANT HILLS :M. MCC Dell'Aquila UMPIRES: M.Gestier, D Preliminary Final - Blacktown EAST COAST EAGLES WESTERN SUBURBS	1.0, 5.3, Angel 2, N. Bills 2 r, D. Charleston amey, K. Wright, Deigan, N.Elsw Olympic Park \$	6.2, 5.3, R. Fitton 1, P. Dugmore , M. Aitken 1, L. Bilbe A, M Goodey, J. Dim A. Fraunfelter, J. Cla orthy Sunday September	8.2, 8.7, e 1, T. Baker 1, D. 1 nery, D. Costello arke, A. Brawn, D	10.12 (72) Chapman 1, D. Spiteri 1, J. Dimery 1 , E.	
EAST COAST EAGLES PENNANT HILLS GOALS, EAST COAST EAGLES :M. Goodey PENNANT HILLS :A. Brawn 4, 7, 7 BEST, EAST COAST EAGLES :J. Stee Kruger PENNANT HILLS :M. MCC Dell'Aquila UMPIRES: M.Gestier, D Preliminary Final - Blacktown EAST COAST EAGLES WESTERN SUBURBS GOALS,	1.0, 5.3, / 4, J. Vlatko 2, R Angel 2, N. Bills 2 r, D. Charleston amey, K. Wright,).Deigan, N.Elswo Olympic Park 5 4.3, 0.3,	6.2, 5.3, R. Fitton 1, P. Dugmore R. M. Aitken 1, L. Bilbe A. M. Goodey, J. Dim A. Fraunfelter, J. Cla orthy Sunday September 9.5, 2.8,	8.2, 8.7, 9 1, T. Baker 1, D. 1 nery, D. Costello arke, A. Brawn, D r 12 12.9, 4.11,	10.12 (72) Chapman 1, D. Spiteri 1, J. Dimery 1 o, E. 16.10 (106) 6.15 (51)	
EAST COAST EAGLES PENNANT HILLS GOALS, EAST COAST EAGLES :M. Gooder PENNANT HILLS :A. Brawn 4, 7, 7 BEST, EAST COAST EAGLES :J. Stee Kruger PENNANT HILLS :M. MCC Dell'Aquila UMPIRES: M.Gestier, D Preliminary Final - Blacktown EAST COAST EAGLES WESTERN SUBURBS GOALS, EAST COAST EAGLES: P. Vlatko	1.0, 5.3, 7 4, J. Vlatko 2, R Angel 2, N. Bills 2 r, D. Charleston amey, K. Wright, Deigan, N.Elswo Olympic Park 5 4.3, 0.3, 2, D. Charleston	6.2, 5.3, R. Fitton 1, P. Dugmore R. M. Aitken 1, L. Bilbe A. M. Goodey, J. Dim A. Fraunfelter, J. Cla orthy Sunday September 9.5, 2.8,	8.2, 8.7, 9 1, T. Baker 1, D. 1 nery, D. Costello arke, A. Brawn, D r 12 12.9, 4.11,	10.12 (72) Chapman 1, D. Spiteri 1, J. Dimery 1 , E. 16.10 (106)	
EAST COAST EAGLES PENNANT HILLS GOALS, EAST COAST EAGLES :M. Goode PENNANT HILLS :A. Brawn 4, 7, 7 BEST, EAST COAST EAGLES :J. Stee Kruger PENNANT HILLS :M. MCC Dell'Aquila UMPIRES: M.Gestier, D Preliminary Final - Blacktown EAST COAST EAGLES WESTERN SUBURBS GOALS, EAST COAST EAGLES: P. Vlatko Pearson 1, M. Goodey 1, D. Spiteri 1	1.0, 5.3, / 4, J. Vlatko 2, R Angel 2, N. Bills 2 r, D. Charleston amey, K. Wright, D.Deigan, N.Elswi Olympic Park 5 4.3, 0.3, 2, D. Charleston	6.2, 5.3, R. Fitton 1, P. Dugmore M. Aitken 1, L. Bilbe M. M Goodey, J. Dim A. Fraunfelter, J. Cla orthy Sunday September 9.5, 2.8, 2, D. Chapman 2, P.	8.2, 8.7, e 1, T. Baker 1, D. 1 nery, D. Costello arke, A. Brawn, D r 12 12.9, 4.11, . Dugmore 2, B. F	10.12 (72) Chapman 1, D. Spiteri 1, J. Dimery 1 o, E. 16.10 (106) 6.15 (51)	
EAST COAST EAGLES PENNANT HILLS GOALS, EAST COAST EAGLES :M. Gooder PENNANT HILLS :A. Brawn 4, 7, 7 BEST, EAST COAST EAGLES :J. Stee Kruger PENNANT HILLS :M. MCC Dell'Aquila UMPIRES: M.Gestier, D Preliminary Final - Blacktown EAST COAST EAGLES WESTERN SUBURBS GOALS, EAST COAST EAGLES: P. Vlatko Pearson 1, M. Goodey 1, D. Spiteri ' WESTERN SUBURBS: M. Withers	1.0, 5.3, / 4, J. Vlatko 2, R Angel 2, N. Bills 2 r, D. Charleston amey, K. Wright, D.Deigan, N.Elswi Olympic Park 5 4.3, 0.3, 2, D. Charleston	6.2, 5.3, R. Fitton 1, P. Dugmore M. Aitken 1, L. Bilbe M. M Goodey, J. Dim A. Fraunfelter, J. Cla orthy Sunday September 9.5, 2.8, 2, D. Chapman 2, P.	8.2, 8.7, e 1, T. Baker 1, D. 1 nery, D. Costello arke, A. Brawn, D r 12 12.9, 4.11, . Dugmore 2, B. F	10.12 (72) Chapman 1, D. Spiteri 1, J. Dimery 1 o, E. 16.10 (106) 6.15 (51)	
EAST COAST EAGLES PENNANT HILLS GOALS, EAST COAST EAGLES :M. Goode PENNANT HILLS :A. Brawn 4, 7, 7 BEST, EAST COAST EAGLES :J. Stee Kruger PENNANT HILLS :M. MCC Dell'Aquila UMPIRES: M.Gestier, D Preliminary Final - Blacktown EAST COAST EAGLES WESTERN SUBURBS GOALS, EAST COAST EAGLES: P. Vlatko Pearson 1, M. Goodey 1, D. Spiteri 1	1.0, 5.3, (4, J. Vlatko 2, R Angel 2, N. Bills 2 r, D. Charleston amey, K. Wright, Deigan, N.Elsw Olympic Park 5 4.3, 0.3, 2, D. Charleston 3. M. Eurell 1, C	6.2, 5.3, R. Fitton 1, P. Dugmore, M. Aitken 1, L. Bilbe M. M Goodey, J. Dim A. Fraunfelter, J. Cla orthy Sunday September 9.5, 2.8, 2, D. Chapman 2, <i>P.</i> . McGuirk 1, C. Lees	8.2, 8.7, e 1, T. Baker 1, D. 1 hery, D. Costello arke, A. Brawn, D r 12 12.9, 4.11, . Dugmore 2, B. F 1	10.12 (72) Chapman 1, D. Spiteri 1, J. Dimery 1 , E. 16.10 (106) 6.15 (51) Rogers 2, D. Bowles 1, R. Bilkey 1, S. O'Connor 1, K.	
EAST COAST EAGLES PENNANT HILLS GOALS, EAST COAST EAGLES :M. Goode; PENNANT HILLS :A. Brawn 4, 7, 7 BEST, EAST COAST EAGLES :J. Stee Kruger PENNANT HILLS :M. MCC Dell'Aquila UMPIRES: M.Gestier, D Preliminary Final - Blacktown EAST COAST EAGLES WESTERN SUBURBS GOALS, EAST COAST EAGLES: P. Vlatko Pearson 1, M. Goodey 1, D. Spiteri 7 WESTERN SUBURBS: M. Withers BEST, EAST COAST EAGLES : D. Charle WESTERN SUBURBS: M. Linsen,	1.0, 5.3, 74, J. Vlatko 2, R Angel 2, N. Bills 2 r, D. Charleston amey, K. Wright, Deigan, N.Elswi Olympic Park 5 4.3, 0.3, 2, D. Charleston 3. M. Eurell 1, C ston, D. Costello, R. Lilly, S. Hudso	6.2, 5.3, R. Fitton 1, P. Dugmore M. Aitken 1, L. Bilbe M. M Goodey, J. Dim A. Fraunfelter, J. Cla orthy Sunday September 9.5, 2.8, 2. D. Chapman 2, P. McGuirk 1, C. Lees M. Beardsley, S. O'C	8.2, 8.7, e 1, T. Baker 1, D. 1 nery, D. Costello arke, A. Brawn, D r 12 12.9, 4.11, . Dugmore 2, B. F 1 connor, R. Bilkey,	10.12 (72) Chapman 1, D. Spiteri 1, J. Dimery 1 , E. 16.10 (106) 6.15 (51) Rogers 2, D. Bowles 1, R. Bilkey 1, S. O'Connor 1, K.	
EAST COAST EAGLES PENNANT HILLS GOALS, EAST COAST EAGLES :M. Gooder PENNANT HILLS :A. Brawn 4, 7, 7 BEST, EAST COAST EAGLES :J. Stee Kruger PENNANT HILLS :M. MCC Dell'Aquila UMPIRES: M.Gestier, D Preliminary Final - Blacktown EAST COAST EAGLES WESTERN SUBURBS GOALS, EAST COAST EAGLES: P. Vlatkor Pearson 1, M. Goodey 1, D. Spiteri ' WESTERN SUBURBS: M. Withers BEST, EAST COAST EAGLES : D. Charle	1.0, 5.3, 74, J. Vlatko 2, R Angel 2, N. Bills 2 r, D. Charleston amey, K. Wright, Deigan, N.Elswi Olympic Park 5 4.3, 0.3, 2, D. Charleston 3. M. Eurell 1, C ston, D. Costello, R. Lilly, S. Hudso	6.2, 5.3, R. Fitton 1, P. Dugmore M. Aitken 1, L. Bilbe M. M Goodey, J. Dim A. Fraunfelter, J. Cla orthy Sunday September 9.5, 2.8, 2. D. Chapman 2, P. McGuirk 1, C. Lees M. Beardsley, S. O'C	8.2, 8.7, e 1, T. Baker 1, D. 1 nery, D. Costello arke, A. Brawn, D r 12 12.9, 4.11, . Dugmore 2, B. F 1 connor, R. Bilkey,	10.12 (72) Chapman 1, D. Spiteri 1, J. Dimery 1 , E. 16.10 (106) 6.15 (51) Rogers 2, D. Bowles 1, R. Bilkey 1, S. O'Connor 1, K.	
EAST COAST EAGLES PENNANT HILLS GOALS, EAST COAST EAGLES :M. Gooder PENNANT HILLS :A. Brawn 4, 7, 7 BEST, EAST COAST EAGLES :J. Stee Kruger PENNANT HILLS :M. MCC Dell'Aquila UMPIRES: M.Gestier, D Preliminary Final - Blacktown EAST COAST EAGLES WESTERN SUBURBS GOALS, EAST COAST EAGLES: P. Vlatko Pearson 1, M. Goodey 1, D. Spiteri ' WESTERN SUBURBS: M. Withers BEST, EAST COAST EAGLES : D. Charle WESTERN SUBURBS: M. Linsen, UMPIRES: M.Gestier, N. Elsworthy	1.0, 5.3, (4, J. Vlatko 2, R Angel 2, N. Bills 2 r, D. Charleston amey, K. Wright, Deigan, N.Elswo Olympic Park 5 4.3, 0.3, 2, D. Charleston 3. M. Eurell 1, C ston, D. Costello, R. Lilly, S. Hudso , J.Fox	6.2, 5.3, R. Fitton 1, P. Dugmore M. Aitken 1, L. Bilbe M. M Goodey, J. Dim A. Fraunfelter, J. Cla orthy Sunday September 9.5, 2.8, 2. D. Chapman 2, P. McGuirk 1, C. Lees M. Beardsley, S. O'C n, M. Kassem, D. Lin	8.2, 8.7, e 1, T. Baker 1, D. 1 hery, D. Costello arke, A. Brawn, D r 12 12.9, 4.11, . Dugmore 2, B. F 1 sonnor, R. Bilkey, issen, M. Withers	10.12 (72) Chapman 1, D. Spiteri 1, J. Dimery 1 , E. 16.10 (106) 6.15 (51) Rogers 2, D. Bowles 1, R. Bilkey 1, S. O'Connor 1, K.	
EAST COAST EAGLES PENNANT HILLS GOALS, EAST COAST EAGLES :M. Goode; PENNANT HILLS :A. Brawn 4, 7, 7 BEST, EAST COAST EAGLES :J. Stee Kruger PENNANT HILLS :M. MCC Dell'Aquila UMPIRES: M.Gestier, D Preliminary Final - Blacktown EAST COAST EAGLES WESTERN SUBURBS GOALS, EAST COAST EAGLES: P. Vlatko Pearson 1, M. Goodey 1, D. Spiteri 7 WESTERN SUBURBS: M. Withers BEST, EAST COAST EAGLES : D. Charle WESTERN SUBURBS: M. Linsen,	1.0, 5.3, (4, J. Vlatko 2, R Angel 2, N. Bills 2 r, D. Charleston amey, K. Wright, Deigan, N.Elswo Olympic Park 5 4.3, 0.3, 2, D. Charleston 3. M. Eurell 1, C ston, D. Costello, R. Lilly, S. Hudso , J.Fox	6.2, 5.3, R. Fitton 1, P. Dugmore M. Aitken 1, L. Bilbe M. M Goodey, J. Dim A. Fraunfelter, J. Cla orthy Sunday September 9.5, 2.8, 2. D. Chapman 2, P. McGuirk 1, C. Lees M. Beardsley, S. O'C n, M. Kassem, D. Lin	8.2, 8.7, e 1, T. Baker 1, D. 1 hery, D. Costello arke, A. Brawn, D r 12 12.9, 4.11, . Dugmore 2, B. F 1 sonnor, R. Bilkey, issen, M. Withers	10.12 (72) Chapman 1, D. Spiteri 1, J. Dimery 1 , E. 16.10 (106) 6.15 (51) Rogers 2, D. Bowles 1, R. Bilkey 1, S. O'Connor 1, K.	
EAST COAST EAGLES PENNANT HILLS GOALS, EAST COAST EAGLES :M. Gooder PENNANT HILLS :A. Brawn 4, 7, 7 BEST, EAST COAST EAGLES :J. Stee Kruger PENNANT HILLS :M. MCC Dell'Aquila UMPIRES: M.Gestier, D Preliminary Final - Blacktown EAST COAST EAGLES WESTERN SUBURBS GOALS, EAST COAST EAGLES: P. Vlatkor Pearson 1, M. Goodey 1, D. Spiteri WESTERN SUBURBS: M. Withers BEST, EAST COAST EAGLES : D. Charle WESTERN SUBURBS: M. Linsen, UMPIRES: M.Gestier, N. Elsworthy Grand Final - Blacktown Olym	1.0, 5.3, / 4, J. Vlatko 2, R Angel 2, N. Bills 2 r, D. Charleston amey, K. Wright, Deigan, N.Elswo Olympic Park S 4.3, 0.3, 2, D. Charleston 3. M. Eurell 1, C ston, D. Costello, R. Lilly, S. Hudso ; J.Fox	6.2, 5.3, R. Fitton 1, P. Dugmore M. Aitken 1, L. Bilbe M. Aitken 1, L. Bilbe M. Araunfelter, J. Cla orthy Sunday September 9.5, 2.8, 2. D. Chapman 2, P. McGuirk 1, C. Lees M. Beardsley, S. O'C on, M. Kassem, D. Lin day September 18	8.2, 8.7, 9 1, T. Baker 1, D. 1 hery, D. Costello arke, A. Brawn, D r 12 12.9, 4.11, . Dugmore <i>2</i> , B. F 1 connor, R. Bilkey, isen, M. Withers	10.12 (72) Chapman 1, D. Spiteri 1, J. Dimery 1 , E. 16.10 (106) 6.15 (51) Rogers 2, D. Bowles 1, R. Bilkey 1, S. O'Connor 1, K. J. Dimery	
EAST COAST EAGLES PENNANT HILLS GOALS, EAST COAST EAGLES :M. Gooder PENNANT HILLS :A. Brawn 4, 7, 7 BEST, EAST COAST EAGLES :J. Stee Kruger PENNANT HILLS :M. MCC Dell'Aquila UMPIRES: M.Gestier, D Preliminary Final - Blacktown EAST COAST EAGLES WESTERN SUBURBS GOALS, EAST COAST EAGLES: P. Vlatko Pearson 1, M. Goodey 1, D. Spiteri ' WESTERN SUBURBS: M. Withers BEST, EAST COAST EAGLES : D. Charle WESTERN SUBURBS: M. Linsen, UMPIRES: M.Gestier, N. Elsworthy Grand Final - Blacktown Olym EAST COAST EAGLES SYDNEY UNIVERSITY GOALS,	1.0, 5.3, / 4, J. Vlatko 2, R Angel 2, N. Bills 2 r, D. Charleston amey, K. Wright, Deigan, N.Elswo Olympic Park S 4.3, 0.3, 2, D. Charleston 3. M. Eurell 1, C ston, D. Costello, R. Lilly, S. Hudso ; J.Fox pic Park Satur 2.0, 4.3,	6.2, 5.3, R. Fitton 1, P. Dugmore M. Aitken 1, L. Bilbe M. M Goodey, J. Dim A. Fraunfelter, J. Cla orthy Sunday September 9.5, 2.8, 2. D. Chapman 2, <i>P.</i> McGuirk 1, C. Lees M. Beardsley, S. O'C n, M. Kassem, D. Lin day September 18 7.2, 7.5.	8.2, 8.7, 9.1, T. Baker 1, D. 1 hery, D. Costello arke, A. Brawn, D r 12 12.9, 4.11, . Dugmore 2, B. F 1 connor, R. Bilkey, issen, M. Withers 10.5, 9.7,	10.12 (72) Chapman 1, D. Spiteri 1, J. Dimery 1 , E. 16.10 (106) 6.15 (51) Rogers 2, D. Bowles 1, R. Bilkey 1, S. O'Connor 1, K. J. Dimery 13.9 (87) 10.10 (70)	
EAST COAST EAGLES PENNANT HILLS GOALS, EAST COAST EAGLES :M. Gooder PENNANT HILLS :A. Brawn 4, 7, 7 BEST, EAST COAST EAGLES :J. Stee Kruger PENNANT HILLS :M. MCC Dell'Aquila UMPIRES: M.Gestier, D Preliminary Final - Blacktown EAST COAST EAGLES WESTERN SUBURBS GOALS, EAST COAST EAGLES : D. Vlatkor Pearson 1, M. Goodey 1, D. Spiteri WESTERN SUBURBS: M. Withers BEST, EAST COAST EAGLES : D. Charle WESTERN SUBURBS: M. Linsen, UMPIRES: M.Gestier, N. Elsworthy Grand Final - Blacktown Olym EAST COAST EAGLES SYDNEY UNIVERSITY GOALS, EAST COAST EAGLES: P. Dugm	1.0, 5.3, / 4, J. Vlatko 2, R Angel 2, N. Bills 2 r, D. Charleston amey, K. Wright, Deigan, N.Elswo Olympic Park S 4.3, 0.3, 2, D. Charleston 3. M. Eurell 1, C ston, D. Costello, R. Lilly, S. Hudso ; J.Fox pic Park Satur 2.0, 4.3,	6.2, 5.3, R. Fitton 1, P. Dugmore M. Aitken 1, L. Bilbe M. M Goodey, J. Dim A. Fraunfelter, J. Cla orthy Sunday September 9.5, 2.8, 2. D. Chapman 2, <i>P.</i> McGuirk 1, C. Lees M. Beardsley, S. O'C n, M. Kassem, D. Lin day September 18 7.2, 7.5.	8.2, 8.7, 9.1, T. Baker 1, D. 1 hery, D. Costello arke, A. Brawn, D r 12 12.9, 4.11, . Dugmore 2, B. F 1 connor, R. Bilkey, issen, M. Withers 10.5, 9.7,	10.12 (72) Chapman 1, D. Spiteri 1, J. Dimery 1 b, E. 16.10 (106) 6.15 (51) Rogers 2, D. Bowles 1, R. Bilkey 1, S. O'Connor 1, K. J. Dimery 13.9 (87)	
EAST COAST EAGLES PENNANT HILLS GOALS, EAST COAST EAGLES :M. Goode; PENNANT HILLS :A. Brawn 4, 7, 7 BEST, EAST COAST EAGLES :J. Stee Kruger PENNANT HILLS :M. MCC Dell'Aquila UMPIRES: M. Gestier, D Preliminary Final - Blacktown EAST COAST EAGLES WESTERN SUBURBS GOALS, EAST COAST EAGLES: P. Vlatko Pearson 1, M. Goodey 1, D. Spiteri 7 WESTERN SUBURBS: M. Withers BEST, EAST COAST EAGLES : D. Charle WESTERN SUBURBS: M. Linsen, UMPIRES: M.Gestier, N. Elsworthy Grand Final - Blacktown Olym EAST COAST EAGLES SYDNEY UNIVERSITY GOALS, EAST COAST EAGLES: P. Dugm O'Connor 1	1.0, 5.3, 74, J. Vlatko 2, R Angel 2, N. Bills 2 r, D. Charleston amey, K. Wright, Deigan, N.Elswi Olympic Park 5 4.3, 0.3, 2, D. Charleston 3. M. Eurell 1, C ston, D. Costello, R. Lilly, S. Hudso , J.Fox pic Park Satur 2.0, 4.3, ore 3, D. Bowles	 6.2, 5.3, 8. Fitton 1, P. Dugmore M. Aitken 1, L. Bilbe M. Goodey, J. Dim A. Fraunfelter, J. Cla orthy Sunday September 9.5, 2.8, 2, D. Chapman 2, P. McGuirk 1, C. Lees M. Beardsley, S. O'C n, M. Kassem, D. Lin day September 18 7.2, 7.5. 2, D. Spiteri 2, D. Ch 	8.2, 8.7, 8.1, T. Baker 1, D. 1 hery, D. Costello arke, A. Brawn, D r 12 12.9, 4.11, Dugmore 2, B. F 1 connor, R. Bilkey, issen, M. Withers 10.5, 9.7, harleston 1, J. Ste	10.12 (72) Chapman 1, D. Spiteri 1, J. Dimery 1 b, E. 16.10 (106) 6.15 (51) Rogers 2, D. Bowles 1, R. Bilkey 1, S. O'Connor 1, K. J. Dimery 13.9 (87) 10.10 (70) er 1, M. Beardsley 1, T. Baker 1, M. Goodey 1, S.	
EAST COAST EAGLES PENNANT HILLS GOALS, EAST COAST EAGLES :M. Gooder PENNANT HILLS :A. Brawn 4, 7, 7 BEST, EAST COAST EAGLES :J. Stee Kruger PENNANT HILLS :M. MCC Dell'Aquila UMPIRES: M.Gestier, D Preliminary Final - Blacktown EAST COAST EAGLES WESTERN SUBURBS GOALS, EAST COAST EAGLES: P. Vlatko Pearson 1, M. Goodey 1, D. Spiteri 7 WESTERN SUBURBS: M. Withers BEST, EAST COAST EAGLES : D. Charle WESTERN SUBURBS: M. Linsen, UMPIRES: M.Gestier, N. Elsworthy Grand Final - Blacktown Olym EAST COAST EAGLES SYDNEY UNIVERSITY GOALS, EAST COAST EAGLES SYDNEY UNIVERSITY: M. Egan	1.0, 5.3, 74, J. Vlatko 2, R Angel 2, N. Bills 2 r, D. Charleston amey, K. Wright, Deigan, N.Elswi Olympic Park 5 4.3, 0.3, 2, D. Charleston 3. M. Eurell 1, C ston, D. Costello, R. Lilly, S. Hudso , J.Fox pic Park Satur 2.0, 4.3, ore 3, D. Bowles	 6.2, 5.3, 8. Fitton 1, P. Dugmore M. Aitken 1, L. Bilbe M. Goodey, J. Dim A. Fraunfelter, J. Cla orthy Sunday September 9.5, 2.8, 2, D. Chapman 2, P. McGuirk 1, C. Lees M. Beardsley, S. O'C n, M. Kassem, D. Lin day September 18 7.2, 7.5. 2, D. Spiteri 2, D. Ch 	8.2, 8.7, 8.1, T. Baker 1, D. 1 hery, D. Costello arke, A. Brawn, D r 12 12.9, 4.11, Dugmore 2, B. F 1 connor, R. Bilkey, issen, M. Withers 10.5, 9.7, harleston 1, J. Ste	10.12 (72) Chapman 1, D. Spiteri 1, J. Dimery 1 , E. 16.10 (106) 6.15 (51) Rogers 2, D. Bowles 1, R. Bilkey 1, S. O'Connor 1, K. J. Dimery 13.9 (87) 10.10 (70)	
EAST COAST EAGLES PENNANT HILLS GOALS, EAST COAST EAGLES :M. Gooder PENNANT HILLS :A. Brawn 4, 7, 7 BEST, EAST COAST EAGLES :J. Stee Kruger PENNANT HILLS :M. MCC Dell'Aquila UMPIRES: M.Gestier, D Preliminary Final - Blacktown EAST COAST EAGLES WESTERN SUBURBS: M. Goodey 1, D. Spiteri WESTERN SUBURBS: M. Withers BEST, EAST COAST EAGLES : D. Charle WESTERN SUBURBS: M. Uniters BEST, EAST COAST EAGLES : D. Charle WESTERN SUBURBS: M. Linsen, UMPIRES: M.Gestier, N. Elsworthy Grand Final - Blacktown Olym EAST COAST EAGLES SYDNEY UNIVERSITY GOALS, EAST COAST EAGLES: P. Dugm O'Connor 1 SYDNEY UNIVERSITY: M. Egan BEST,	1.0, 5.3, 7.4, J. Vlatko 2, R Angel 2, N. Bills 2 r, D. Charleston amey, K. Wright, Deigan, N.Elswo Olympic Park S 4.3, 0.3, 2, D. Charleston 3. M. Eurell 1, C ston, D. Costello, R. Lilly, S. Hudso ; J.Fox pic Park Satur 2.0, 4.3, ore 3, D. Bowles 3, J. Martin 1, M.	 6.2, 5.3, 8. Fitton 1, P. Dugmore, M. Aitken 1, L. Bilbe a. M Goodey, J. Dim A. Fraunfelter, J. Cla orthy Sunday September 9.5, 2.8, 2. D. Chapman 2, P. McGuirk 1, C. Lees M. Beardsley, S. O'C on, M. Kassem, D. Lin day September 18 7.2, 7.5. 2, D. Spiteri 2, D. Ch Thompson 1, S. Cri 	8.2, 8.7, 9.1, T. Baker 1, D. 1 hery, D. Costello arke, A. Brawn, D r 12 12.9, 4.11, Dugmore 2, B. F 1 connor, R. Bilkey, issen, M. Withers 10.5, 9.7, harleston 1, J. Ste ichton 1, A. Turco	10.12 (72) Chapman 1, D. Spiteri 1, J. Dimery 1 b, E. 16.10 (106) 6.15 (51) Rogers 2, D. Bowles 1, R. Bilkey 1, S. O'Connor 1, K. J. Dimery 13.9 (87) 10.10 (70) er 1, M. Beardsley 1, T. Baker 1, M. Goodey 1, S.	
EAST COAST EAGLES PENNANT HILLS GOALS, EAST COAST EAGLES :M. Gooder PENNANT HILLS :A. Brawn 4, 7, 7 BEST, EAST COAST EAGLES :J. Stee Kruger PENNANT HILLS :M. MCC Dell'Aquila UMPIRES: M.Gestier, D Preliminary Final - Blacktown EAST COAST EAGLES WESTERN SUBURBS: M. Goodey 1, D. Spiteri WESTERN SUBURBS: M. Withers BEST, EAST COAST EAGLES : D. Charle WESTERN SUBURBS: M. Uniters BEST, EAST COAST EAGLES : D. Charle WESTERN SUBURBS: M. Linsen, UMPIRES: M.Gestier, N. Elsworthy Grand Final - Blacktown Olym EAST COAST EAGLES SYDNEY UNIVERSITY GOALS, EAST COAST EAGLES: P. Dugm O'Connor 1 SYDNEY UNIVERSITY: M. Egan BEST,	1.0, 5.3, (4, J. Vlatko 2, R Angel 2, N. Bills 2 r, D. Charleston amey, K. Wright, Deigan, N.Elsw Olympic Park 3 4.3, 0.3, 2, D. Charleston 3. M. Eurell 1, C ston, D. Costello, R. Lilly, S. Hudso ; J.Fox pic Park Satur 2.0, 4.3, ore 3, D. Bowles 3, J. Martin 1, M. s (Rod Podbury M tchell, A. Hawkins	 6.2, 5.3, 8. Fitton 1, P. Dugmore, M. Aitken 1, L. Bilbe a. M Goodey, J. Dim A. Fraunfelter, J. Cla orthy Sunday September 9.5, 2.8, a. D. Chapman 2, P. McGuirk 1, C. Lees M. Beardsley, S. O'C on, M. Kassem, D. Lin day September 18 7.2, 7.5. a. D. Spiteri 2, D. Ch Thompson 1, S. Cri ledallist), D. Charlestor s, J. Caspersonn, T. I 	8.2, 8.7, 9 1, T. Baker 1, D. 1 nery, D. Costello arke, A. Brawn, D r 12 12.9, 4.11, Dugmore 2, B. F 1 connor, R. Bilkey, isen, M. Withers 10.5, 9.7, narleston 1, J. Ste ichton 1, A. Turco on, J. Dimery, J. V	10.12 (72) Chapman 1, D. Spiteri 1, J. Dimery 1 a, E. 16.10 (106) 6.15 (51) Rogers 2, D. Bowles 1, R. Bilkey 1, S. O'Connor 1, K. J. Dimery 13.9 (87) 10.10 (70) er 1, M. Beardsley 1, T. Baker 1, M. Goodey 1, S. o 1, A McConnochie 1, B. Mankarious 1, A. Lee 1 latko, P. Dugmore, K. McRedmond SYDNEY	

UMPIRES: M.Gestier, D.Deigan, P.Barron, J.Fox (Emerg)



DIVISION ONE FINALS

Qualifying Final - Blacktown Olyn SYDNEY UNIVERSITY MANLY-WARRINGAH GOALS.	mpic Park Saturd 3.3, 1.2,	ay August 28 6.8, 4.4,	8.10 <i>,</i> 6.4,	10.11 (71) 7.9 (51)
SYDNEY UNIVERSITY: N. Lye 2, C. MANLY-WARRINGAH :E. Burke 2, J. H BEST, SYDNEY UNIVERSITY G. Burch, W. Pearse, N. Costello, P. H	Hume 2, C Pridgeon	1, C. McManus 1, A		1, A. Holmes 1
MANLY-WARRINGAH R. Wearne, L. Brain, G. Benbow, A. Ro UMPIRES: N.Elsworthy, P. Field, A.Ru		n, B. Brendan		
Elimination Final - Blacktown Oly MACQUARIE UNIVERSITY (115)	ympic Sunday Au 7.3,	gust 29 13.4,	17.7,	18.7
NORTH SHORE	0.0,	1.3,	2.6,	4.10 (34)
GOALS, MACQUARIE UNIVERSITY: B. Harlar Polkinghome 1, D. Connors 1 NORTH SHORE : K. Tangney 2. R. Lyr BEST,		. Cations 3, B. Coop	er 1, J. Murphy 1, J.	Brackin 1, A.
MACQUARIE UNIVERSITY: A. Polkinghorne, B. Cooper, B. Moore, NORTH SHORE : J. Cole, C. King, P. I UMPIRES: M.Peck T.Stevens, M.Edd	McConville, J. O'Dell		K. Tangney	
Second Semi Final - Bruce Purse SYDNEY UNIVERSITY	r Reserve Saturda 4.2,	ay September 4 6.3,	8.3,	13.6
(84) UTS COALS	1.2,	3.3,	4.4,	4.5 (29)
GOALS, SYDNEY UNIVERSITY : C. Walsh 5, N UTS :M. Trehwella 1, A. Davis 1, P. Wil BEST,	son 1, H. McGregor	1	,	
SYDNEY UNIVERSITY: W. Pearse, M :A. Keith, H. McGregor, A. Kymantas, T UMPIRES: M.Peck, A.Rutherford, M.E	T. Chadwick, A. Mor		Carey, N. Roberts I	
First Semi Final - Blacktown Olyr MANLY-WARRINGAH MACQUARIE UNIVERSITY GOALS,	npic Park Sunday 3.1, 2.2,	7 September 5 3.2, 4.5,	7.6, 6.6,	9.6 (60) 8.10 (58)
MANLY-WARRINGAH :C. McManus 4 MACQUARIE UNIVERSITY: B. Harlar BEST,				J. Murphy 1
MANLY-WARRINGAH :C. McManus, MACQUARIE UNIVERSITY :D. Brogar UMPIRES: F.Kalayzich. P. Field, T.Ste	n, T. Scoular, B. Coo			skin
Preliminary Final - Blacktown Oly	mpic Park Sunda	ay September 12		
UTS MANLY-WARRINGAH	3.2, 0.2,	5.9, 0.5,	9.13, 2.7,	13.15 (93) 2.10 (22)
GOALS, UTS : D. Lavender 3, T. Chadwick 2, MANLY-WARRINGAH : J. Hume 1, M. BEST,	Webb 1	-		A. Kymartas 1, T. Wallace 1
UTS : D. Lavender, T. Steinfort, M. T MANLY-WARRINGAH : A. Robertson UMPIRES: A.Lewis. P. Field, P.Barron				
Grand Final - Blacktown Olympic UTS SYDNEY UNIVERSITY	Park Saturday Se 2.2, 1.4,	eptember 18 5.7, 3.4,	6.7, 6.4,	10.9 (69) 6.6 (42)
GOALS, UTS : S. Fitzgerald 2, D. Lavender 2, McGregor 1	T. Wallace 2, A. Da	vis 1, M. Mullins 1, F	. Purcell 1, H.	
SYDNEY UNIVERSITY: N. Lye 2, C. BEST,	Walsh 2, C. Kendrid	ck 1, M. Carey 1		
UTS : T. Steinfort (B.O.G), D. Lavende Purcell, A. Kymantas SYDNEY UNIVE Atkinson, B. Malone, S. Nash, W. Pear UMPIRES: A.Lewis, N.Elsworthy,T.St	RSITY : P. Halstead se	, T. Air, M.		



UNDER 18 PREMIER CUP FINALS

Qualifying Final - Blacktown Olymp	oic Park Saturday A	August 28			
SYDNEY UNIVERSITY	1.1,	2.4,	5.8,	9.13 (67	
NORTH SHORE GOALS,	0.1,	1.5,	1.6,	5.6 (36)	
SYDNEY UNIVERSITY :C. Moller 3, NORTH SHORE :A. MacCulloch 2, J.			, T. Aitken 1, H. Dixo	on 1	
BEST, SYDNEY UNIVERSITY :C. Moller, N. NORTH SHORE :R. Terrey, M. Robel					
UMPIRES: W.MacArthur, S.Skinner,		,			
Elimination Final - Blacktown Olym	pic Sunday Augus	st 29			
PENNANT HILLS ST GEORGE GOALS,	3.5, 3.0,	4.5, 6.4,	5.8, 6.6,	10.10 (70 7.7 (49)))
PENNANT HILLS :D. Bull 3, J. McIner ST GEORGE :A. Brooks 2, L. Warren				1, T. River	rs 1
BEST, PENNANT HILLS :H. Angel, O. Twee GEORGE :B. Jones, S. Bowen, C. An UMPIRES: M.Hopkins, D. Field-Read	drews, N. Ryan, D.		. Nixon ST		
Second Semi Final - Bruce Purser I	Reserve Saturday S	September 4			
SYDNEY UNIVERSITY EAST COAST EAGLES	1.3, 2.0,	8.8, 2.4,	9.9, 6.4,	11.16 (82 7.5 (47))
GOALS, SYDNEY UNIVERSITY :T. Aitken 3, 1 EAST COAST EAGLES: E. Barclay 2				, C. Moller	1, T. Considine 1
BEST, SYDNEY UNIVERSITY :H. Orr, T. Ba COAST EAGLES :C. Ford, J. Clark, D				-	
UMPIRES: M.Hopkins, S.Skinner, D.O.			-		
First Semi Final - Blacktown Olymp	oic Park Sunday Se	ptember 5			
NORTH SHORE	3.2,	3.4, 4.5,	5.7,	8.9 (57)	
PENNANT HILLS GOALS,	1.1,	,	4.6,	6.10 (46)	
NORTH SHORE : T. Weston 2, A. Ro PENNANT HILLS :T. Wales 3, T. Rive BEST,		M. Carter 1, S. Trev	vaskis 1, M. Trent 1		
NORTH SHORE : M. Trent, C. Callan PENNANT HILLS: O. Tweeddale, T. V UMPIRES: D. Field-Read, W.MacArth	Nales, S. Wray, R. D				
Preliminary Final - Blacktown Olym EAST COAST EAGLES	pic Park Sunday S 2.1,	5.2, 5.2	7.4,	8.7 (55)	
NORTH SHORE	2.2,	2.5,	4.7,	6.9 (45)	
GOALS, EAST COAST EAGLES: E. Barclay 2 NORTH SHORE : J. Falconer 3, N. A				Foxall 1,	D. Killworth 1
BEST,					
EAST COAST EAGLES: T. Monagha NORTH SHORE : C. Callander, S. Tr UMPIRES: M.Hopkins, W.MacArthur,	evaskis, M. Trent, J.				
Grand Final - Blacktown Olympic P	ark Saturday Septe	ember 18			
SYDNEY UNIVERSITY EAST COAST EAGLES	3.2, 3.2,	6.5, 7.2,	10.7, 10.3,	13.9, 14.3,	15.9 (99) 15.3 (93) In extra time
GOALS,	,		,	,	. ,
SYDNEY UNIVERSITY : N. Perry 4, 0 EAST COAST EAGLES: J. Patira 4, E BEST,					
SYDNEY UNIVERSITY : A. Yakimov (EAST COAST EAGLES: J. Patira, C.					

CAST EAGLES: J. Patria, C. Ford, J. Pianta, M. Nance, D. Killworth, E. Barclay UMPIRES: P. Field, M.Hopkins, W.MacArthur, S.Skinner (Emerg)



DIVISION TWO FINALS

Second Semi Final - Henso SOUTHERN POWER UTS GOALS,	on Park Sature 1.2, 1.3,	day August 28 3.12, 2.4,	4.12, 3.5,	6.15 (51) 4.6 (30)		
SOUTHERN POWER :M. Graham 2, J. Clarke 1, M. New 1, D. Wild 1, A. Carmody 1 UTS:B. Holland 1, A. Thain 1, B. Pawsky 1, P. Kapiris 1 BEST, SOUTHERN POWER :A. Cook, R. King-Thornburg, M. Young, M. Graham, W. Oakley, M. New						
UTS :S.King, P. Bredin, J. Curtis, S. Robertson, R. Hanmore, R. Eagle UMPIRES: M.O'Grady, M.Baigent,J.McBrien						
First Semi Final - Henson F NOR-WEST HOLROYD-PARRAMATTA GOALS.	Park Sunday A 6.2, 1.1,	August 29 10.6, 5.1,	15.11, 5.2,	23.13 (151) 5.4 (34)		
	1			. Travers 1, P. Webster 1, O. Butcher 1, llo 1		
NOR-WEST :M. Ingham, C. Ah HOLROYD-PARRAMATTA :M. UMPIRES: C.Fletcher, A.Manf	Pink, A. Bishop			T. Mance		
Preliminary Final - Gipps R UTS NOR-WEST GOALS,	d Oval Sature 2.2, 3.0,	day September 6.7, 3.1,	5 10.10, 4.3,	14.14 (98) 6.7 (43)		
UTS :A. Thain 4, P. Kapiris 4, A NOR-WEST : L. Ayling 3, P. W BEST,				1		
UTS : B. Holland, D. Clinton, R. Hanmore, A. Whooley, J. Curtis, P. Kapiris NOR-WEST: J. Cass, B. Cain, O. Butcher, L. Eldridge, J. Pascoe, C. Graf UMPIRES: M.O'Grady, M.Baigent, A.Manfred						
Grand Final - Blacktown Ol SOUTHERN POWER UTS GOALS,	ympic Park Sa 0.1, 0.7,	aturday Septen 3.4, 3.10,	1 ber 11 6.6, 4.13,	9.8 (62) 5.15 (45)		
SOUTHERN POWER : A. Fritse UTS :A. Thain 2, S. Neal 2, B. F BEST, SOUTHERN POWER : S. Brier	Pawsky 1			u u u u u u u u u u u u u u u u u u u		
	.,					

SOUTHERN POWER : S. Brierty (B.O.G), W. Oakley, M. Graham, D. Wild, M. Young, A. Cook UTS :J. Fox, S. Robertson, J. Spragg, R. Hanmore, S. King, R. Eagle UMPIRES: C. Fletcher, A. Manfred, M.Baigent, J.McBrien (Emerg)



DIVISION THREE FINALS

Second Semi Final - Henson Park Saturday August 28 MOOREBANK SPORTS 2.2. 4.6. 8.10. 8.13 (61) UTS 27 14 3.8. 6.8 (44) GOALS. MOOREBANK SPORTS :D. Saunders 3, R. Thompson-Laing 2, D. Gojanovic 1, R. Horton 1, B. Schopp 1 UTS :A. Lyel12, J. Cowell 1, J. Colbert 1, H. Baldock 1, N. Barrett 1 BEST. MOOREBANK SPORTS : D. Gojanovic, D. Saunders, A. Moore, B. Currant, B. Parker, S. Wicken UTS :M. Keene, M. Smith, T. Whiting, J. Colbert, A. Burns, N. Barrett UMPIRES: C.Hayter, A.Grosas First Semi Final - Henson Park Sunday August 29 PENRITH 2.3, 7.11. 15.15 (105) 3.9, SOUTHERN POWER 3.2, 5.2, 8.3, 9.4 (58) GOALS, PENRITH :T. Cummins 3, B. Roberts 2, J. Anasis 2, T. Corless 2, B. Robinson 2, D. Siljanoski 2, M. Jackson 1, N. Allison 1 SOUTHERN POWER :L. Hall 4, L. Jansson 1, J. Thomson 1, R. Libbis 1, G. Marks 1, T. Shean 1 BEST. PENRITH :B. Roney, J. Keane, M. Woodford, L. Smith, M. Reinhard, D. Bradley SOUTHERN POWER :A. Graf, J. Thomson, L. Jansson, C. Colaiacovo, J. Butcher, T. Shean UMPIRES: C.Marathakis, L.Hall Preliminary Final - Gipps Rd Oval Saturday September 5 PENRITH 4.3, 8.5, 13.9, 13.12 (90) UTS 2.2, 5.4, 6.4, 10.7 (67) GOALS PENRITH : J. Anasis 3, B. Robinson 3, D. Cummings 3, B. Roberts 2, M. McNamara 1, T. Cummins 1 UTS :R. Benson 4, S. Donaldson 1, M. Keene 1, H. Baldock 1, N. Allardice 1, D. Coffey 1, D. Beaton 1 BEST. PENRITH :D. Bradley, B. Roney, J. Keane, J. Anasis, A. West, D. Siljanoski UTS : H. Baldock, S. Donaldson, S. McKelvie, M. Russell, S. Silver, D. McGrath UMPIRES: C.Marathakis, C.Hayter Grand Final - Blacktown Olympic Park Saturday September 11 MOOREBANK SPORTS 1.2, 3.7, 7.10, 12.14 (86) PENRITH 1.5, 5.9, 6.9, 6.11 (47) GOALS, MOOREBANK SPORTS : R. Thompson-Laing 3, D. Gojanovic 2, W. Apps 2, S. Wicken 2, J. Moore 1, V. Pham 1, A. Moore 1 PENRITH : D. Cummings 2, B. Roberts 1, T. Cummins 1, J. Anasis 1, L. Smith 1 BEST. MOOREBANK SPORTS : D. Gojanovic, A. Moore, A. Furley, B. Currant, B. Parker, W.Apps

PENRITH : B. Roney, J. Keane, J. Hall, A. West, D. Bradley, T. Cummins UMPIRES: M.O'Grady, C.Hayter, M.Eddy (Emerg)



DIVISION FOUR FINALS

Second Semi Final - Hense	on Park Saturd	lav August 28		
AUBURN	0.1,	4.4,	6.4,	8.7 (55)
SAINTS a.f.c	4.3,	4.5,	5.7,	5.10 (40)
GOALS,				
AUBURN :O. Kassem 3, S. Ka	assem 1, A. Faraj	1, A. Suraya 1,	H. Kassem 1, M.	. Taha 1
SAINTS a.f.c:S. Chichester 1,	C. Barnes 1, M. I	Dunlea 1, L. Wil	son 1, T. Shaw	1
BEST,				
AUBURN :M. Yaghi, O. Kasse				
SAINTS a.f.c :G. Tracey, S. C		syn, L. Wilson, '	T. Bures, G. All	en
UMPIRES: P.Humphries, A.S	myth			
First Semi Final - Henson	Park Sunday A	ugust 29		
MOOREBANK SPORTS	3.4,	5.8.	8.8,	9.8 (62)
MAC UNI WARRIORS	1.1,	3.2,	5.2,	9.3 (57)
GOALS,	,	,	,	
MOOREBANK SPORTS :N. D	enko 3, J. Drosch	her 2, R. Benso	n 2, P. Connaire	1, R. Eckert 1
MAC UNI WARRIORS :S. Ugl	ow 3, R. Pryor 3,	E. O'Reilly 1, S.	Mann 1, E. Byrn	le 1
BEST,				
MOOREBANK SPORTS :D. H				
MAC UNI WARRIORS : E. Byrr		hapman, D. Ran	ison, A. Hill, B. S	stork
UMPIRES: S.Wallbank, A.Pov	vell			
Preliminary Final - Gipps I	Pd Oval Saturd	av Santambar	5	
MOOREBANK SPORTS	5.3,	6.6.	9 .7.	11.8 (74)
SAINTS a.f.c	1.1,	2.1,	4.4,	8.4 (52)
GOALS.	,	2.1,	,	0.4 (02)
	Denko 3. J. Drosc	her 2. M. Paall	1. M. Seckold 1.	B. Ferrett 1, A. Westwood 1, P.
Connaire 1, J. Allport 1	,	,	,,	
SAINTS a.f.c : B. Somerville 3	, S. Graham 2, C	. Barnes 1, J. Ki	ing 1, M. Dunlea	1
BEST,			•	
MOOREBANK SPORTS : A. V	Vestwood, N. Der	nko, P. Smith, J.	Allport, M. Paal	II, C. Rainbow SAINTS a.f.c : S. Wallace,
J. King, A. Tremellen, T. Shaw	, ,	Dunlea		
UMPIRES: S.Wallbank, P.Hur	nphries			

Grand Final - Blacktown Olympic Park Saturday September 11				
AUBURN	8.6,	12.7,	18.13,	24.13 (157)
<i>MOOREBANK SPORT</i> GOALS,	1.1,	2.4,	2.6,	4.7 (31)

AUBURN : O. Kassem 8, M. Moussa 7, S. Kassem 4, M. Hussein 1, E. El Kheir 1, M. Nahle 1, A. Faraj 1, H. Kara-Ali 1 MOOREBANK SPORTS : T. Davis 2, N. Denko 1, B. Ferrett 1 BEST,

AUBURN : O. Kassem, M. Nahle, I. Kassem, M. Yaghi, M. Tarbine, A. Jamal-edine MOOREBANK SPORTS : T. Davis, J. Droscher, R. Sheraton, D. Holman, P. Hooper, C. Rainbow UMPIRES: P. Humphries, A. Grosas, C.Marathakis (Emerg)



UNDER 18 CHALLENGE CUP

Second Semi Final - Henso PENRITH SOUTHERN POWER GOALS, PENRITH :B. McGovern 10, J. L. Murphy 1, L. Simmons 1, M. SOUTHERN POWER :M. Houg BEST, PENRITH :M. Payne, A. Sharp SOUTHERN POWER :J. Furci UMPIRES: M.Basaglia, D.New	10.4, 0.0, Spicer 7, D. Sc Payne 1, M. Rea gh 1, B. McLean , L. Murphy, J. P , J. Smith, A. Pa	17.8, 1.0, hroot <i>4,</i> R. Oom rdon 1 1, M. Knight 1 Ponton, C. Hislop	, H. Stibbard	32.15 (207) 3.4 (22) , A. Sharp 1, C. Hislop 1, G. Tapping 1, reunsven, A. Clarke
First Semi Final - Henson I HOLROYD-PARRAMATTA MANLY-WARRINGAH GOALS, HOLROYD-PARRAMATTA :J. Pemble 1 MANLY-WARRINGAH :A. McH BEST, HOLROYD-PARRAMATTA :R. MANLY-WARRINGAH :W. Ko UMPIRES: T.Isaken, D.Hickie	1.1, 1.1, Brennan <i>5,</i> R. J Kenzie -Wills <i>3,</i> Johnston, B. Jo	4.5, 2.2, ohnston 1, A. H <i>T.</i> Thurgarland 2 ihnston, J. Mobba	s, S. Neill, J. Sm	nith, B. McFarlane
Preliminary Final - Gipps F HOLROYD-PARRAMATTA SOUTHERN POWER GOALS, HOLROYD-PARRAMATTA : J SOUTHERN POWER :B. McLe BEST, HOLROYD-PARRAMATTA : S SOUTHERN POWER :B. McLe UMPIRES: D.Newell, M.Basag	0.3, 1.0, . Brennan 2, J. S ean 3, D. Jackso S. Neill, B. Jenisc ean, D. Jackson,	1.6, 2.2, Smith 1, P. Martin on 1, C. Andrews on, J. Smith, B. Jo	4.12, 2.3, noli 1, A. Hillier 1 ohnston, M. Cole	edan, M. Cahill

Grand Final - Blacktown Olympic Park Saturday September 11PENRITH2.2,9.4,13.8,17.17 (119)HOLROYD-PARRAMATTA1.2,3.2,4.2,6.2 (38)GOALS,PENRITHB. McGovern 5, G. Howell 4, J. Spicer 3, J. Ponton 1, D. Schroot 1, R. Ooms 1,L. Simmons 1, C. Hislop 1HOLROYD-PARRAMATTA : J. Brennan 3, J. Mobbs 1, W. Tsang 1, P. Martinoli 1BEST,

PENRITH : J. Ponton, G. Howell, L. Murphy, M. Payne, C. Hislop, D. Schroot HOLROYD-PARRAMATTA : B. Johnston, B. Jenison, S. Whitney, R. Johnston, J. Smith, M. Burn **UMPIRES:** D. Garroway, M. Basaglia, A.Rutherford (Emerg)



BOWLER 0 W R * Olympic Park 0= 27: 14 2 BOWLER 5= PTS BHD 3" GLS QTR:4 4: 70 10 10 SYDNEY UNI 87 9 13 EAST COAST ision Grand Final

GRAND FINAL PHOTO'S









PUBLICITY

In 2010, the AFL Sydney competition again achieved significant media coverage through local media outlets and websites. Local papers tracked the progression of clubs from their first game all the way until September when teams either tasted premiership glory or bowed out trying their best.

AFL Sydney's success on the representative stage was one of the main drawing cards this year for media coverage. AFL Sydney Under-23's success at the Regional Championships in Wagga Wagga received wide-spread media coverage in Southern NSW and areas of Sydney. AFL Sydney's match against Victoria Amateurs at Elsternwick Park, Melbourne also saw coverage across NSW and Victoria – particularly online.

Several AFL Sydney players took part in the Australian Country Football Championships, and their output for the NSW team, received wide media coverage throughout Australia.

The AFL Sydney finals series also saw significant coverage in all local competing clubs' local papers, as well as the Blacktown based papers where the finals were held.

AFL Sydney Scholarship listed players and NSW/ACT Rams players were a strong promotional tool for the league, with many of the young players featured in their local publications.

One of the media achievements of the year was the continued following of the Auburn Tigers by the Auburn Review. The club appeared weekly in the paper and also featured in Melbourne's the Herald Sun. Balmain's star signings at the start of the season also saw media coverage in the Sydney Morning Herald.

On radio, AFL Sydney scores and updates were broadcast weekly through the national AFL Today program and features were ran on Sydney's number one AFL show – The Bounce on 2GB.

Again this year the match of the week was broadcast on Fright nights across the eastern states of Australia through Foxtel. This platform is integral to showcasing the talent on display in the local competition. A huge thank you must be extended to Craig Abercrombie and his team at Digital Sports for their continued support.

With the AFL's expansion plans moving forward, particularly with the new North East Australian Football League, there are huge plans to increase AFL Sydney media coverage at both a local and national level.

In order to increase media coverage and to improve local clubs' profile and media presence, AFL (NSW/ACT) will be distributing media packs to all clubs for season 2011. Included in this pack will be a range of initiatives to increase the amount of media coverage in local papers.

Again the AFL Sydney website (<u>www.sydneyafl.com.au</u>) proved to be a major source of promotion for the league with over 2,684,605 visits from January 1 to September 30, 2010. On top of the AFL Sydney website, <u>www.aflnswact.com.au</u> was rebranded this year which provided weekly scores and ladders as well as news articles on the local competition. These websites will be developed further next year to keep readers up to date with all that is happening in AFL Sydney.

In 2011, AFL (NSW/ACT) looks forward to working closely with all clubs to further strengthen media exposure both at a local and national level.

Jordan Laing AFL (NSW/ACT) Communications Coordinator

CLUB FIELD UMPIRES

2010 saw the continuation of the Club Field Umpire Program (CFUP).

The program involved the following:

- For all matches where two accredited umpires were not appointed, each club was required to provide a club umpire. This occurred on most occasions in Division Three, Division Four and Under 18's Challenge Cup.
- To become a Registered Club Field Umpire the club umpire would need to either hold a current umpire accreditation, have officiated a match as a club umpire in 2009 or attend a club umpire training seminar in 2009 or 2010. They would also need to complete a Club Field Umpire Registration Form.
- Upon registration the club field umpire received a registration card, Laws of the Game DVD, 2010 Laws of Australian Football, AFL Sydney Club Umpire Manual, and red/yellow cards.
- Club umpires were required to wear yellow/black shirt, black socks (supplied by the league) and black shorts. The league also provided whistles.
- A minimum of two umpires required for any game to commence.

Prior to the season commencing, AFL NSW/ACT Umpires Development Officer, Carl Fletcher conducted 3 CFUP training seminars throughout Sydney. Another seminar was held during the year.

In 2010 there were 164 Registered Club Umpires of which 90 umpired at least one game, whilst 23 umpired in excess of five matches.

CLUB OF THE YEAR INCENTIVE SCHEME

The Club of the Year incentive scheme was continued in 2010 to give clubs the opportunity to receive financial rewards for achieving excellence for off field administrative tasks. These tasks included provision of financial information, attendance at meetings and matchday duties. Items relating to discipline (both on and off the field) and representative football were also included in the scheme.

Points were allotted for each task, each worth \$0.50 to the club.

Each week points were calculated and clubs issued with a statement.

At the end of the season, clubs were paid the amount which they earned. Clubs must have achieved a minimum of 1,000 points to be eligible to receive a payment. If a club finished with a negative amount they would be required to pay this amount.

It was pleasing to note that all 22 clubs were eligible to receive a payment.

The incentive scheme is an excellent initiative that saw \$23,660 returned to the clubs in 2010.

TELEVISION COVERAGE

AFL Sydney continued to gain national exposure with highlights of one AFL Sydney Premier Division match shown each week on the FOXTEL Main Event Channel (518).

The one hour program was shown on Friday nights at 6.30pm as a lead in to the AFL Friday Night match. The program consisted of highlights of the selected AFL Sydney match of the week.

The Match of the Week was selected to ensure that all clubs received exposure during the year with most matches being broadcasted were played at Blacktown Olympic Park.

Our broadcast partner, Digital Sports provided "live streaming" of the Premier Division Grand Final. This was once again well received by those who were unable to attend the Grand Final but still wanted to follow the match live.

Digital Sports should be commended on the quality of the production and presentation and it is hoped that this exposure will continue in years to come.

All seven Grand Finals were filmed, with commentary and were available for purchase via Digital Sports.





MEAN FIDDLER PLAYER OF THE WEEK

As a further promotion of the AFL Sydney Match of the Week the Mean Fiddler offered a "Dinner Voucher" to the player adjudged by the commentators as the Best on Ground.

The winner of the Award was interviewed on the ground after the match and included in the Match of the Week program.

Weekly winners for 2010 were:

Rd	Winner	Club	Rd	Winner	Club
1	Luke Bilbe	Pennant Hills	12	Ben Mankarious	Sydney University
2	Ron Wason	North Shore	13	Adam Gulden	UNSW/ES
3	Adam McConnochie	Sydney Uni	14	Ken Ewen-Chappel	Wollongong
4	Matt Eurell	Western Suburbs	15	Dwain Watkins	Western Suburbs
5	Ben Physick	East Coast Eagles	16	Darren Cresswell	Western Suburbs
6	Shane Demir	St George	17	Janis Blums	Balmain Dockers
7	Ryan Price	Wollongong	18	Russell Grigg	North Shore
8	Not Awarded		EF	Jackson Ferguson	Pennant Hills
9	Rohan Lilly	Western Suburbs	SF	Mark Goodey	East Coast Eagles
10	Tim Barton	Sydney University	PF	Damien Charleston	East Coast Eagles
11	Rohan Bates	Balmain Dockers	GF	Damien Bowles	East Coast Eagles



SPONSORSHIP/APPROVED SUPPLIERS

AFL NSW/ACT was again the major contributor to the funding of the AFL Sydney competition.

As part of the AFL NSW/ACT Licence Agreements, AFL Sydney was able to benefit by way of assistance for resources such as Footballs, Representative gear and medical supplies. Clubs were able to benefit by way of cheaper prices due to the AFL's buying power.

In 2010 AFL NSW/ACT continued more cost effective process for ordering footballs via a centralised ordering system. Rather than each club sourcing their own Sherrin footballs they could now place an order with the AFL who would then in turn place a bulk order with Sherrin and arrange for distribution of the footballs.

In 2010 the Approved Suppliers were:

Apparel:

Cooper Sports, Kombat, Graphpak, Cougar Sportswear

Football:

Sherrin

Medical:

Club Warehouse, Elastoplast,

Sports Supplies:

Hart Sport

Drinks

Coca-Cola



THE FOOTBALL RECORD

The production of a weekly Football Record continued in 2009.

The coloured cover was pre-printed with a space for the round, date and match. This information was then printed on to the covers each week.

Clubs were again asked to contribute notes each week. The notes were placed adjacent to their team list and home clubs were issued with 50 copies each round.

The publication was compiled and edited by Jordan Laing. Garry Burkinshaw would then lodge a copy of the record with Officeworks, Gosford on Tuesday Morning for printing and collating. Once printed and collated, the A5 booklets were collected that afternoon, sorted and boxed into home club lots and couriered to the house of a home club official each Friday.

Officeworks provided a 5% discount for the inclusion of an advertisement in the Record.

The season's records will be bound and kept as part of the leagues historical records.

Whilst there is a reasonable effort in publishing the Football Record the end result is a tremendous vehicle for the league and clubs to push their cause and a wonderful effort for those concerned in its publication.

FOOTY TIPPING

2010 saw AFL Sydney hold their own football tipping competition which attracted 78 tipsters.

The competition was run through the Footyweb system and managed by the Football Operations Manager and required the tipsters to initially join the competition and then on a weekly basis make their selection for each of the five games and also predict the margin for a designated match.

If a tipster did not submit they tips they were allocated the away team.

Two points were allocated for a win, one for a draw and nil for a loss.

If tipsters were level on points their ladder position was decided by percentage which was based on the difference between the actual margin and the tipsters predicted margin for the designated matches, on an accumulated basis.

The tipping competition was won by Mark Coles on percentage from Daniel Bylsma and Colin Huggins.

No prizes were on offer for the winners.

Top Ten

Tipster	Points	Accumulated Margin
Mark Coles	136	835
Daniel Bylsma	136	1065
Colin Huggins	136	1397
Justin Hall	134	906
Garry Burkinshaw	134	902
Kinky	134	1019
John Meldrum	134	1190
Phil Bester	132	927
Barney	132	959
Craig	132	1124

PHOTOGRAPHY

AFL Sydney contracted the service Michael Vetta Photography to take photo's of matches throughout the year.

Michael attended matches on most weekends (sometimes multiple matches) and provided the AFL with a selection of photo's from each match. Michael also travelled to Melbourne to photograph the Representative fixture.

He also displayed photo's on the photo gallery on the AFL Sydney website as well as at <u>www.saflphotos.com.au</u>. The photo's were also available for purchase.

AFL Sydney certainly benefited through the availability of quality photograph's.







<u>TRIBUNAL</u>

The tribunal, which was held on a Wednesday night at the AFL NSW/ACT offices, met on 18 occasions during 2010. Brian Langton acted as Tribunal Chairman while the other seven members of the tribunal panel operated on a roster basis.

A break up of reports and tribunal hearing statistics are as follows:

SUMMARY	2010		2009
No of Charges	91		102
Set Penalties Offered	76		76
Set Penalties Accepted	56		56
Cases Before Tribunal	35		46
Guilty & Suspended	19		28
Guilty & Reprimand	12		5
Not Guilty	4		13
Case Dismissed	0		0
	÷	-	
Sentences > Prescribed Penalty Offered	1		2
		1	

Sentences > Prescribed Penalty Offered	1	2
Sentences same as Prescribed Penalty Offered	8	6
Sentences < Prescribed Penalty Offered	6	6

CHARGES	Set Penalty	Guilty	Not Guilty
Striking	25	13	2
Attempting to Strike	3	0	0
Abusive Conduct/ Abusive Language toward an umpire	8	6	1
Charging	3	0	0
Rough Conduct	6	2	1
Tripping	1	1	0
Tripping - Attempted	1	0	0
Kicking	0	2	0
Misconduct - Headbutting	0	1	0
Misconduct - Urinating on Field	0	2	0
Misconduct - Kissing opposition Player on Lips	0	1	0
Misconduct	2	0	0
Engaging in a Melee	1	0	0
Spitting	1	0	0
Forceful Front on Contact	5	2	0

In comparison to 2009, charges in 2010 were reduced by 11 %. In 2010, 84% of all charges were 'offered a Prescribed Penalty of which 74% were accepted. This percentage compares to 2010 where 75% of charges were offered a Prescribed Penalty with 74% accepting. In 2010, 89°/ of those cases which appeared before the tribunal resulted in a guilty verdict as opposed to 72% in 2009.

2010 PREMIERS



PREMIER DIVISIONEAST COAST EAGLES

DIVISION ONE UTS





UNDER 18 PREMIER CUP • SYDNEY UNIVERSITY

DIVISION TWO SOUTHERN POWER





DIVISION THREE MOOREBANK SPORTS

UNDER 18 CHALLENGE CUP PENRITH

DIVISION FOUR AUBURN



2010 GRAND FINAL BEST ON GROUND WINNERS

ROD PODBURY MEDAL

- (Premier Division Grand Final Best & Fairest)
 - Damien Bowles East Coast Eagles (pictured below right)
- DIVISION ONE GRAND FINAL BEST & FAIREST • Tom Steinfort – UTS
- **UNDER 18 PREMIER CUP GRAND FINAL BEST & FAIREST**
 - Adrian Yakimov Sydney University

DIVISION TWO GRAND FINAL BEST & FAIREST

• Stu Brierty – Southern Power

DIVISION THREE GRAND FINAL BEST & FAIREST

Daniel Gojanovic – Moorebank Sports

DIVISION FOUR GRAND FINAL BEST & FAIREST

Ozem Kassem – Auburn

UNDER 18 CHALLENGE CUP GRAND FINAL BEST & FAIREST

Jack Ponton – Penrith

2010 MISCELLANEOUS AWARDS

KEN FERGUSON AWARD (Volunteer of the Year)

Anthony Leach – UTS

NAB RISING STAR

Ryan Bottin-Noonan – Campbelltown

HOWARTH MEDAL (Representative Player of the Year)

Lachlan Pryor (pictured below left)

AFL MERIT AWARD

Ian Parker – Pennant Hills

DIGITAL SPORTS MARK OF THE YEAR

Tim Garrett – UNSW/ES

DIGITAL SPORTS GOAL OF THE YEAR

Peter Dugmore – East Coast Eagles





2010 LEADING GOAL KICKERS

Stan Milton Medal Premier Division		
Name Club Goals		
Matt Eurell	WS	69
Jamie Vlatko	ECE	67
Mark Egan	SU	63
Nick Davis	BD	62
Brad Abbott	UNSWES	44

Division Two			
Name	Club	Goals	
Alan Fritsch	SP	103	
Andrew Thain	UTS	49	
Andrew Kyprianou	BD	43	
Des Worrell	HP	39	
Luke Ayling	NW	37	

Under 18 Premier Cup		
Name	Club	Goals
Gabe Robbie	SU	53
Ben Sharp	STG	47
Christian Specha	WS	40
Ethan Barclay	ECE	35
Thomas Aitken	SU	35

Division One		
Name Club Goals		
Patrick Wilson	UTS	52
Scott Cations	MU	40
Chris Walsh	SU	31
Brett Harland	MU	30
Andrew Thain	UTS	28

Division Three			
Name	Club	Goals	
Lyndon Hall	SP	62	
R Thompson-Laing	MS	60	
Chris Perkins	SU	49	
Blake Roberts	Penrith	49	
Ben Robinson	Penrith	41	

Under 18 Challenge Cup			
Name	Club	Goals	
Ben McGovern	Penrith	79	
Brandon McLean	SP	50	
A.McKenzie-Wills	MW	48	
Jye Brennan	HP	34	

Division Four		
Name	Club	Goals
Salem Kassem	AUB	108
Ozem Kassem	AUB	54
Ty Davis	MS	48
Jason Bradley	Penrith	40
Scott Uglow	MUW	40



Clockwise: Matt Eurell (Premier Div); Patrick Wilson (Div 1); Al Fritsch (Div 2); Lyndon Hall (Div 3); Ben McGovern (U18 Challenge Cup); Gabe Robbie (U18 Premier Cup) and Salem Kassem (Div 4) all receiving their trophies from AFL Sydney Umpires Association President, Jeff Milne.

2010 LEAGUE BEST & FAIREST



PHELAN MEDAL (PREMIER DIVISION BEST & FAIREST)
 Alex Lee – Sydney University (19 votes)

SNOW MEDAL (DIVISION ONE BEST & FAIREST)
 Tim Air – Sydney University (23 votes)



KEALY MEDAL (UNDER 18 PREMIER CUP BEST & FAIREST)
 Monty Krochmal – Sydney University (16 votes)

SANDERS MEDAL (DIVISION TWO BEST & FAIREST)
 Liam Davis – Southern Power (23 votes)



MCFARLANE MEDAL (DIVISION THREE BEST & FAIREST) Lachlan Smith – Penrith (27 votes)

HART MEDAL (UNDER 18 CHALLENGE CUP BEST & FAIREST) Matthew Payne – Penrith (18 votes)



ARMSTRONG MEDAL (DIVISION FOUR BEST & FAIREST) Jason Ware – Penrith (15 votes)







2010 LEAGUE BEST AND FAIREST

Phelan Medal Premier Division			
Name	Club	Votes	
Damien Bowles ***	ECE	21	
Alex Lee	SU	19	
Declan Donohue	STG	17	
Ben Mankarious	SU	17	
Kieran Wright	PH	16	
Kris Cochrane	WS	13	
Tom Elkington	SU	12	

*** Bowles was ineligible to win

Snow Medal Division One			
Name	Club	Votes	
Tim Air	SU	23	
Alan Kymantas	UTS	22	
Dean Connors	MU	22	
Eric Burke	MW	22	
Nic Baglin	PH	17	
Brett Harland	MU	14	
Patrick Wilson	UTS	12	

Sanders Medal Division Two								
Name	Club	Votes						
Liam Davis	SP	23						
Phillip Hamer	SP	18						
Alan Fritsch	SP	15						
Anthony Bishop	HP	15						
Matthew Graham	SP	14						

McFarlane Medal Division Three									
Name Club Votes									
Lachlan Smith	Penrith	27							
Daniel Gojanovic	MS	13							
James Ford	ECE	12							
David Bradley	Penrith	11							
Mark Woodford	Penrith	11							

Kealy Medal Under 18 Premier Cup								
Name	Club	Votes						
Monty Krochmal	Syd Uni	16						
Dean Costello	ECE	15						
Dominic Killworth	ECE	13						
Ryan Terrey	NS	12						
Jarryd Polley	WS	11						

Hart Medal Under 18 Challenge Cup									
Name	Club	Votes							
Matthew Payne	Penrith	19							
Maddis Bishop	SP	17							
Bryce Mayne	HP	15							
Adam Sharp	Penrith	14							
Jack Ponton	Penrith	13							
Ryan Johnston	HP	13							

Armstrong Medal Division Four										
Name	Club	Votes								
Jason Ware	Penrith	23								
Salem Kassem	Auburn	16								
Steven Powell	Mac Uni War	15								
Ozem Kassem	Auburn	14								
Hakam Kassem	Auburn	13								

2010 COMPETITION LADDERS

AFL SYDNEY PREMIER DIVISION 2010

		Р	w	L	D	For	Ag	PC	Pts
1	SYDNEY UNIVERSITY	18	16	2	0	2123	1260	168	64
2	WESTERN SUBURBS	18	15	3	0	1861	1058	175	60
3	EAST COAST EAGLES	18	13	5	0	2129	1105	192	52
4	NORTH SHORE	18	12	6	0	1915	1300	147	48
5	PENNANT HILLS	18	10	8	0	1496	1384	108	40
6	ST GEORGE	18	6	12	0	1193	1706	69	24
7	BALMAIN DOCKERS	18	6	12	0	1242	2173	57	24
8	CAMPBELLTOWN	18	6	12	0	1173	2075	56	24
9	UNSW/ES	18	4	14	0	1377	1771	77	16
10	WOLLONGONG	18	2	16	0	1229	1906	64	8

AFL SYDNEY DIVISION ONE 2010

		Ρ	W	L	D	For	Ag	PC	Pts
1	UTS	18	16	2	0	1664	592	281	64
2	MANLY WARRINGAH	18	14	4	0	1478	898	164	56
3	SYDNEY UNIVERSITY	18	13	5	0	1385	730	189	52
4	MACQUARIE UNIVERSITY	18	12	6	0	1483	876	169	52
5	NORTH SHORE	18	11	7	0	1311	1049	124	44
6	PENNANT HILLS	18	8	10	0	1052	1279	82	32
7	EAST COAST EAGLES	18	5	13	0	928	1352	68	20
8	WESTERN SUBURBS	18	5	13	0	799	1508	52	20
9	WOLLONGONG	18	3	15	0	824	1733	47	12
10	UNSW/ES	18	2	16	0	775	1682	46	8

AFL SYDNEY U18 PREMIER CUP 2010

		Р	w	L	D	FF	For	Ag	PC	PCWon
1	EAST COAST EAGLES	16	12	3	0	1	1586	705	225	81
2	NORTH SHORE	16	11	3	0	2	1428	734	194	81
3	SYDNEY UNIVERSITY	16	10	5	0	1	1427	727	196	68
4	ST GEORGE	15	10	5	0	0	1158	1056	109	66
5	PENNANT HILLS	16	8	7	0	1	1313	896	146	56
6	WESTERN SUBURBS	16	7	9	0	0	945	1240	76	43
7	ST IGNATIUS COLLEGE, RIVERVIEW	15	5	9	0	0	1092	1078	101	40
8	UNSW/ES	16	4	11	0	1	841	1257	66	31
9	WOLLONGONG	15	4	11	0	0	791	1330	59	26
10	CAMPBELLTOWN	15	0	15	0	0	172	1731	9	0

		Р	w	L	D	FF	For	Ag	PC	PC
1	SOUTHERN POWER	18	17	1	0	0	2178	648	336	72
2	UTS	18	17	1	0	0	1758	789	222	94
3	HOLROYD PARRAMATTA	18	12	6	0	0	1576	1236	127	66
4	NOR WEST	18	10	8	0	0	1534	1168	131	55
5	SYDNEY UNIVERSITY	17	9	8	0	0	1128	1063	106	52
6	BALMAIN DOCKERS	17	6	11	0	0	981	1581	62	35
7	ST GEORGE	17	5	12	0	0	1048	1396	75	29
8	CAMDEN	17	5	12	0	0	859	1519	56	29
9	MANLY WARRINGAH	18	5	13	0	0	1000	1529	65	27
10	UNSW/ES	18	2	16	0	0	871	2004	43	11

AFL SYDNEY DIVISION TWO 2010

AFL SYDNEY DIVISION THREE 2010

		Р	W	L	D	FF	For	Ag	PC	Pts
1	MOOREBANK SPORTS	18	16	2	0	0	1762	759	232	64
2	UTS	18	14	4	0	0	1656	822	201	56
3	PENRITH	18	13	5	0	0	1814	930	195	52
4	SOUTHERN POWER	18	11	6	0	1	1489	1004	148	48
5	MACQUARIE UNIVERSITY	18	10	8	0	0	1338	1168	114	40
6	EAST COAST EAGLES	18	7	11	0	0	1174	1234	95	28
7	SYDNEY UNIVERSITY	18	6	12	0	0	1058	1335	79	24
8	CAMPBELLTOWN	18	6	12	0	0	893	1714	52	24
9	PENNANT HILLS	18	4	14	0	0	719	1588	45	16
10	HOLROYD PARRAMATTA	18	2	16	0	0	621	1970	31	8

AFL SYDNEY U18 CHALLENGE CUP 2010

		Р	w	L	D	FF	For	Ag	PC	PC
1	PENRITH	16	12	0	0	4	1999	158	1265	100
2	SOUTHERN POWER	15	10	4	0	1	1010	749	134	73
3	HOLROYD PARRAMATTA	16	8	7	0	1	1154	911	128	56
4	MANLY WARRINGAH	15	6	9	0	0	857	1350	63	40
5	MACQUARIE UNIVERSITY	15	5	10	0	2	618	1070	57	33
6	MOOREBANK SPORTS	15	4	11	0	0	703	1326	52	26
7	EAST COAST EAGLES	16	3	13	0	0	576	1350	42	18

AFL SYDNEY DIVISION FOUR 2010

		Р	w	L	D	FF	For	Ag	PC	Pts
1	AUBURN	18	18	0	0	0	2252	787	286	72
2	SAINTS AFC	18	12	5	0	1	1645	884	186	52
3	MOOREBANK SPORTS	18	12	6	0	0	1517	777	195	48
4	MAC UNI WARRIORS	18	12	6	0	0	1660	883	188	48
5	UTS	18	12	6	0	0	1600	897	178	48
6	PENRITH	18	11	7	0	0	1389	1094	126	44
7	MANLY WARRINGAH	18	10	8	0	0	1339	1107	120	40
8	NOR WEST	18	10	8	0	0	1125	1212	92	40
9	SYDNEY UNIVERSITY	18	7	11	0	0	1109	1290	50	28
10	MAC UNI KOOKAS	18	7	11	0	0	856	1702	50	28
11	UNSW/ES	18	6	12	0	0	975	1343	72	24
12	SOUTHERN POWER	18	5	13	0	0	941	1398	67	20
13	CAMDEN	18	3	15	0	0	759	1688	44	12
14	HOLROYD PARRAMATTA	18	0	18	0	0	389	2494	15	0

FROM THE VAULT PREMIER DIVISION SENIORS

Grand Final

2001 2002 2003 2004 2005 2006 2007 2008 2009 2010	North Shore UNSW/ES UNSW/ES North Shore North Shore Pennant Hills North Shore Pennant Hills East Coast Eagles East Coast Eagles	12.12.84 16.10.106 12.10.82 10.11.71 13.9.87 5.20.50 12.15.87 20.12.132 22.12.144 13.9.87	def. def. def. def. def. def. def. def.	Campbelltown North Shore St George Western Suburbs East Coast Eagles St George East Coast Eagles UNSW/ES Sydney University	19.9.69 11.6.72 11.6.72 7.4.46 6.10.46 7.6.48 9.12.66 3.10.28 13.12.90 10.10.70
Prelim	inary Final				
2001	Campbelltown	15.13.103	def.	St George	9.14.68
2002	UNSW/ES	18.10.118	def.	St George	9.10.64
2003	UNSW/ES	12.10.82	def.	St George	5.6.36
2004	St George	8.8.56	def.	UNSW/ES	5.7.37
2005 2006	North Shore Pennant Hills	13.12.90 19.14.128	def. def.	Pennant Hills Western Suburbs	6.11.47 6.6.42
2000	North Shore	18.13.121	def.	Pennant Hills	11.10.76
2008	East Coast Eagles	18.14.122	def.	UNSW/ES	11.11.77
2009	UNSW/ES	12.7.79	def.	Western Suburbs	9.11.65
2010	East Coast Eagles	16.10.106	def.	Western Suburbs	6.15.51
Secon	d Semi Final				
2001	North Shore	15.12.102	def.	Campbelltown	8.10.58
2002	North Shore	12.9.81	def.	UNSW/ES	11.13.79
2003	North Shore	19.12.126	def.	St George	7.8.50
2004	North Shore	13.10.88	def.	UNSW/ES	8.12.60
2005	Western Suburbs	20.10.130	def.	Pennant Hills	10.11.71
2006 2007	East Coast Eagles St George	11.14.80 14.8.92	def. def.	Western Suburbs Pennant Hills	7.7.49 8.10.58
2007	Pennant Hills	9.13.67	der. def.	UNSW/ES	5.9.39
2009	East Coast Eagles	17.18.120	def.	Western Suburbs	10.6.66
2010	Sydney University	14.10.94	def.	Western Suburbs	12.9.81
First S	emi Final				
2001	St George	12.9.81	def.	Pennant Hills	8.12.60
2002	St George	23.11.149	def.	Western Suburbs	5.12.42
2003	UNSW/ES	17.12.114	def.	Campbelltown	5.9.39
2004	St George	11.8.74	def.	Pennant Hills	7.7.49
2005	North Shore	13.19.97	def.	UNSW/ES	8.8.56
2006 2007	Pennant Hills North Shore	19.12.126 18.25.133	def. def.	St George Campbelltown	10.9.69 10.6.66
2007	East Coast Eagles	18.12.120	def.	St George	8.7.55
2009	UNSW/ES	11.13.79	def.	Pennant Hills	7.17.59
2010	East Coast Eagles	12.5.77	def.	Pennant Hills	10.12.72
Qualify	ying Final				
2008	Pennant Hills	20.16.136	def.	St George	12.9.81
2009	Western Suburbs	23.21.159	def.	UNSW/ĔS	6.10.46
2010	Western Suburbs	15.11.101	def.	East Coast Eagles	10.10.70
Elimin	ation Final				
2008	East Coast Eagles	22.10.142	def.	North Shore	18.4.92
2009	Pennant Hills	22.12.144	def.	Campbelltown	15.10.100
2010	Pennant Hills	12.8.80	def.	North Shore	8.15.63

2010 AFL SYDNEY H & A RESULTS

PREMIER DIVISION

Round 1 MORTH SHORE 20 16 136 WOLLONGONG 11 6 72 BALMAIN DOCKERS 8 5 53 SYDEY UNIVERSITY 30 25 205 EAST COAST EAGLES 9 13 127 UNSWES 8 14 55 Round 2 CAMPBELLTOWN 13 10 88 BALMAIN DOCKERS 10 7 67 CAMPBELLTOWN 13 10 88 BALMAIN DOCKERS 10 7 67 ST GEORGE 9 6 60 EAST COAST EAGLES 10 7 67 SONEY UNIVERSITY 13 8 WOLLONGONG 10 15 75 CAMPBELLTOWN 12 13 85 WOLLONGONG 10 15 75 CAMPBELTOWN 12 13 84 WOLLONGONG 10 15 75 MORTH SHORE 17 17 119 SYDNEY UNIVERSITY 6 14 50 UNSWES								
BALMAIN DOCKERS 8 5 53 SYDNEY UNIVERSITY 30 25 205 EAST COAST EAGLES 19 13 177 UNSWES 8 10 56 36 PENNANT HILLS 19 19 133 CAMPBELLTOWN 8 10 56 CAMPBELLTOWN 13 10 88 BALMAIN DOCKERS 10 7 67 CAMPBELLTOWN 13 10 88 BALMAIN DOCKERS 10 7 67 UNSWES 5 10 4 6 30 PENNANT HILLS 4 9 33 Round3 EAST COAST EAGLES 10 8 68 SYDNEY UNIVERSITY 10 15 7 7 7 Round4 NORTH SHORE 17 17 119 SYDNEY UNIVERSITY 6 14 50 ST GECROE 13 9 7 7 7 7 7 7 7 7 7 7 7 <	The second se	0225	110	100000		1933	8	11710
EAST COAST EAGLES 19 13 127 UNSWES 5 6 36 WESTERN SUBURBS 19 133 CAMPBELLTOWN 8 4 52 Round 2 19 133 CAMPBELLTOWN 8 4 52 ST GEORGE 9 6 60 EAST COAST EAGLES 10 7 67 ST GEORGE 9 6 60 EAST COAST EAGLES 10 7 67 ST GEORGE 9 6 00 NORTH SHORE 15 8 98 SYDNEY UNIVERSITY 10 15 75 CAMPBELLTOWN 12 15 75 CAMPBELTOWN 12 13 86 SYDNEY UNIVERSITY 10 15 75 PENNANT HILLS 15 17 107 UNSWES 19 10 44 NORTH SHORE 17 17 119 SYDNEY UNIVERSITY 6 14 50 ST GEORGE 13 9 87								
WESTERN SUBURBS 14 11 95 ST GEORGE 8 10 56 PENNANT HILLS 19 19 13 CAMPBELLTOWN 8 4 52 CAMPBELLTOWN 13 10 88 BALMAIN DOCKERS 10 7 6 CAMPBELLTOWN 13 10 88 BALMAIN DOCKERS 20 17 17 UNSWES 5 10 40 NORTH SHORE 15 8 98 SYDNEY UNIVERSITY 12 11 83 WESTERN SUBURBS 22 14 146 WOLLONGONG 4 6 30 PENNANT HILLS 4 9 33 BAUMAJ 10 15 77 70 UNSWES 19 10 124 WESTERN SUBURBS 20 12 132 BALMAIN DOCKERS 5 14 44 NORTH SHORE 17 7 19 SYDNEY UNIVERSITY 6 14 50 ST GEORGE			1000					
PERNANT HILLS 19 19 133 CAMPBELLTOWN 8 4 52 Raund2 CAMPBELLTOWN 13 10 88 BALMAIN DOCKERS 10 7 67 ST GEORGE 9 6 60 EAST COAST EAGLES 20 17 177 UNSWES 5 10 40 NORTH SHORE 16 8 98 SYDNEY UNIVERSITY 12 11 83 WessTERN SUBURBS 22 14 146 Round3 4 6 30 PENNANT HILLS 4 9 33 CAMPBELLTOWN 12 13 85 WOLLONGONG 10 15 75 CAMPBELTOWN 12 13 8 SYDNEY UNIVERSITY 6 14 50 WESTERN SUBURBS 20 12 132 BALMAIN DOCKERS 16 4 50 STGEORGE 13 9 87 PENNANT HILLS 16 4 10 NORTH SHORE </td <td></td> <td>1.00</td> <td></td> <td></td> <td></td> <td></td> <td>1.1.1</td> <td></td>		1.00					1.1.1	
Round 2 Round 2 Round 2 Round 2 Round 2 CAMPBELLTOWN 13 10 88 BALMAIN DOCKERS 10 7 67 ST GEORGE 9 6 60 EAST COAST EAGLES 20 17 137 UNSWES 5 10 40 WORTH SHORE 15 8 98 SVDNEY LINVERSITY 12 11 83 WOSTERN SUBURBS 22 14 146 WOLLONGONG 4 6 30 PENNANT HILLS 4 9 33 EAST COAST EAGLES 10 8 68 SYDNEY UNIVERSITY 10 15 75 PENNANT HILLS 15 17 107 UNSWES 10 124 WESTERN SUBURBS 20 12 122 BALMAIN DOCKERS 5 14 NORTH SHORE 17 81 19 SYDNEY UNIVERSITY 6 14 50 ST GEORGE 13 9 87 PENNANT HILLS 10 8 68 UNSWES 16 14 122 CAMPBELLTOWN 16 8 10 UNSWES 17 8 110 WOLLONGONG 11 17 83 BALMAIN DOCKERS 2 4 16 EAST COAST EAGLES 36 5 41 UNSWES 13 7 85 WESTERN SUBURBS 9 35 6 6 5 41 EAST COAST EAGLES 13 7 85								
CAMPRELLTOWN 13 10 88 BALMAIN DOCKERS 10 7 6 ST GEORGE 9 6 60 EAST COAST EAGLES 20 17 137 UNSWIES 5 10 40 NORTH SHORE 15 8 98 SYDNEY UNIVERSITY 12 11 83 WESTERN SUBURBS 22 14 146 Round3 4 6 30 PENNANT HILLS 4 9 33 CAMPRELITOWN 12 13 85 WOLLONGONG 10 15 75 CAMPRELITOWN 12 13 85 WOLLONGONG 10 15 75 VESTERN SUBURBS 20 12 132 BALMAIN DOCKERS 5 14 40 VESTERN SUBURBS 18 14 122 CAMPBELLTOWN 16 8 14 VESTERN SUBURBS 18 14 122 CAMPBELTOWN 16 14 10 NORTH SHORE 2<		19	19	133	CAMPBELLTOWN	8	4	52
ST GEORGE 9 6 60 EAST COAST EAGLES 20 17 15 8 98 UNSWES 5 10 40 NORTH SHORE 16 8 98 SYDNEY UNIVERSITY 12 11 83 WESTERN SUBURBS 22 14 14 MOLLONGONG 4 6 30 PENNANT HILLS 4 9 33 Round3 15 15 17 107 UNSWES 10 15 75 PENNANT HILLS 15 17 107 UNSWES 10 14 44 NORTH SHORE 23 25 164 ST GEORGE 12 7 79 Round4 NORTH SHORE 17 17 119 SYDNEY UNIVERSITY 6 14 50 ST GEORGE 13 9 87 PENNANT HILLS 10 8 68 11 78 BALMAIN DOCKERS 2 4 16 EAST COAST EAGLES 36 25 241 16 14 10 14 50 DN	and a second sec							
UNSWES 5 10 40 NORTH SHORE 16 8 88 SYDNEY UNIVERSITY 12 11 83 WESTERN SUBURBS 22 14 146 WOLLONGONG 4 6 30 PENNANT HILLS 4 9 33 Baund 3 6 8 SYDNEY UNIVERSITY 10 15 75 CAMPBELLTOWN 12 13 85 WOLLONGONG 10 15 75 PENNANT HILLS 15 17 107 UNSWES 19 10 12 WESTERN SUBURBS 20 12 122 BALMAIN DOCKERS 14 44 NORTH SHORE 17 17 19 SYDNEY UNIVERSITY 6 14 50 ST GEORGE 13 9 87 PENNANT HILLS 10 8 68 UNSWIES 16 14 122 CAMPBELLTOWN 16 14 110 NORTH SHORE 21 23 149							10.00	
SYDNEY UNIVERSITY 12 11 83 WESTERN SUBURBS 22 14 146 Round 3 Texas 0 8 53 PENNANT HILLS 4 9 33 Round 3 Texas 10 8 68 SYDNEY UNIVERSITY 10 15 75 CAMPBELLTOWN 12 13 85 WOLLONCONG 19 10 15 75 PENNANT HILLS 15 17 17 119 SYDNEY UNIVERSITY 6 14 50 Round 4 NORTH SHORE 17 17 119 SYDNEY UNIVERSITY 6 14 50 ST GEORGE 13 9 87 PENNANT HILLS 10 8 68 UNSWES 18 14 120 CAMPEULTOWN 16 8 104 WESTERN SUBURBS 18 16 EAST COAST EAGLES 6 5 11 UNSWES 18 14 120 CAMPBELLTOWN 16 14			-			1000	17	
WOLLONGONG 4 6 30 PENNANT HILLS 4 9 33 RADID 3 RAST COAST EAGLES 10 8 68 SYDNEY UNIVERSITY 10 15 75 CAMPBELLTOWN 12 13 85 WOLLONGONG 10 15 75 PENNANT HILLS 15 17 107 UNSWIES 19 10 124 WESTERN SUBURBS 20 12 132 BALMAIN DOCKERS 5 14 44 NORTH SHORE 17 17 119 SYDNEY UNIVERSITY 5 14 50 ST GEORGE 13 9 87 PENNANT HILLS 10 8 68 UNSWES 17 8 110 WOLLONGONG 11 17 85 BALMAIN DOCKERS 18 14 122 CAMPBELLTOWN 16 14 110 NORTH SHORE 21 23 149 BALMAIN DOCKERS 6 5 41	그 것은 것 같은 것 같아요? 집 것 같아요? 것 같아요? 같이 있다.						8	98
Bound 3 EAST COAST EAGLES 10 8 68 SYONEY UNIVERSITY 10 15 75 CAMPBELLTOWN 12 13 85 WOLLONCONG 10 15 75 PENNANT HILLS 15 17 107 UNSWIES 5 14 44 NORTH SHORE 23 25 164 ST GEORGE 12 7 79 Round 4 NORTH SHORE 23 25 164 ST GEORGE 12 7 79 Round 5 T 8 10 NORTH SHORE 17 17 19 SYDNEY UNIVERSITY 6 14 50 ST GEORGE 13 9 87 PENNANT HILLS 16 8 104 WESTERN SUBURES 18 14 122 CAMPBELLTOWN 16 8 104 WESTERN SUBURES 18 14 122 CAMPBELLTOWN 16 8 104 NORTH SHORE 2 2 12 21 16 <td></td> <td>1.000</td> <td>- 2.2</td> <td>111.000</td> <td></td> <td>22</td> <td>1.1.7</td> <td></td>		1.000	- 2.2	111.000		22	1.1.7	
EAST COAST EAGLES 10 8 68 SYDNEY UNIVERSITY 10 15 75 CAMPBELLTOWN 12 13 85 WOLLONGONG 10 15 75 PENNANT HILLS 15 17 107 UNSW/ES 19 10 124 WESTERN SUBURBS 20 12 152 BALMAIN DOCKERS 5 14 44 NORTH SHORE 17 17 119 SYDNEY UNIVERSITY 6 14 50 ST GEORGE 13 9 87 PENNANT HILLS 10 8 68 UNSWES 17 8 110 WOLLONGONG 11 17 83 BALMAIN DOCKERS 18 14 122 CAMPBELLTOWN 16 8 104 NORTH SHORE 21 23 149 BALMAIN DOCKERS 6 5 41 FPENNANT HILLS 8 18 66 SYDNEY UNIVERSITY 16 14 110 NORTH SHORE		4	6	30	PENNANT HILLS	4	9	33
CAMPBELLTOWN 12 13 85 WOLLONGONG 10 15 77 PENNANT HILLS 15 17 107 UNSWES 19 10 12 Round 4 NORTH SHORE 23 25 164 ST GEORGE 12 7 79 Round 4 NORTH SHORE 23 25 164 ST GEORGE 12 7 79 Round 4 NORTH SHORE 17 17 119 SYDNEY UNIVERSITY 6 14 50 ST GEORGE 13 9 87 PENNANT HILLS 10 8 68 UNSWES 18 14 122 CAMPBELLTOWN 16 8 104 WESTERN SUBURBS 18 14 122 CAMPBELLTOWN 16 8 104 PENNANT HILLS 8 18 66 SYDNEY UNIVERSITY 16 14 110 Round 5 13 3 9 3 67 9 2 10 <td></td> <td></td> <td></td> <td></td> <td></td> <td></td> <td></td> <td></td>								
PERNANT HILLS 15 17 107 UNSWES 19 10 124 WESTERN SUBURBS 20 12 132 BALMAIN DOCKERS 5 14 44 NORTH SHORE 23 26 164 ST GEORGE 12 7 79 Round 4 NORTH SHORE 17 17 119 SYDNEY UNIVERSITY 6 14 50 ST GEORGE 13 9 87 PENNANT HILLS 10 8 68 UNSWES 17 8 110 WOLLONGONG 11 17 83 BALMAIN DOCKERS 2 4 16 EAST COAST EAGLES 16 14 110 NORTH SHORE 21 23 149 BALMAIN DOCKERS 6 5 11 EAST COAST EAGLES 13 7 85 WESTERN SUBURBS 9 13 67 WOLLONGONG 6 13 49 ST GEORGE 9 8 62 Round 5 <td></td> <td>10</td> <td>8</td> <td>68</td> <td>SYDNEY UNIVERSITY</td> <td>10</td> <td>15</td> <td>75</td>		10	8	68	SYDNEY UNIVERSITY	10	15	75
WESTERN SUBURBS 20 12 132 BALMAIN DOCKERS 5 14 44 NORTH SHORE 23 26 164 ST GEORGE 12 7 79 Round 4 NORTH SHORE 17 17 119 SYDNEY UNIVERSITY 6 14 50 NORTH SHORE 17 13 9 87 PENNANT HILLS 10 8 68 UNSWES 17 8 110 WOLLONGONG 11 17 83 PENNANT HILLS 8 18 66 SYDNEY UNIVERSITY 16 14 10 PENNANT HILLS 8 18 66 SYDNEY UNIVERSITY 16 14 10 PENNANT HILLS 8 18 66 SYDNEY UNIVERSITY 16 14 10 PENNANT HILLS 8 18 67 13 14 10 14 NORTH SHORE 21 23 14 9 13 67 13 13 13	CAMPBELLTOWN	12	13	85	WOLLONGONG	10	15	75
NORTH SHORE 23 26 164 ST GEORGE 12 7 79 Round 4 NORTH SHORE 17 17 119 SYDNEY UNIVERSITY 6 14 50 ST GEORGE 13 9 87 PENNANT HILLS 10 8 68 UNSWES 17 8 110 WOLLONGONG 11 17 83 BALMAIN DOCKERS 2 4 16 EAST COAST EAGLES 36 52 241 WESTERN SUBURBS 18 14 122 CAMPBELLTOWN 16 8 104 NORTH SHOPE 21 23 149 BALMAIN DOCKERS 6 5 41 EAST COAST EAGLES 13 7 95 WESTERN SUBURBS 9 13 67 VOLLONGONG 6 13 49 ST GEORGE 9 8 62 CAMPBELLTOWN 13 22 100 CAMPBELLTOWN 18 12 120 ST GEORGE <t< td=""><td>PENNANT HILLS</td><td>15</td><td>17</td><td>107</td><td>UNSW/ES</td><td>19</td><td>10</td><td>124</td></t<>	PENNANT HILLS	15	17	107	UNSW/ES	19	10	124
Round 4 MORTH SHORE 17 17 119 SYDNEY UNIVERSITY 6 14 50 ST GEORGE 13 9 87 PENNANT HILLS 10 8 68 UNSWES 17 8 110 WOLLONGONG 11 17 83 BALMAIN DOCKERS 2 4 16 EAST COAST EAGLES 36 25 241 WESTERN SUBURBS 18 14 122 CAMPBELLTOWN 16 8 104 Round 5 FENNANT HILLS 8 18 66 SYDNEY UNIVERSITY 16 14 110 PENNANT HILLS 8 18 66 SYDNEY UNIVERSITY 16 14 10 CAMPBELLTOWN 13 22 100 UNSWIES 11 6 72 Round 5 9 2 56 PENNANT HILLS 24 10 154 SYDNEY UNIVERSITY 20 19 139 WOLLONGONG 11 11 77	WESTERN SUBURBS	20	12	132	BALMAIN DOCKERS	5	14	44
NORTH SHORE 17 17 119 SYDNEY UNIVERSITY 6 14 50 ST GEORGE 13 9 87 PENNANT HILLS 10 8 68 UNSWES 17 8 110 WOLLONGONG 11 17 83 BALMAIN DOCKERS 2 4 16 EAST COAST EAGLES 36 25 241 WESTERN SUBURBS 18 14 122 CAMPBELLTOWN 16 8 104 Round 5 PENNANT HILLS 8 18 66 SYDNEY UNIVERSITY 16 14 110 NORTH SHORE 21 23 149 BALMAIN DOCKERS 6 5 41 PENNANT HILLS 8 18 56 ST GEORGE 9 8 62 CAMPBELLTOWN 13 22 100 UNSWES 11 16 72 Round 5 SYDNEY UNIVERSITY 20 9 13 9 14 10 11 17	NORTH SHORE	23	26	164	ST GEORGE	12	7	79
NORTH SHORE 17 17 119 SYDNEY UNIVERSITY 6 14 50 ST GEORGE 13 9 87 PENNANT HILLS 10 8 68 UNSWES 17 8 110 WOLLONGONG 11 17 83 BALMAIN DOCKERS 2 4 16 EAST COAST EAGLES 36 25 241 WESTERN SUBURBS 18 14 122 CAMPBELLTOWN 16 8 104 Round 5 PENNANT HILLS 8 18 66 SYDNEY UNIVERSITY 16 14 110 NORTH SHORE 21 23 149 BALMAIN DOCKERS 6 5 41 PENNANT HILLS 8 18 56 ST GEORGE 9 8 62 CAMPBELLTOWN 13 22 100 UNSWES 11 16 72 Round 5 SYDNEY UNIVERSITY 20 9 13 9 14 10 11 17								
ST GEORGE 13 9 87 PENNANT HILLS 10 8 68 UNSWIES 17 8 110 WOLLONGONG 11 17 83 BALMAIN DOCKERS 2 4 16 EAST COAST EAGLES 36 25 241 WESTERN SUBURBS 18 14 122 CAMPBELLTOWN 16 8 194 NORTH SHORE 21 23 149 BALMAIN DOCKERS 9 16 14 110 NORTH SHORE 21 3149 BALMAIN DOCKERS 9 18 62 ROULDSONG 6 13 49 ST GEORGE 9 8 62 CAMPBELLTOWN 13 22 100 UNSWIES 11 17 7 BALMAIN DOCKERS 9 2 56 PENNANT HILLS 24 10 154 SYDNEY UNIVERSITY 20 19 139 WOLLONGONG 11 11 77 EAST COAST EAGLES <td< td=""><td>Round 4</td><td></td><td></td><td></td><td></td><td></td><td></td><td></td></td<>	Round 4							
UNSWES 17 8 110 WOLLONGONG 11 17 83 BALMAIN DOCKERS 2 4 16 EAST COAST EAGLES 36 25 24 WESTERN SUBURBS 18 14 122 CAMPBELLTOWN 16 8 104 Round 5 PENNANT HILLS 8 18 66 SYDNEY UNIVERSITY 16 14 110 PENNANT HILLS 8 18 66 SYDNEY UNIVERSITY 16 14 110 PENNANT HILLS 8 18 66 SYDNEY UNIVERSITY 16 14 110 RAUMAIN DOCKERS 9 2 56 PENNANT HILLS 24 10 154 SYDNEY UNIVERSITY 20 19 139 WOLLONGONG 11 11 77 EAST COAST EAGLES 13 22 100 CAMPBELLTOWN 18 12 120 ST GEORGE 18 511 UNSWES 10 11 17 VU	NORTH SHORE	17	17	119	SYDNEY UNIVERSITY	6	14	50
BALMAIN DOCKERS 2 4 16 EAST COAST EAGLES 36 25 241 WESTERN SUBURBS 18 14 122 CAMPBELLTOWN 16 8 104 Round 5 PENNANT HILLS 8 18 66 SYDNEY UNIVERSITY 16 14 110 NORTH SHORE 21 23 149 BALMAIN DOCKERS 6 5 41 EAST COAST EAGLES 13 7 85 WESTERN SUBURBS 9 13 67 WOLLONGONG 6 13 49 ST GEORGE 9 8 62 CAMPBELLTOWN 13 22 100 UNSWIES 11 6 72 Round 5 9 2 56 PENNANT HILLS 24 10 154 SYDNEY UNIVERSITY 10 13 22 100 CAMPBELLTOWN 18 12 120 ST GEORGE 18 5 113 UNSWIES 10 11 71	ST GEORGE	13	9	87	PENNANT HILLS	10	8	68
WESTERN SUBURBS 18 14 122 CAMPBELLTOWN 16 8 104 Round 5 PENNANT HILLS 8 18 66 SYDNEY UNIVERSITY 16 14 110 NORTH SHORE 21 23 149 BALMAIN DOCKERS 6 5 41 PENNANT HILLS 8 13 7 85 WESTERN SUBURBS 9 13 67 CAMPBELLTOWN 13 22 100 UNSWIES 11 6 72 Raund 6 BALMAIN DOCKERS 9 2 56 PENNANT HILLS 24 10 154 SYDNEY UNIVERSITY 19 139 WOLLONGONG 11 11 77 EAST COAST EAGLES 13 22 100 CAMPBELLTOWN 18 12 120 ST GEORGE 18 5 11 12 78 NORTH SHORE 11 8 74 MORUS MURBS 11 12 78 NORTH SHORE 15 10 <td>UNSW/ES</td> <td>17</td> <td>8</td> <td>110</td> <td>WOLLONGONG</td> <td>11</td> <td>17</td> <td>83</td>	UNSW/ES	17	8	110	WOLLONGONG	11	17	83
WESTERN SUBURBS 18 14 122 CAMPBELLTOWN 16 8 104 Round 5 PENNANT HILLS 8 18 66 SYDNEY UNIVERSITY 16 14 110 NORTH SHORE 21 23 149 BALMAIN DOCKERS 6 5 41 PENNANT HILLS 8 13 7 85 WESTERN SUBURBS 9 13 67 CAMPBELLTOWN 13 22 100 UNSWIES 11 6 72 Round 6 BALMAIN DOCKERS 9 2 56 PENNANT HILLS 24 10 154 SYDNEY UNIVERSITY 19 139 WOLLONGONG 11 11 77 EAST COAST EAGLES 13 22 100 CAMPBELLTOWN 18 12 120 ST GEORGE 18 5 11 12 78 NORTH SHORE 11 8 74 MORUS MURBS 11 12 78 NORTH SHORE 14 10 <td>BALMAIN DOCKERS</td> <td>2</td> <td>4</td> <td>16</td> <td></td> <td>36</td> <td>25</td> <td>241</td>	BALMAIN DOCKERS	2	4	16		36	25	241
Round 5 PENNANT HILLS 8 18 66 SYDNEY UNIVERSITY 16 14 110 NORTH SHORE 21 23 149 BALMAIN DOCKERS 6 5 41 EAST COAST EAGLES 13 7 85 WESTERN SUBURBS 9 13 67 WOLLONGONG 6 13 49 ST GEORGE 9 8 62 CAMPBELLTOWN 13 22 100 UNSWIES 11 6 72 Round 6 13 22 100 UNSWIES 24 10 154 SYDNEY UNIVERSITY 20 19 139 WOLLONGONG 11 11 77 EAST COAST EAGLES 13 22 100 CAMPBELLTOWN 18 12 12 ST GEORGE 18 5 113 UNSWES 10 11 71 WOST GEORGE 9 13 67 SYDNEY UNIVERSITY 15 10 74 UNSWES	WESTERN SUBURBS		14	122			12.20	
PENNANT HILLS 8 18 66 SYDNEY UNIVERSITY 16 14 110 NORTH SHORE 21 23 149 BALMAIN DOCKERS 6 5 41 EAST COAST EAGLES 13 7 85 WESTERN SUBURBS 9 13 67 WOLLONGONG 6 13 49 ST GEORGE 9 8 62 CAMPBELLTOWN 13 22 100 UNSW/ES 11 6 72 BALMAIN DOCKERS 9 2 56 PENNANT HILLS 24 10 154 SYDNEY UNIVERSITY 20 19 139 WOLLONGONG 11 17 77 EAST COAST EAGLES 13 22 100 CAMPBELLTOWN 18 12 120 ST GEORGE 18 5 113 UNSW/ES 10 11 77 WESTERN SUBURBS 11 12 78 NORTH SHORE 11 8 74 UNSW/ES 9			0.05	V17760			178	0550
PENNANT HILLS 8 18 66 SYDNEY UNIVERSITY 16 14 110 NORTH SHORE 21 23 149 BALMAIN DOCKERS 6 5 41 EAST COAST EAGLES 13 7 85 WESTERN SUBURBS 9 13 67 WOLLONGONG 6 13 49 ST GEORGE 9 8 62 CAMPBELLTOWN 13 22 100 UNSW/ES 11 6 72 BALMAIN DOCKERS 9 2 56 PENNANT HILLS 24 10 154 SYDNEY UNIVERSITY 20 19 139 WOLLONGONG 11 17 77 EAST COAST EAGLES 13 22 100 CAMPBELLTOWN 18 12 120 ST GEORGE 18 5 113 UNSW/ES 10 11 77 WESTERN SUBURBS 11 12 78 NORTH SHORE 11 8 74 UNSW/ES 9	Pound F							
NORTH SHORE 21 23 149 BALMAIN DOCKERS 6 5 41 EAST COAST EAGLES 13 7 85 WESTERN SUBURBS 9 13 67 WOLLONGONG 6 13 49 ST GEORGE 9 8 62 CAMPBELLTOWN 13 22 100 UNSWIES 11 6 72 Round 6 BALMAIN DOCKERS 9 2 56 PENNANT HILLS 24 10 154 SYDNEY UNIVERSITY 20 19 139 WOLLONGONG 11 11 17 EAST COAST EAGLES 13 22 100 CAMPBELLTOWN 18 12 120 ST GEORGE 18 5 113 UNSWIES 10 11 7 WESTERN SUBURBS 11 12 78 NORTH SHORE 11 8 74 NORTH SHORE 12 10 82 EAST COAST EAGLES 14 7 91 NORTH			40		EVENEY UNIVERSITY	40		440
EAST COAST EAGLES 13 7 85 WESTERN SUBURBS 9 13 67 WOLLONGONG 6 13 49 ST GEORGE 9 8 62 CAMPBELLTOWN 13 22 100 UNSWIES 11 6 72 Round 6 9 2 56 PENNANT HILLS 24 10 154 SYDNEY UNIVERSITY 20 19 139 WOLLONGONG 11 11 77 EAST COAST EAGLES 13 22 100 CAMPBELLTOWN 18 12 120 ST GEORGE 18 5 13 UNSWES 10 11 77 WESTERN SUBURBS 11 12 78 NORTH SHORE 10 19 79 UNSWES 9 13 67 SYDNEY UNIVERSITY 15 17 107 CAMPBELLTOWN 6 13 49 ST GEORGE 10 19 79 UNSWES 9 13 </td <td></td> <td></td> <td></td> <td></td> <td></td> <td></td> <td></td> <td></td>								
WOLLONGONG 6 13 49 ST GEORGE 9 8 62 CAMPBELLTOWN 13 22 100 UNSW/ES 11 6 72 Round 6 BALMAIN DOCKERS 9 2 56 PENNANT HILLS 24 10 154 SYDNEY UNIVERSITY 20 19 139 WOLLONGONG 11 11 17 AST COAST EAGLES 13 22 100 CAMPBELLTOWN 18 12 120 ST GEORGE 18 5 113 UNSW/ES 10 11 71 WESTERN SUBURBS 11 12 78 NORTH SHORE 10 19 79 NORTH SHORE 12 10 82 EAST COAST EAGLES 14 7 91 WOLLONGONG 22 13 145 BALMAIN DOCKERS 15 10 100 PENNANT HILLS 11 20 86 WESTERN SUBURBS 8 6 54 MOLLON						1.57		
CAMPBELLTOWN 13 22 100 UNSWIES 11 6 72 Round 6 BALMAIN DOCKERS 9 2 56 PENNANT HILLS 24 10 154 SYDNEY UNIVERSITY 20 19 139 WOLLONGONG 11 11 77 EAST COAST EAGLES 13 22 100 CAMPBELLTOWN 18 12 120 ST GEORGE 18 5 11 12 78 NORTH SHORE 10 11 71 WESTERN SUBURBS 11 12 78 NORTH SHORE 10 19 79 NORTH SHORE 12 10 82 EAST COAST EAGLES 14 10 94 WOLLONGONG 22 13 145 BALMAIN DOCKERS 15 10 100 PENNANT HILLS 11 20 86 WESTERN SUBURBS 8 6 54 MOLLONGONG 22 13 145 BALMAIN DOCKERS 15 10						1000	1000	
Round 6 BALMAIN DOCKERS 9 2 56 PENNANT HILLS 24 10 154 154 SYDNEY UNIVERSITY 20 19 139 13 WOLLONGONG 11 11 17 EAST COAST EAGLES 13 22 100 ST GEORGE CAMPBELLTOWN 18 12 120 ST GEORGE 18 5 113 UNSWIES 10 11 71 WESTERN SUBURBS 11 12 78 NORTH SHORE 11 8 74 Round 7 UNSWIES 9 13 67 SYDNEY UNIVERSITY 15 17 107 CAMPBELLTOWN 6 13 49 ST GEORGE 10 19 79 NORTH SHORE 12 10 82 EAST COAST EAGLES 14 7 91 WOLLONGONG 22 13 145 BALMAIN DOCKERS 15 107 UNSWIES 14 10 94 WESTERN SUBURBS 19 12 126 WOLLONGONG 5 8								
BALMAIN DOCKERS 9 2 56 PENNANT HILLS 24 10 154 SYDNEY UNIVERSITY 20 19 139 WOLLONGONG 11 11 77 EAST COAST EAGLES 13 22 100 CAMPBELLTOWN 18 12 120 ST GEORGE 18 5 11 12 78 NORTH SHORE 10 11 71 WESTERN SUBURBS 11 12 78 NORTH SHORE 10 19 79 NORTH SHORE 12 10 82 EAST COAST EAGLES 14 791 WOLLONGONG 22 13 145 BALMAIN DOCKERS 15 10 100 PENNANT HILLS 11 20 86 WESTERN SUBURBS 8 6 54 Round 8 BALMAIN DOCKERS 17 5 107 UNSW/ES 14 10 94 WESTERN SUBURBS 19 12 126 WOLLONGONG 5 8 38		13	22	100	UNSW/ES	11	6	12
SYDNEY UNIVERSITY 20 19 139 WOLLONGONG 11 11 17 EAST COAST EAGLES 13 22 100 CAMPBELLTOWN 18 12 120 ST GEORGE 18 5 113 UNSWES 10 11 71 WESTERN SUBURBS 11 12 78 NORTH SHORE 11 8 74 NORTH SHORE 11 12 78 NORTH SHORE 10 19 79 NORTH SHORE 12 10 82 EAST COAST EAGLES 14 7 91 WOLLONGONG 22 13 145 BALMAIN DOCKERS 15 10 100 PENNANT HILLS 11 20 86 WESTERN SUBURBS 8 6 54 Round § BALMAIN DOCKERS 17 5 107 UNSWES 5 8 38 SYDNEY UNIVERSITY 10 16 76 ST GEORGE 7 6 48 SYDN					SEMMANE UNIT A			
EAST COAST EAGLES 13 22 100 CAMPBELLTOWN 18 12 120 ST GEORGE 18 5 113 UNSWES 10 11 71 WESTERN SUBURBS 11 12 78 NORTH SHORE 11 8 74 Round 7 UNSWES 9 13 67 SYDNEY UNIVERSITY 15 17 107 CAMPBELLTOWN 6 13 49 ST GEORGE 10 19 79 NORTH SHORE 12 10 82 EAST COAST EAGLES 14 7 91 WOLLONGONG 22 13 145 BALMAIN DOCKERS 15 10 100 PENNANT HILLS 11 20 86 WESTERN SUBURBS 8 6 54 Round 8 BALMAIN DOCKERS 17 5 107 UNSW/ES 14 10 94 WESTERN SUBURBS 19 12 126 WOLLONGONG 5 8 38				2010 To 10				
ST GEORGE 18 5 113 UNSW/ES 10 11 71 WESTERN SUBURBS 11 12 78 NORTH SHORE 11 8 74 Round 7 UNSW/ES 9 13 67 SYDNEY UNIVERSITY 15 17 107 CAMPBELLTOWN 6 13 49 ST GEORGE 10 19 79 NORTH SHORE 12 10 82 EAST COAST EAGLES 14 7 91 WOLLONGONG 22 13 145 BALMAIN DOCKERS 15 10 100 PENNANT HILLS 11 20 86 WESTERN SUBURBS 8 6 54 Round 8 BALMAIN DOCKERS 17 5 107 UNSW/ES 14 10 94 WESTERN SUBURBS 19 12 126 WOULONGONG 5 8 38 SYDNEY UNIVERSITY 10 16 76 ST GEORGE 7 5 47							100	
WESTERN SUBURBS 11 12 78 NORTH SHORE 11 8 74 Round 7 UNSWES 9 13 67 SYDNEY UNIVERSITY 15 17 107 CAMPBELLTOWN 6 13 49 ST GEORGE 10 19 79 NORTH SHORE 12 10 82 EAST COAST EAGLES 14 7 91 WOLLONGONG 22 13 145 BALMAIN DOCKERS 15 10 100 PENNANT HILLS 11 20 86 WESTERN SUBURBS 8 6 54 Round 8 BALMAIN DOCKERS 17 5 107 UNSW/ES 14 10 94 WESTERN SUBURBS 19 12 126 WOLLONGONG 5 8 38 EAST CQAST EAGLES 15 105 PENNANT HILLS 7 6 48 SYDNEY UNIVERSITY 10 16 76 ST GEORGE 7 5 47 NORTH SHORE </td <td></td> <td></td> <td></td> <td></td> <td>Contraction of the second second</td> <td></td> <td></td> <td></td>					Contraction of the second second			
Round 7 North 8 North 8 <t< td=""><td></td><td></td><td>-</td><td></td><td></td><td></td><td></td><td></td></t<>			-					
UNSWES 9 13 67 SYDNEY UNIVERSITY 15 17 107 CAMPBELLTOWN 6 13 49 ST GEORGE 10 19 79 NORTH SHORE 12 10 82 EAST COAST EAGLES 14 7 91 WOLLONGONG 22 13 145 BALMAIN DOCKERS 15 10 100 PENNANT HILLS 11 20 86 WESTERN SUBURBS 8 6 54 Round 8 BALMAIN DOCKERS 17 5 107 UNSW/ES 14 10 94 WESTERN SUBURBS 19 12 126 WOLLONGONG 5 8 38 EAST COAST EAGLES 15 15 105 PENNANT HILLS 7 6 48 SYDNEY UNIVERSITY 10 16 76 ST GEORGE 7 5 47 NORTH SHORE 23 13 151 CAMPBELLTOWN 12 11 83 WO	WESTERN SUBURBS	11	12	78	NORTH SHORE	11	8	74
UNSWES 9 13 67 SYDNEY UNIVERSITY 15 17 107 CAMPBELLTOWN 6 13 49 ST GEORGE 10 19 79 NORTH SHORE 12 10 82 EAST COAST EAGLES 14 7 91 WOLLONGONG 22 13 145 BALMAIN DOCKERS 15 10 100 PENNANT HILLS 11 20 86 WESTERN SUBURBS 8 6 54 Round 8 BALMAIN DOCKERS 17 5 107 UNSW/ES 14 10 94 WESTERN SUBURBS 19 12 126 WOLLONGONG 5 8 38 EAST COAST EAGLES 15 15 105 PENNANT HILLS 7 6 48 SYDNEY UNIVERSITY 10 16 76 ST GEORGE 7 5 47 NORTH SHORE 23 13 151 CAMPBELLTOWN 12 11 83 WO								
CAMPBELLTOWN 6 13 49 ST GEORGE 10 19 79 NORTH SHORE 12 10 82 EAST COAST EAGLES 14 7 91 WOLLONGONG 22 13 145 BALMAIN DOCKERS 15 10 100 PENNANT HILLS 11 20 86 WESTERN SUBURBS 8 6 54 Round 8 BALMAIN DOCKERS 17 5 107 UNSWIES 14 10 94 WESTERN SUBURBS 19 12 126 WOLLONGONG 5 8 38 EAST COAST EAGLES 15 15 105 PENNANT HILLS 7 6 48 SYDNEY UNIVERSITY 10 16 76 ST GEORGE 7 5 47 NORTH SHORE 23 13 151 CAMPBELLTOWN 12 11 83 PUNSWIES 5 7 37 WESTERN SUBURBS 9 14 68 SYDNE		1223	0.55			3623	251	85555
NORTH SHORE 12 10 82 EAST COAST EAGLES 14 7 91 WOLLONGONG 22 13 145 BALMAIN DOCKERS 15 10 100 PENNANT HILLS 11 20 86 WESTERN SUBURBS 8 6 54 BALMAIN DOCKERS 17 5 107 UNSW/ES 14 10 94 WESTERN SUBURBS 19 12 126 WOLLONGONG 5 8 38 EAST COAST EAGLES 15 15 105 PENNANT HILLS 7 6 48 SYDNEY UNIVERSITY 10 16 76 ST GEORGE 7 5 47 NORTH SHORE 23 13 151 CAMPBELLTOWN 12 11 83 Round 9 UNSW/ES 5 7 37 WESTERN SUBURBS 9 14 68 VOLLONGONG 6 8 44 EAST COAST EAGLES 22 16 148		1. The second	1000				10.00	
WOLLONGONG 22 13 145 BALMAIN DOCKERS 15 10 100 PENNANT HILLS 11 20 86 WESTERN SUBURBS 8 6 54 Round 8 BALMAIN DOCKERS 17 5 107 UNSWES 14 10 94 WESTERN SUBURBS 19 12 126 WOLLONGONG 5 8 38 EAST COAST EAGLES 15 15 105 PENNANT HILLS 7 6 48 SYDNEY UNIVERSITY 10 16 76 ST GEORGE 7 5 47 NORTH SHORE 23 13 151 CAMPBELLTOWN 12 11 83 Round 9 UNSWES 5 7 37 WESTERN SUBURBS 9 14 68 WOLLONGONG 6 8 44 EAST COAST EAGLES 22 16 148 ST GEORGE 12 6 78 BALMAIN DOCKERS 19 10 124			13	49	ST GEORGE	10		79
PENNANT HILLS 11 20 86 WESTERN SUBURBS 8 6 54 Round 8 BALMAIN DOCKERS 17 5 107 UNSWES 14 10 94 WESTERN SUBURBS 19 12 126 WOLLONGONG 5 8 38 EAST COAST EAGLES 15 15 105 PENNANT HILLS 7 6 48 SYDNEY UNIVERSITY 10 16 76 ST GEORGE 7 5 47 NORTH SHORE 23 13 151 CAMPBELLTOWN 12 11 83 Round 9 UNSWES 5 7 37 WESTERN SUBURBS 9 14 68 WOLLONGONG 6 8 44 EAST COAST EAGLES 22 16 148 ST GEORGE 12 6 78 BALMAIN DOCKERS 19 10 124 CAMPBELLTOWN 9 14 68 SYDNEY UNIVERSITY 19 18 132 PENNANT HILL		12	10	82	EAST COAST EAGLES	14	7	91
Round 8 BALMAIN DOCKERS 17 5 107 UNSWIES 14 10 94 WESTERN SUBURBS 19 12 126 WOLLONGONG 5 8 38 EAST COAST EAGLES 15 15 105 PENNANT HILLS 7 6 48 SYDNEY UNIVERSITY 10 16 76 ST GEORGE 7 5 47 NORTH SHORE 23 13 151 CAMPBELLTOWN 12 11 83 Round 9 UNSWES 5 7 37 WESTERN SUBURBS 9 14 68 WOLLONGONG 6 8 44 EAST COAST EAGLES 22 16 148 ST GEORGE 12 6 78 BALMAIN DOCKERS 19 10 124 CAMPBELLTOWN 9 14 68 SYDNEY UNIVERSITY 19 18 132 PENNANT HILLS 10 10 70 NORTH SHORE 5 12 42	WOLLONGONG	22	13	145		15	10	100
BALMAIN DOCKERS 17 5 107 UNSW/ES 14 10 94 WESTERN SUBURBS 19 12 126 WOLLONGONG 5 8 38 EAST COAST EAGLES 15 15 105 PENNANT HILLS 7 6 48 SYDNEY UNIVERSITY 10 16 76 ST GEORGE 7 5 47 NORTH SHORE 23 13 151 CAMPBELLTOWN 12 11 83 Round 9 UNSW/ES 5 7 37 WESTERN SUBURBS 9 14 68 WOLLONGONG 6 8 44 EAST COAST EAGLES 22 16 148 ST GEORGE 12 6 78 BALMAIN DOCKERS 19 10 124 CAMPBELLTOWN 9 14 68 SYDNEY UNIVERSITY 19 18 132 PENNANT HILLS 10 10 70 NORTH SHORE 5 12 42 Roun	PENNANT HILLS	11	20	86	WESTERN SUBURBS	8	6	54
BALMAIN DOCKERS 17 5 107 UNSW/ES 14 10 94 WESTERN SUBURBS 19 12 126 WOLLONGONG 5 8 38 EAST COAST EAGLES 15 15 105 PENNANT HILLS 7 6 48 SYDNEY UNIVERSITY 10 16 76 ST GEORGE 7 5 47 NORTH SHORE 23 13 151 CAMPBELLTOWN 12 11 83 Round 9 UNSW/ES 5 7 37 WESTERN SUBURBS 9 14 68 WOLLONGONG 6 8 44 EAST COAST EAGLES 22 16 148 ST GEORGE 12 6 78 BALMAIN DOCKERS 19 10 124 CAMPBELLTOWN 9 14 68 SYDNEY UNIVERSITY 19 18 132 PENNANT HILLS 10 10 70 NORTH SHORE 5 12 42 Roun								
WESTERN SUBURBS 19 12 126 WOLLONGONG 5 8 38 EAST COAST EAGLES 15 15 105 PENNANT HILLS 7 6 48 SYDNEY UNIVERSITY 10 16 76 ST GEORGE 7 5 47 NORTH SHORE 23 13 151 CAMPBELLTOWN 12 11 83 Round 9 UNSWIES 5 7 37 WESTERN SUBURBS 9 14 68 WOLLONGONG 6 8 44 EAST COAST EAGLES 22 16 148 ST GEORGE 12 6 78 BALMAIN DOCKERS 19 10 124 CAMPBELLTOWN 9 14 68 SYDNEY UNIVERSITY 19 18 132 PENNANT HILLS 10 10 70 NORTH SHORE 5 12 42 Round 10 C C EAST COAST EAGLES 17 15 117 ST GEORGE	and the second se	100	3.7	7753-1	00000000000	0.64	2223	100000
EAST COAST EAGLES 15 15 105 PENNANT HILLS 7 6 48 SYDNEY UNIVERSITY 10 16 76 ST GEORGE 7 5 47 NORTH SHORE 23 13 151 CAMPBELLTOWN 12 11 83 Round 9 UNSWIES 5 7 37 WESTERN SUBURBS 9 14 68 WOLLONGONG 6 8 44 EAST COAST EAGLES 22 16 148 ST GEORGE 12 6 78 BALMAIN DOCKERS 19 10 124 CAMPBELLTOWN 9 14 68 SYDNEY UNIVERSITY 19 18 132 PENNANT HILLS 10 10 70 NORTH SHORE 5 12 42 Round 10 C C EAST COAST EAGLES 17 15 117 ST GEORGE 7 5 47 WESTERN SUBURBS 15 12 102 WOLLONGONG	김 사람이 많은 것 같은 것이 아무렇게 안 다 있었다. 것 같은 것 같은 것 같이 나는 것							1.575
SYDNEY UNIVERSITY NORTH SHORE 10 16 76 ST GEORGE 7 5 47 NORTH SHORE 23 13 151 CAMPBELLTOWN 12 11 83 Round 9 UNSWIES 5 7 37 WESTERN SUBURBS 9 14 68 WOLLONGONG 6 8 44 EAST COAST EAGLES 22 16 148 ST GEORGE 12 6 78 BALMAIN DOCKERS 19 10 124 CAMPBELLTOWN 9 14 68 SYDNEY UNIVERSITY 19 18 132 PENNANT HILLS 10 10 70 NORTH SHORE 5 12 42 Round 10 C C Restern SUBURBS 15 12 102 UNSW/ES 9 8 62 EAST COAST EAGLES 17 15 117 ST GEORGE 7 5 47 WESTERN SUBURBS 15 12 102 WOLLONGONG 8	그는 것 같은 것 같은 것 같은 것 같은 것 같은 것 같은 것이 있는 것 같이 있다.							10000
NORTH SHORE 23 13 151 CAMPBELLTOWN 12 11 83 Round 9 UNSWES 5 7 37 WESTERN SUBURBS 9 14 68 WOLLONGONG 6 8 44 EAST COAST EAGLES 22 16 148 ST GEORGE 12 6 78 BALMAIN DOCKERS 19 10 124 CAMPBELLTOWN 9 14 68 SYDNEY UNIVERSITY 19 18 132 PENNANT HILLS 10 10 70 NORTH SHORE 5 12 42 Round 10 C C PENNANT HILLS 6 7 43 UNSW/ES 9 8 62 EAST COAST EAGLES 17 15 117 ST GEORGE 7 5 47 WESTERN SUBURBS 15 12 102 WOLLONGONG 8 8 56 NORTH SHORE 15 15 105		15	15	105	PENNANT HILLS		6	
Round 9 Western Suburbs 9 14 68 WOLLONGONG 6 8 44 EAST COAST EAGLES 22 16 148 ST GEORGE 12 6 78 BALMAIN DOCKERS 19 10 124 CAMPBELLTOWN 9 14 68 SYDNEY UNIVERSITY 19 18 132 PENNANT HILLS 10 10 70 NORTH SHORE 5 12 42 Round 10 CAMPBELLTOWN 8 9 57 PENNANT HILLS 6 7 43 UNSW/ES 9 8 62 EAST COAST EAGLES 17 15 117 ST GEORGE 7 5 47 WESTERN SUBURBS 15 12 102 WOLLONGONG 8 8 56 NORTH SHORE 15 15 105	SYDNEY UNIVERSITY	10	16	76	ST GEORGE	7	5	47
UNSWIES 5 7 37 WESTERN SUBURBS 9 14 68 WOLLONGONG 6 8 44 EAST COAST EAGLES 22 16 148 ST GEORGE 12 6 78 BALMAIN DOCKERS 19 10 124 CAMPBELLTOWN 9 14 68 SYDNEY UNIVERSITY 19 18 132 PENNANT HILLS 10 10 70 NORTH SHORE 5 12 42 Round 10 CAMPBELLTOWN 8 9 57 PENNANT HILLS 6 7 43 UNSW/ES 9 8 62 EAST COAST EAGLES 17 15 117 ST GEORGE 7 5 47 WESTERN SUBURBS 15 12 102 WOLLONGONG 8 8 56 NORTH SHORE 15 15 105	NORTH SHORE	23	13	151	CAMPBELLTOWN	12	11	83
UNSWIES 5 7 37 WESTERN SUBURBS 9 14 68 WOLLONGONG 6 8 44 EAST COAST EAGLES 22 16 148 ST GEORGE 12 6 78 BALMAIN DOCKERS 19 10 124 CAMPBELLTOWN 9 14 68 SYDNEY UNIVERSITY 19 18 132 PENNANT HILLS 10 10 70 NORTH SHORE 5 12 42 Round 10 CAMPBELLTOWN 8 9 57 PENNANT HILLS 6 7 43 UNSW/ES 9 8 62 EAST COAST EAGLES 17 15 117 ST GEORGE 7 5 47 WESTERN SUBURBS 15 12 102 WOLLONGONG 8 8 56 NORTH SHORE 15 15 105								
UNSWIES 5 7 37 WESTERN SUBURBS 9 14 68 WOLLONGONG 6 8 44 EAST COAST EAGLES 22 16 148 ST GEORGE 12 6 78 BALMAIN DOCKERS 19 10 124 CAMPBELLTOWN 9 14 68 SYDNEY UNIVERSITY 19 18 132 PENNANT HILLS 10 10 70 NORTH SHORE 5 12 42 Round 10 CAMPBELLTOWN 8 9 57 PENNANT HILLS 6 7 43 UNSW/ES 9 8 62 EAST COAST EAGLES 17 15 117 ST GEORGE 7 5 47 WESTERN SUBURBS 15 12 102 WOLLONGONG 8 8 56 NORTH SHORE 15 15 105	Round 9							
WOLLONGONG 6 8 44 EAST COAST EAGLES 22 16 148 ST GEORGE 12 6 78 BALMAIN DOCKERS 19 10 124 CAMPBELLTOWN 9 14 68 SYDNEY UNIVERSITY 19 18 132 PENNANT HILLS 10 10 70 NORTH SHORE 5 12 42 Round 10 CAMPBELLTOWN 8 9 57 PENNANT HILLS 6 7 43 UNSW/ES 9 8 62 EAST COAST EAGLES 17 15 117 ST GEORGE 7 5 47 WESTERN SUBURBS 15 12 102 WOLLONGONG 8 8 56 NORTH SHORE 15 15 105		5	7	37	WESTERN SUBURBS	9	14	68
ST GEORGE 12 6 78 BALMAIN DOCKERS 19 10 124 CAMPBELLTOWN 9 14 68 SYDNEY UNIVERSITY 19 18 132 PENNANT HILLS 10 10 70 NORTH SHORE 5 12 42 Round 10 CAMPBELLTOWN 8 9 57 PENNANT HILLS 6 7 43 UNSW/ES 9 8 62 EAST COAST EAGLES 17 15 117 ST GEORGE 7 5 47 WESTERN SUBURBS 15 12 102 WOLLONGONG 8 8 56 NORTH SHORE 15 15 105	영상 이 가지 않는 것 같은 것 같			T-1-1	이 이렇게 가지 않는 것 같아요. 지금 것이 가지 않는 것이 지지 않는 것이 있다.	1.		0.000
CAMPBELLTOWN 9 14 68 SYDNEY UNIVERSITY 19 18 132 PENNANT HILLS 10 10 70 NORTH SHORE 5 12 42 Round 10 CAMPBELLTOWN 8 9 57 PENNANT HILLS 6 7 43 UNSW/ES 9 8 62 EAST COAST EAGLES 17 15 117 ST GEORGE 7 5 47 WESTERN SUBURBS 15 12 102 WOLLONGONG 8 8 56 NORTH SHORE 15 15 105		200.000					1.00	1000000
PENNANT HILLS 10 10 70 NORTH SHORE 5 12 42 Round 10 CAMPBELLTOWN 8 9 57 PENNANT HILLS 6 7 43 UNSW/ES 9 8 62 EAST COAST EAGLES 17 15 117 ST GEORGE 7 5 47 WESTERN SUBURBS 15 12 102 WOLLONGONG 8 8 56 NORTH SHORE 15 15 105								
Round 10 PENNANT HILLS 6 7 43 UNSW/ES 9 8 62 EAST COAST EAGLES 17 15 117 ST GEORGE 7 5 47 WESTERN SUBURBS 15 12 102 WOLLONGONG 8 8 56 NORTH SHORE 15 15 105			0.000	1. L. T		- 3.T	1000	
CAMPBELLTOWN 8 9 57 PENNANT HILLS 6 7 43 UNSW/ES 9 8 62 EAST COAST EAGLES 17 15 117 ST GEORGE 7 5 47 WESTERN SUBURBS 15 12 102 WOLLONGONG 8 8 56 NORTH SHORE 15 15 105	- Entrant InLEG	10			NON TH SHORE	5	12	46
CAMPBELLTOWN 8 9 57 PENNANT HILLS 6 7 43 UNSW/ES 9 8 62 EAST COAST EAGLES 17 15 117 ST GEORGE 7 5 47 WESTERN SUBURBS 15 12 102 WOLLONGONG 8 8 56 NORTH SHORE 15 15 105	Round 10							
UNSWES 9 8 62 EAST COAST EAGLES 17 15 117 ST GEORGE 7 5 47 WESTERN SUBURBS 15 12 102 WOLLONGONG 8 8 56 NORTH SHORE 15 15 105		8	9	57	PENNANT HILLS	6	7	43
ST GEORGE 7 5 47 WESTERN SUBURBS 15 12 102 WOLLONGONG 8 8 56 NORTH SHORE 15 15 105								
WOLLONGONG 8 8 56 NORTH SHORE 15 15 105								
		1.158			이 나는 아님, 것은 것은 것은 것을 가지 않는 것이 것을 가지 않는 것이 없다. 가지 않는 것은 것은 것을 하는 것은 것을 하는 것을 수 있다. 것은 것은 것은 것은 것이 없는 것이 없는 것이 없다. 것이 없는 것이 없 않이			
DALMAIN DOUKERS 6 2 30			1.2.2.1				1.1.1.1.1.1	
	STORET UNIVERSIT	20	12	102	DALIMAIN DOOKERS	0	2	50

Round 11							
NORTH SHORE	14	21	105	UNSW/ES	8	7	55
PENNANT HILLS	14	9	93	WOLLONGONG	13	7	85
EAST COAST EAGLES	18	14	122	ST GEORGE	4	8	32
WESTERN SUBURBS	10	10	70	SYDNEY UNIVERSITY	12	8	80
BALMAIN DOCKERS	13	11	89	CAMPBELLTOWN	9	12	66
Round 12 ST GEORGE	7	5	47	NORTH SHORE	13	9	87
BALMAIN DOCKERS	3	10	28	WESTERN SUBURBS	17	23	125
WOLLONGONG	20	16	136	CAMPBELLTOWN	4	8	32
UNSW/ES	8	10	58	PENNANT HILLS	9	15	69
SYDNEY UNIVERSITY	16	19	115	EAST COAST EAGLES	12	5	77
	100	100	2020		202	÷0	
Round 13			1122/071		1.0270	-92-93	
NORTH SHORE	14	10	94	SYDNEY UNIVERSITY	24	10	154
PENNANT HILLS	21	11	137	ST GEORGE	12	7	79
WOLLONGONG	5	16	46	UNSW/ES	23	10	148
CAMPBELLTOWN	1	4	10	WESTERN SUBURBS	26	15	171
EAST COAST EAGLES	17	19	121	BALMAIN DOCKERS	7	2	44
Round 14							
BALMAIN DOCKERS	9	9	63	NORTH SHORE	14	10	94
UNSW/ES	14	14	98	CAMPBELLTOWN	11	10	76
SYDNEY UNIVERSITY	16	12	108	PENNANT HILLS	7	13	55
WESTERN SUBURBS	15	13	103	EAST COAST EAGLES	8	12	60
ST GEORGE	12	12	84	WOLLONGONG	11	10	76
Round 15 WESTERN SUBURBS	0	9	63	PENNANT HILLS	6	6	42
	9	7	63 67		10	14	74
ST GEORGE	10	17		CAMPBELLTOWN	3	9	27
EAST COAST EAGLES	10		77	NORTH SHORE UNSW/ES	11	12	78
SYDNEY UNIVERSITY BALMAIN DOCKERS	16	16 11	112 83	WOLLONGONG	10	11	71
BALMAIN DUCKERS	12		03	WOLLONGONG	10		0
Round 16							
WOLLONGONG	7	6	48	SYDNEY UNIVERSITY	12	11	83
CAMPBELLTOWN	2	3	15	EAST COAST EAGLES	21	19	145
UNSW/ES	8	8	56	ST GEORGE	12	12	84
NORTH SHORE	8	14	62	WESTERN SUBURBS	15	13	103
PENNANT HILLS	12	16	88	BALMAIN DOCKERS	7	9	51
Round 17							
NORTH SHORE	22	14	146	PENNANT HILLS	15	10	100
WESTERN SUBURBS	19	14	128	UNSW/ES	12	5	77
EAST COAST EAGLES	33	33	231	WOLLONGONG	8	7	55
SYDNEY UNIVERSITY	32	23	215	CAMPBELLTOWN	8	5	53
BALMAIN DOCKERS	15	12	102	ST GEORGE	10	6	66
Round 18				CUDNEY UNITED TO	47		
ST GEORGE	3	6	24	SYDNEY UNIVERSITY	17	15	117
UNSW/ES	14	10	94	BALMAIN DOCKERS	18	16	124
PENNANT HILLS	15	14	104	EAST COAST EAGLES	12	5	77
CAMPBELLTOWN	6	5	41	NORTH SHORE	28	12	180
WOLLONGONG	6	7	43	WESTERN SUBURBS	17	6	108

DIVISION ONE

Round 1							
NORTH SHORE	17	17	119	WOLLONGONG	3	5	23
EAST COAST EAGLES	17	18	120	UNSW/ES	5	7	37
MANLY-WARRINGAH	11	8	74	SYDNEY UNIVERSITY	10	6	66
WESTERN SUBURBS PENNANT HILLS	11	10	76 25	MACQUARIE UNIVERSITY UTS	6 13	7	43 97
PENNANTHIELS	3	10	25	013	13	19	
Round 2							
UNSW/ES	4	10	34	NORTH SHORE	14	15	99
SYDNEY UNIVERSITY	21	11	137	WESTERN SUBURBS	5	6	36
UTS	7	8	50	MANLY-WARRINGAH	9	14	68
WOLLONGONG	11	4	70	PENNANT HILLS	10	12	72
MACQUARIE UNIVERSITY	9	11	65	EAST COAST EAGLES	6	7	43
Round 3							
PENNANT HILLS	16	6	102	UNSW/ES	6	8	44
NORTH SHORE	12	7	79	MACQUARIE UNIVERSITY	12	8	80
WESTERN SUBURBS	3	5	23	MANLY-WARRINGAH	20	18	138
UTS	20	14	134	WOLLONGONG	3	3	21
SYDNEY UNIVERSITY	11	6	72	EAST COAST EAGLES	3	7	25
Round 4							
SYDNEY UNIVERSITY	12	8	80	NORTH SHORE	9	7	61
UNSW/ES	10	10	70	WOLLONGONG	14	3	87
MANLY-WARRINGAH	9	11	65	EAST COAST EAGLES	7	3	45
MACQUARIE UNIVERSITY WESTERN SUBURBS	15	17	107	PENNANT HILLS	5	3	33
WESTERN SUBURBS	3	4	22	UTS	16	13	109
Round 5	3.5	0.22	122		32-3	2003	2035
PENNANT HILLS	4	7	31	SYDNEY UNIVERSITY	13	12	90
NORTH SHORE	8	7	55	MANLY-WARRINGAH	13	8	86
UTS EAST COAST EAGLES	12	15 12	87 114	UNSW/ES WESTERN SUBURBS	4	3	27 34
WOLLONGONG	8	7	55	MACQUARIE UNIVERSITY	18	10	118
	Ψ.	0.1					
Round 6		307					
SYDNEY UNIVERSITY MANLY-WARRINGAH	12	14 11	86	WOLLONGONG	9 4	6	60
MACQUARIE UNIVERSITY	16 14	14	107 98	PENNANT HILLS UNSW/ES	4	29	26 33
EAST COAST EAGLES	4	5	29	UTS	9	14	68
WESTERN SUBURBS							-
WESTERN SUBURBS	9	7	61	NORTH SHORE	10	10	70
Round 7							
UNSW/ES	2	5	17	SYDNEY UNIVERSITY	3	8	26
NORTH SHORE	15	7	97	EAST COAST EAGLES	5	6	36
UTS	11	9	75	MACQUARIE UNIVERSITY	8	8	56
WOLLONGONG	10	9	69	MANLY-WARRINGAH	16	16	112
PENNANT HILLS	17	8	110	WESTERN SUBURBS	7	3	45
Round 8							
WESTERN SUBURBS	10	11	71	WOLLONGONG	6	9	45
EAST COAST EAGLES	10	5	65	PENNANT HILLS	7	12	54
NORTH SHORE	4 7	5	29	UTS	15	16	106
SYDNEY UNIVERSITY MANLY-WARRINGAH	19	3 13	45	MACQUARIE UNIVERSITY UNSW/ES	14 5	10 5	94 35
Round 9 UTS	4	8	32	SYDNEY UNIVERSITY	7	6	48
MACQUARIE UNIVERSITY	7	16	58	MANLY-WARRINGAH	12	8	80
UNSW/ES	9	11	65	WESTERN SUBURBS	7	9	51
WOLLONGONG	16	6	102	EAST COAST EAGLES	10	11	71
PENNANT HILLS	4	4	28	NORTH SHORE	9	14	68
Round 10							
Round 10 UNSW/ES	8	6	54	EAST COAST EAGLES	9	6	60
	8 16	6 9	54 105	EAST COAST EAGLES PENNANT HILLS	9	6 5	60 29
UNSW/ES							
UNSW/ES UTS	16	9	105	PENNANT HILLS	4	5	29

Round 11							
NORTH SHORE	15	13	103	UNSW/ES	6	5	41
PENNANT HILLS	16	11	107	WOLLONGONG	4	4	28
EAST COAST EAGLES	5	2	32	MACQUARIE UNIVERSITY	15	17	107
MANLY-WARRINGAH	5	9	39	UTS	9	6	60
WESTERN SUBURBS	õ	2	2	SYDNEY UNIVERSITY	15	12	102
WEDTENN SODONDO	v	*	-	STERET BRITERSTIT	10		102
Round 12							
WOLLONGONG	0	3	3	UTS	19	12	126
UNSW/ES	9	8	62	PENNANT HILLS	11	13	79
SYDNEY UNIVERSITY	11	10	76	EAST COAST EAGLES	2	7	19
MANLY-WARRINGAH	7	7	49	WESTERN SUBURBS	9	5	59
MACQUARIE UNIVERSITY	10	11	71	NORTH SHORE	9	8	62
Round 13							
UTS	20	16	136	WESTERN SUBURBS	0	3	3
NORTH SHORE	10	9	69	SYDNEY UNIVERSITY	6	12	48
PENNANT HILLS	4	6	30	MACQUARIE UNIVERSITY	13	7	85
WOLLONGONG	7	1	43	UNSW/ES	19	9	123
EAST COAST EAGLES	8	3	51	MANLY-WARRINGAH	15	12	102
Round 14							
UNSW/ES	4	5	29	UTS	15	18	108
MANLY-WARRINGAH	6	8	44	NORTH SHORE	11	6	72
MACQUARIE UNIVERSITY				WOLLONGONG		FEIT	
SYDNEY UNIVERSITY	13	8	86	PENNANT HILLS	3	8	26
WESTERN SUBURBS	10	7	67	EAST COAST EAGLES	4	7	31
Devend 45							
Round 15 WESTERN SUBURBS		11	59	PENNANT HILLS	13	10	88
	8						63
EAST COAST EAGLES	7	5	47	NORTH SHORE	9	9	
SYDNEY UNIVERSITY	22	19	151	UNSW/ES	1	3	9
MANLY-WARRINGAH	11 5	13	79	WOLLONGONG	11	3 10	45 76
MACQUARIE UNIVERSITY	5	Ð	35	UTS	11	10	/0
Round 16	2	ġ.	10	ANDREY UNIVEDRITY	10		128
WOLLONGONG	2	4	16	SYDNEY UNIVERSITY	19	14	
UNSW/ES	0.850 Trit	100	28	MACQUARIE UNIVERSITY	21	22	148
UTS	24	9	153	EAST COAST EAGLES	3	1	19
NORTH SHORE PENNANT HILLS	8	11 6	59 54	WESTERN SUBURBS MANLY-WARRINGAH	6 13	15 7	51 85
Round 17			1.44	DEMONSTRUM CONTRACTOR			
NORTH SHORE		13		PENNANT HILLS	13	11	89
WESTERN SUBURBS		7		UNSW/ES		8	
EAST COAST EAGLES	13	10	88	WOLLONGONG	10	7	67
MANLY-WARRINGAH	11	13	79	MACQUARIE UNIVERSITY	6	4	40
SYDNEY UNIVERSITY	8	10	58	UTS	10	6	66
Round 18							
UNSW/ES	5	5	35	MANLY-WARRINGAH	16	12	108
PENNANT HILLS	10	9	69	EAST COAST EAGLES	5	3	33
MACQUARIE UNIVERSITY	8	9	57	SYDNEY UNIVERSITY	3	13	31
UTS	11	10	76	NORTH SHORE	8	5	53
WOLLONGONG	6	6	42	WESTERN SUBURBS	4	11	35

UNDER 18 PREMIER CUP

922200000252							
Round 1 NORTH SHORE				WOLLONGONG	FOR	FEIT	
ST IGNATIUS, RIVERVIEW	9	6	60	UNSW/ES	10	10	70
PENNANT HILLS	28	28	196	CAMPBELLTOWN	2	0	12
WESTERN SUBURBS	7	9	51	ST GEORGE	10	16	76
EAST COAST EAGLES				BYE			
SYDNEY UNIVERSITY				BYE			
Round 2							
ST GEORGE	15	11	101	EAST COAST EAGLES	13	4	82
UNSW/ES	6	3	39	NORTH SHORE	17	12	114
WOLLONGONG SYDNEY UNIVERSITY	18	67	114	PENNANT HILLS WESTERN SUBURBS	11	5	71 20
ST IGNATIUS, RIVERVIEW	20	'	12/	BYE	4	•	20
CAMPBELLTOWN				BYE			
Round 3 CAMPBELLTOWN	1	1	7	WOLLONGONG	16	13	109
UNSW/ES	6	6	42	PENNANT HILLS	22	13	145
EAST COAST EAGLES	15	11	101	ST IGNATIUS, RIVERVIEW	4	9	33
SYDNEY UNIVERSITY				BYE			
WESTERN SUBURBS				BYE			
NORTH SHORE ST GEORGE				BYE			
01 0201102				5.5			
Round 4 SYDNEY UNIVERSITY	11	5	71	NORTH SHORE	11	8	74
ST GEORGE	11	2	68	PENNANT HILLS	14	11	95
UNSW/ES	11	7	73	ST IGNATIUS, RIVERVIEW	16	15	111
WESTERN SUBURBS	16	15	111	CAMPBELLTOWN	3	5	23
EAST COAST EAGLES				BYE			
WOLLONGONG				BYE			
Round 5							
PENNANT HILLS	11	13	79	SYDNEY UNIVERSITY	7	10	52
CAMPBELLTOWN ST IGNATIUS, RIVERVIEW	4	3	27 83	UNSW/ES WESTERN SUBURBS	18	14	122 54
WOLLONGONG	8	5	53	ST GEORGE	18	14	122
EAST COAST EAGLES				BYE			
NORTH SHORE				BYE			
Round 6							
EAST COAST EAGLES				CAMPBELLTOWN	FOR	FEIT	
SYDNEY UNIVERSITY	21	18		WOLLONGONG	5	11	41
ST GEORGE WESTERN SUBURBS	14	6 5	90 41	ST IGNATIUS, RIVERVIEW NORTH SHORE	12 21	8	80 138
PENNANT HILLS	0	5		BYE		12	130
UNSW/ES				BYE			
Round 7							
CAMPBELLTOWN	2	2	14	ST IGNATIUS, RIVERVIEW	28	18	186
UNSW/ES	2	7	19	SYDNEY UNIVERSITY	10	18	78
NORTH SHORE	8	12	60	EAST COAST EAGLES	8	5	53
PENNANT HILLS WOLLONGONG	13	16	94	WESTERN SUBURBS BYE	0	0	36
ST GEORGE				BYE			
Round 8							
UNSW/ES				CAMPBELLTOWN	FOF	REIT	
EAST COAST EAGLES	13	8	86	PENNANT HILLS	8	6	54
ST IGNATIUS, RIVERVIEW	5	10	40	NORTH SHORE	5	8	38
WESTERN SUBURBS SYDNEY UNIVERSITY	11	11 12	77	WOLLONGONG ST GEORGE	8	7	55 57
		14			9		
Round 9 CAMPBELLTOWN	2	1	13	SYDNEY UNIVERSITY	14	16	100
PENNANT HILLS	5	9	39	NORTH SHORE	9	10	64
UNSW/ES	8	11	59	WESTERN SUBURBS	13	10	88
WOLLONGONG	5	3	33	EAST COAST EAGLES	17	21	123
ST GEORGE				BYE			
ST IGNATIUS, RIVERVIEW				BYE			

Round 10							
SYDNEY UNIVERSITY	8	17	65	ST IGNATIUS, RIVERVIEW	7	9	51
CAMPBELLTOWN				PENNANT HILLS		RFEIT	
ST GEORGE UNSW/ES	14	10	89	WESTERN SUBURBS	6 14	8	44 95
WOLLONGONG	8	11	59	EAST COAST EAGLES NORTH SHORE	13	13	95
TTOLEO TTO	5			Horring Horright			
Round 11	24		425	INCLUES			
NORTH SHORE EAST COAST EAGLES	21	9	135	UNSW/ES ST GEORGE	8	3	51 59
ST IGNATIUS, RIVERVIEW	10			CAMPBELLTOWN	1.77	REIT	
WESTERN SUBURBS	6	7	43	SYDNEY UNIVERSITY	21	12	138
PENNANT HILLS WOLLONGONG				BYE			
WOLLONGONG				BYE			
Round 12							
PENNANT HILLS	9	11 8	65 68	UNSW/ES	2	6	18
WOLLONGONG ST GEORGE	10	18	54	CAMPBELLTOWN NORTH SHORE	8	34	21
WESTERN SUBURBS	11	9	75	ST IGNATIUS, RIVERVIEW	9	4	58
SYDNEY UNIVERSITY	10	6	66	EAST COAST EAGLES	14	11	95
Round 13							
PENNANT HILLS	8	з	51	ST GEORGE	7	10	52
WOLLONGONG	8	6	54	UNSW/ES	9	10	64
ST IGNATIUS, RIVERVIEW NORTH SHORE	1	3	9	EAST COAST EAGLES	23	10	148
WESTERN SUBURBS				BYE BYE			
SYDNEY UNIVERSITY				BYE			
CAMPBELLTOWN				BYE			
Round 14							
SYDNEY UNIVERSITY	16	7	103	PENNANT HILLS	6	6	42
NORTH SHORE		100		CAMPBELLTOWN		FEIT	
ST GEORGE WESTERN SUBURBS	20	10	130	WOLLONGONG EAST COAST EAGLES	15	3	15
UNSW/ES	<i>K</i> .)			BYE	15		101
ST IGNATIUS, RIVERVIEW				BYE			
MAKE UP ROUND							
CAMPBELLTOWN	6	6	42	WESTERN SUBURBS	10	10	70
ST GEORGE	11	12	78	ST IGNATIUS, RIVERVIEW	9	5	59
UNSW/ES NORTH-SHORE	7	5	47	WOLLONGONG	15	11	101 113
EAST COAST EAGLES	11	11	82	PENNANT HILLS SYDNEY UNIVERSITY	18 9	7	61
	3.3				0700	<i>.</i>	
Round 15 EAST COAST EAGLES	9	6	64	NORTH SHORE	12	7	79
SYDNEY UNIVERSITY	1	õ	6	UNSW/ES	4		27
BALMAIN DOCKERS				WOLLONGONG	WAS	SHOU	IT
ST GEORGE				CAMPBELLTOWN	WAS	SHOU	IT
PENNANT HILLS WESTERN SUBURBS				BYE			
Round 16 UNSW/ES			60	ST GEORGE			00
CAMPBELLTOWN	8	11	59 13	EAST COAST EAGLES	14	14	98 124
WOLLONGONG	6	2	38	SYDNEY UNIVERSITY	16	10	106
NORTH SHORE	12	12	84	WESTERN SUBURBS	7	7	49
PENNANT HILLS	7	9	51	ST IGNATIUS, RIVERVIEW	17	10	112
Round 17							
EAST COAST EAGLES	23	16	154	WOLLONGONG	1	3	9
NORTH SHORE WESTERN SUBURBS	13 11	15	93 80	ST GEORGE UNSW/ES	5	8	38 31
SYDNEY UNIVERSITY				CAMPBELLTOWN		FEIT	
ST IGNATIUS, RIVERVIEW	7	5	47	PENNANT HILLS	14	9	93
Round 18							
PENNANT HILLS	5	10	40	EAST COAST EAGLES	5	13	43
ST GEORGE	7	4	46	SYDNEY UNIVERSITY	13	13	91
NORTH SHORE WOLLONGONG	20	8	128	ST IGNATIUS, RIVERVIEW WESTERN SUBURBS	5	3	33 59
UNSW/ES	0	0		BYE		3	00
CAMPBELLTOWN				BYE			

DIVISION TWO

Round 1							
BALMAIN DOCKERS	7	5	47	UTS	23	11	149
MANLY-WARRINGAH	6	12	48	SYDNEY UNIVERSITY	15	7	97
NOR-WEST	24	10	154	CAMDEN	10	10	70
UNSW/ES	15	4	94	HOLROYD-PARRAMATTA	17	7	109
SOUTHERN POWER	20	11	131	ST GEORGE	2	5	17
Round 2							
ST GEORGE	7	7	49	SYDNEY UNIVERSITY	10	9	69
UTS	15	11	101	MANLY-WARRINGAH	8	7	55
CAMDEN	15	13	103	BALMAIN DOCKERS	3	3	21
HOLROYD-PARRAMATTA	13	10	88	NOR-WEST	9	12	66
SOUTHERN POWER	16	14	110	UNSW/ES	6	4	40
Round 3							
UTS	12	16	88	HOLROYD-PARRAMATTA	12	8	80
CAMDEN	8	8	56	UNSW/ES	6	10	46
MANLY-WARRINGAH	12	7	79	ST GEORGE	9	8	62
NOR-WEST	20	10	130	BALMAIN DOCKERS	4	6	30
SYDNEY UNIVERSITY	10	5	65	SOUTHERN POWER	13	11	89
Round 4							
BALMAIN DOCKERS	8	7	55	SOUTHERN POWER	16	10	106
MANLY-WARRINGAH	12	13	85	NOR-WEST	11	4	70
ST GEORGE	7	4	46	UTS	14	12	96
HOLROYD-PARRAMATTA	21	15	141	CAMDEN	3	2	20
UNSW/ES	9	8	62	SYDNEY UNIVERSITY	11	14	80
P							
Round 5				MANU VINA DDINGAU			0.2
BALMAIN DOCKERS	15 18	4	94 140	MANLY-WARRINGAH UNSW/ES	14	9	93 33
UTS CAMDEN	18	32	57	SYDNEY UNIVERSITY	14	17	101
HOLROYD-PARRAMATTA	18	8	116	ST GEORGE	7	9	51
SOUTHERN POWER	18	21	129	NOR-WEST	5	5	35
Round 6							
Round 6 BALMAIN DOCKERS	12	7	79	HOLROYD-PARRAMATTA	16	13	109
MANLY-WARRINGAH	2	1	13	SOUTHERN POWER	22	12	144
NOR-WEST	11	5	71	SYDNEY UNIVERSITY	7	12	54
ST GEORGE	22	10	142	UNSW/ES	7	5	47
UTS ,	15	17	107	CAMDEN	3	3	21
Round 7	0223	222	0222		32.0	2	223
UTS	12	14	86	NOR-WEST	8	5	53
CAMDEN		6		ST GEORGE	9	16	
HOLROYD-PARRAMATTA	9	10	64	SOUTHERN POWER	12	11	83
SYDNEY UNIVERSITY	10	9	69	BALMAIN DOCKERS	11	8	74 34
UNSW/ES	6	9	45	MANLY-WARRINGAH	5	4	34
Round 8							
BALMAIN DOCKERS	15	13	103	UNSW/ES	9	6	60
NOR-WEST	12	9	81	HOLROYD-PARRAMATTA	14	11	95
SOUTHERN POWER	12	16	88	UTS	5	3	33
SYDNEY UNIVERSITY	7	9	51	ST GEORGE	3	13	31
MANLY-WARRINGAH	11	10	76	CAMDEN	7	11	53
Round 9							
UTS	9	15	69	SYDNEY UNIVERSITY	2	6	18
UNSW/ES	5	5	35	NOR-WEST	20	17	137
ST GEORGE	7	14	56	BALMAIN DOCKERS	7	8	50
CAMDEN	3	5	23	SOUTHERN POWER	23	15	153
HOLROYD-PARRAMATTA	15	12		MANLY-WARRINGAH	7	3	45
Pound 10							
Round 10 ST GEORGE	15	12	102	MANLY-WARRINGAH	6	4	40
UTS	13	15	93	BALMAIN DOCKERS	6	8	44
CAMDEN	4	7	31	NOR-WEST	10	14	74
SYDNEY UNIVERSITY	11	8	74	HOLROYD-PARRAMATTA	10	9	69
UNSW/ES	5	8	38	SOUTHERN POWER	26	18	174

Round 11							
MANLY-WARRINGAH	4	15	39	UTS	14	11	95
NOR-WEST	20	5	125	ST GEORGE	7	9	51
HOLROYD-PARRAMATTA	28	16	184	UNSW/ES	5	4	34
SOUTHERN POWER	23	15	153	SYDNEY UNIVERSITY	õ	4	4
· 제품 전체 · · · · · · · · · · · · · · · · · ·		100			6	14	
BALMAIN DOCKERS	10	11	71	CAMDEN	0	14	50
Round 12				10.00	6225	893	- 22
UNSW/ES	6	3	39	UTS	22	12	144
ST GEORGE	9	11	65	HOLROYD-PARRAMATTA	13	12	90
MANLY-WARRINGAH	5	7	37	BALMAIN DOCKERS	13	9	87
NOR-WEST	9	12	66	SOUTHERN POWER	15	6	96
SYDNEY UNIVERSITY	3	13	31	CAMDEN	7	6	48
Round 13							
UTS	20	13	133	ST GEORGE	4	6	30
CAMDEN	10	5	65	HOLROYD-PARRAMATTA	11	9	75
NOR-WEST	15	7	97	MANLY-WARRINGAH	6	6	42
SYDNEY UNIVERSITY	18	A 12-20		UNSW/ES	4	3	27
		13	121		4	0	
SOUTHERN POWER	32	17	209	BALMAIN DOCKERS	0	0	0
Round 14							
BALMAIN DOCKERS	6	11	47	NOR-WEST	18	10	118
SYDNEY UNIVERSITY	17	13	115	MANLY-WARRINGAH	5	3	33
HOLROYD-PARRAMATTA	2	7	19	UTS	16	8	104
ST GEORGE	4	1	25	SOUTHERN POWER	20	18	138
UNSW/ES	11	9	75	CAMDEN	11	12	78
Round 15							
MANLY-WARRINGAH	7	11	53	UNSW/ES	8	6	54
NOR-WEST	3	6	24	UTS	8	6	54
SOUTHERN POWER	16	14	110	HOLROYD-PARRAMATTA	5	2	32
	10	14	110	승규가 잘 많은 것 같아요. 것 같아요. 것 같아요. 한 것 같아요. 것 같아요. 것 같아요. 것 같아요.	1.0.0		10.00
ST GEORGE				CAMDEN		SHO	
BALMAIN DOCKERS				SYDNEY UNIVERSITY	WA	SHO	UI
Downed 40							
Round 16 UNSW/ES	6	9	45	ST GEORGE	18	11	119
UTS	11	10	76	SOUTHERN POWER	10	6	66
CAMDEN	8	6	54	MANLY-WARRINGAH	13	11	89
	2.55.0	6	66	BALMAIN DOCKERS	5	11	41
HOLROYD-PARRAMATTA SYDNEY UNIVERSITY	10 12	7	79	NOR-WEST	7	7	49
Round 17	2.21				28	-	
MANLY-WARRINGAH	14	9	93	HOLROYD-PARRAMATTA	13	7	85
NOR-WEST	19	13	127	UNSW/ES	6	5	41
SYDNEY UNIVERSITY	8	9	57	UTS	12	10	82
SOUTHERN POWER	18		127	CAMDEN	2	4	16
BALMAIN DOCKERS	6	9	45	ST GEORGE	12	5	77
Round 18							
UNSW/ES	8	8	56	BALMAIN DOCKERS	13	15	93
ST GEORGE	8	7	55	NOR-WEST	8	9	57
CAMDEN	4	6	30	UTS	16	12	108
HOLROYD-PARRAMATTA	8	4	52	SYDNEY UNIVERSITY	5	14	44
SOUTHERN POWER	10	12	72	MANLY-WARRINGAH	7	4	46

DIVISION THREE

Round 1							
EAST COAST EAGLES	22	14	146	HOLROYD-PARRAMATTA	1	3	9
SOUTHERN POWER	4	14	38	MACQUARIE UNIVERSITY	8	7	55
PENRITH	16	13	109	SYDNEY UNIVERSITY	5	7	37
MOOREBANK SPORTS PENNANT HILLS	12	13	85 49	UTS CAMPBELLTOWN	5 18	5	35
PENNANI HILLS	1	1	49	CAMPBELLIOWN	10	.9	-116
Round 2							
UTS	10	16	76	PENNANT HILLS	5	11	41
CAMPBELLTOWN	3	1	19	PENRITH	19	11	125
HOLROYD-PARRAMATTA	1	2	8	MOOREBANK SPORTS	16	22	118
SOUTHERN POWER	10	8	68	EAST COAST EAGLES	6	12	48
MACQUARIE UNIVERSITY	13	11	89	SYDNEY UNIVERSITY	4	3	27
Round 3 UTS	17	21	123	HOLROYD-PARRAMATTA	4	7	31
PENNANT HILLS	6	8	44	MOOREBANK SPORTS	16	13	109
CAMPBELLTOWN	12	4	76	MACQUARIE UNIVERSITY	11	8	74
SYDNEY UNIVERSITY	8	8	56	SOUTHERN POWER	10	6	66
PENRITH	13	10	88	EAST COAST EAGLES	9	3	57
Round 4							
HOLROYD-PARRAMATTA	11	10	76	CAMPBELLTOWN	10	2	62
PENNANT HILLS	8	11	59	SYDNEY UNIVERSITY	0	0	0
MACQUARIE UNIVERSITY	13	.7	85	PENRITH	10	11	71
MOOREBANK SPORTS EAST COAST EAGLES	9 10	17	71 67	SOUTHERN POWER UTS	4	1	25 49
EAST COAST EAGLES	10	1	0/	015	1	1	49
Round 5							
UTS	17	13	115	PENRITH	8	11	59
HOLROYD-PARRAMATTA	4	7	31	MACQUARIE UNIVERSITY	14	19	103
MOOREBANK SPORTS	9	14	68	EAST COAST EAGLES	15	10	100
CAMPBELLTOWN	7	4	46	SYDNEY UNIVERSITY	11	8	74
SOUTHERN POWER	19	17	131	PENNANT HILLS	3	4	22
B							
Round 6 EAST COAST EAGLES	10	8	68	CAMPBELLTOWN	12	9	81
PENNANT HILLS	10	5	59	HOLROYD-PARRAMATTA	12	7	97
PENRITH	20	14	134	SOUTHERN POWER	8	6	54
SYDNEY UNIVERSITY	1	10	16	MOOREBANK SPORTS	19	12	126
MACQUARIE UNIVERSITY	9	7	61	UTS	13	14	92
Round 7							
CAMPBELLTOWN	1	3	9	UTS	20	9	129
HOLROYD-PARRAMATTA	7	5	47	SOUTHERN POWER	11	9	75
MOOREBANK SPORTS PENNANT HILLS	11	22	88	MACQUARIE UNIVERSITY PENRITH	4	2	26
SYDNEY UNIVERSITY	2	5	17 59	EAST COAST EAGLES	18	20	128
STUNET UNIVERSITY	9	9	29	EAST COAST EAGLES	10	ੋ	112
Round 8							
SOUTHERN POWER	11	5	71	UTS	6	11	47
EAST COAST EAGLES	9	9	63	PENNANT HILLS	6	9	45
MOOREBANK SPORTS	16	18	114	HOLROYD-PARRAMATTA	3	4	22
PENRITH	18	15	123	CAMPBELLTOWN	6	4	40
SYDNEY UNIVERSITY	6	10	46	MACQUARIE UNIVERSITY	13	12	90
Round 9							
Round 9 UTS	11	10	76	SYDNEY UNIVERSITY	6	6	42
HOLROYD-PARRAMATTA	7	6	48	EAST COAST EAGLES	16	8	104
MACQUARIE UNIVERSITY	12	21	93	PENNANT HILLS	5	3	33
CAMPBELLTOWN	4	2	26	SOUTHERN POWER	17	15	117
PENRITH	6	5	41	MOOREBANK SPORTS	13	7	85
		070		いいた はっぷう やくちょう きんてんてい	10.25	171	1000
Round 10							
UTS	9	9	63	MOOREBANK SPORTS	17	9	111
CAMPBELLTOWN	12	14	86	PENNANT HILLS	5	10	40
SYDNEY UNIVERSITY	10	21	81	HOLROYD-PARRAMATTA	8	4	52
MACQUARIE UNIVERSITY	4	9	33	SOUTHERN POWER	16	16	112
EAST COAST EAGLES	5	4	34	PENRITH	12	7	79

Round 11 PENNANT HILLS	2	4	16	UTS	8	17	65
EAST COAST EAGLES	8	9	57	MACQUARIE UNIVERSITY	13	11	89
HOLROYD-PARRAMATTA	4	3	27	PENRITH	15	21	111
SOUTHERN POWER	10	13	73	SYDNEY UNIVERSITY	8	3	51
MOOREBANK SPORTS	21	12	138	CAMPBELLTOWN	3	9	27
Round 12							
EAST COAST EAGLES	10	6	66	MOOREBANK SPORTS	5	12	42
PENNANT HILLS	2	4	16	SOUTHERN POWER	17	19	121
SYDNEY UNIVERSITY	15	17	107	CAMPBELLTOWN	10	3	63
MACQUARIE UNIVERSITY	17	10	112	HOLROYD-PARRAMATTA	5	7	37
PENRITH	9	9	63	UTS	9	14	68
Round 13							
UTS	21	17	143	EAST COAST EAGLES	3	2	20
CAMPBELLTOWN	12	10	82	HOLROYD-PARRAMATTA	10	6	66
SYDNEY UNIVERSITY	18	20	128	PENNANT HILLS	6	9	45
SOUTHERN POWER PENRITH	7	4	46	MOOREBANK SPORTS	19	13	127
FERRIT	19	15	125	MACQUARIE UNIVERSITY	1	5	4/
Round 14							
HOLROYD-PARRAMATTA	1	2	8	UTS	22	18	150
MACQUARIE UNIVERSITY	22	16	148	CAMPBELLTOWN	2	4	16
EAST COAST EAGLES MOOREBANK SPORTS	11	10	76 99	SOUTHERN POWER SYDNEY UNIVERSITY	12	11	83
PENRITH	15 18	25	133	PENNANT HILLS	5	2	32
FEARIN	10	20	133	PENNANT HILLS	2	2	10
Round 15		-				1	
SOUTHERN POWER MOOREBANK SPORTS	22	30	162	HOLROYD-PARRAMATTA PENRITH	3 10	1	19
PENNANT HILLS	10	0	60	MACQUARIE UNIVERSITY	6	7	66 43
EAST COAST EAGLES	2	8	20	SYDNEY UNIVERSITY	8	10	43
UTS	15	13	103	CAMPBELLTOWN	2	3	15
Round 16							
UTS	13	13	91	SOUTHERN POWER	7	8	50
CAMPBELLTOWN	8	9	57	EAST COAST EAGLES	5	13	43
HOLROYD-PARRAMATTA	5	3	33	PENNANT HILLS	10	11	71
MACQUARIE UNIVERSITY	6	7	43	MOOREBANK SPORTS	10	12	72
SYDNEY UNIVERSITY	11	11	77	PENRITH	16	8	104
Round 17							
SYDNEY UNIVERSITY	5	6	36	UTS	14	14	98
SOUTHERN POWER				CAMPBELLTOWN	FOR	RFEIT	r
MOOREBANK SPORTS	17	20	122	PENNANT HILLS	4	4	28
PENRITH	25	16	166	HOLROYD-PARRAMATTA	0	2	2
MACQUARIE UNIVERSITY	16	14	110	EAST COAST EAGLES	7	8	50
Round 18	2	04			1000	5.025	0.00
PENNANT HILLS	9	4	58	EAST COAST EAGLES	5	13	43
UTS	20	13	133	MACQUARIE UNIVERSITY	5	7	37
HOLROYD-PARRAMATTA	1	2	8	SYDNEY UNIVERSITY	20	11	131
SOUTHERN POWER	10	13	73	PENRITH	13	7	85
CAMPBELLTOWN	11	5	71	MOOREBANK SPORTS	16	14	110

DIVISION FOUR

Round 1			
MANLY-WARRINGAH	8 14 62	SYDNEY UNIVERSITY	5 6 36
SOUTHERN POWER NOR-WEST	2 5 17 7 6 48	MAC UNI WARRIORS	12 18 90
SAINTS afc	7 6 48 33 15 213	CAMDEN MAC UNI KOOKAS	6 3 39 6 3 39
PENRITH	14 12 96	UNSW/ES	5 9 39
AUBURN	20 17 137	HOLROYD-PARRAMATTA	4 4 28
MOOREBANK SPORTS	12 15 87	UTS	5 4 34
<u>Round 2</u> MAC UNI KOOKAS	10 10 70		0 5 50
UTS	10 10 70 16 13 109	SYDNEY UNIVERSITY MANLY-WARRINGAH	8 5 53
HOLROYD-PARRAMATTA	2 2 14	MOOREBANK SPORTS	7 4 46 21 10 136
SOUTHERN POWER	4 3 27	AUBURN	18 12 120
CAMDEN	5 14 44	PENRITH	11 5 71
MAC UNI WARRIORS	16 25 121	UNSW/ES	3 3 21
SAINTS afc	10 13 73	NOR-WEST	6 9 45
Round 3			
UTS	25 19 169	HOLROYD-PARRAMATTA	3 2 20
MANLY-WARRINGAH	22 25 157	MAC UNI KOOKAS	2 2 14
UNSW/ES	3 7 25	SAINTS afc	19 11 125
SYDNEY UNIVERSITY	12 18 90	SOUTHERN POWER	10 17 77
NOR-WEST	8 4 52	MOOREBANK SPORTS	14 6 90
CAMDEN	1 10 16	MAC UNI WARRIORS	20 19 139
PENRITH	4 1 25	AUBURN	25 14 164
Round 4			
MANLY-WARRINGAH	21 18 144	NOR-WEST	4 0 24
HOLROYD-PARRAMATTA	4 4 28	CAMDEN	16 17 113
MAC UNI WARRIORS	9 12 66	PENRITH	10 10 70
AUBURN	19 16 130	SAINTS afc	4 3 27
MOOREBANK SPORTS	5 6 36	SOUTHERN POWER	10 2 62
UNSW/ES	8 8 56	SYDNEY UNIVERSITY	13 7 85
MAC UNI KOOKAS	12 7 79	UTS	6 6 42
Round 5			
AUBURN	9 7 61	UTS	9 4 58
HOLROYD-PARRAMATTA	1 3 9	MAC UNI WARRIORS	30 29 209
MOOREBANK SPORTS	12 14 86	UNSW/ES	4 10 [′] 34
CAMDEN	4 4 28	SYDNEY UNIVERSITY	11 16 82
SOUTHERN POWER	16 12 108	NOR-WEST	7 4 46
	15 11 101	MAC UNI KOOKAS	8 1 49
SAINTS afc Round 6	10 11 71	MANLY-WARRINGAH	11 8 74
MANLY-WARRINGAH	17 16 118	SOUTHERN POWER	8 2 50
CAMDEN	4 4 28	AUBURN	26 16 172
NOR-WEST	10 11 71	PENRITH	8 4 52
SYDNEY UNIVERSITY	12 9 81	MOOREBANK SPORTS	12 6 78
SAINTS afc	19 26 140	HOLROYD-PARRAMATTA	0 2 2
MAC UNI WARRIORS	20 13 133	MAC UNI KOOKAS	6 4 40
UTS	19 19 133	UNSW/ES	6 7 43
Round 7			
UTS	13 9 87	NOR-WEST	6 2 38
HOLROYD-PARRAMATTA	6 0 36	AUBURN	19 20 134
CAMDEN	4 4 28	SAINTS afc	17 11 113
MOOREBANK SPORTS	7 8 50	MAC UNI WARRIORS	12 4 76
PENRITH	15 10 100	SYDNEY UNIVERSITY	13 9 87
UNSW/ES MAC UNI KOOKAS	6 8 44 14 18 102	MANLY-WARRINGAH SOUTHERN POWER	3 6 24
	14 10 102	SOUTHERN FOWER	8 6 54
Round 8			
AUBURN	12 15 87	SYDNEY UNIVERSITY	6 10 46
	8 5 53	UTS	7 7 49
SOUTHERN POWER PENRITH	6 6 42 5 9 39		6 12 48
NOR-WEST	5 9 39 8 5 53	SAINTS afc MAC UNI WARRIORS	4 4 28 7 10 52
MOOREBANK SPORTS	21 20 146	HOLROYD-PARRAMATTA	0 0 0
MANLY-WARRINGAH	17 12 114	CAMDEN	8 4 52
Round 9			
SAINTS afc	9 8 62	UNSW/ES	7 13 55
MOOREBANK SPORTS CAMDEN	12 14 86	PENRITH	2 2 14
HOLROYD-PARRAMATTA	9 8 62 2 3 15	SOUTHERN POWER	3 6 24
MAC UNI WARRIORS	2 J IŬ	MANLY-WARRINGAH UTS	20 19 139 FORFEIT
NOR-WEST	10 6 66	SYDNEY UNIVERSITY	5 10 40
MAC UNI KOOKAS	3 4 22	AUBURN	26 19 175

Round 10	125	120			22		
UTS SYDNEY UNIVERSITY	9 22	10	64 154	SAINTS afc HOLROYD-PARRAMATTA	15 5	10	100 32
MAC UNI WARRIORS	15	19	109	SOUTHERN POWER	4	5	29
CAMDEN	6	8	44	NOR-WEST	10	5	65
MOOREBANK SPORTS	24	22	166	MAC UNI KOOKAS	1	3	9
MANLY-WARRINGAH	51		C	PENRITH	8	5	53
UNSW/ES	10	5	65	AUBURN	12	13	85
Round 11							
MANLY-WARRINGAH	9	7	61	UTS	14	8	92
HOLROYD-PARRAMATTA	3	2	20	PENRITH	18	15	123
SOUTHERN POWER MOOREBANK SPORTS	5 13	10	40 93	SYDNEY UNIVERSITY CAMDEN	12	11	83 25
UNSW/ES	6	9	45	MAC UNI WARRIORS	11	12	78
AUBURN	22	14	146	SAINTS afc	8	10	58
NOR-WEST	12	7	79	MAC UNI KOOKAS	3	5	23
Round 12							
SYDNEY UNIVERSITY	4	7	31	UNSW/ES	11	8	74
MANLY-WARRINGAH	9	17	71	MOOREBANK SPORTS	3	6	24
MAC UNI KOOKAS	13	23	101	HOLROYD-PARRAMATTA	6	5	41
NOR-WEST	12	18	90	SOUTHERN POWER	5	5	35
PENRITH	6 30	4 15	40 195	UTS CAMDEN	8	13 2	61 38
AUBURN SAINTS afc	11	10	76	MAC UNI WARRIORS	8	6	54
SAINTS ALC	<u>.</u>	10	14		0		<u> </u>
Round 13	2	-	20	NOOPERANK SPORTS			75
SOUTHERN POWER NOR-WEST	5 11	2 11	32 77	MOOREBANK SPORTS MANLY-WARRINGAH	11	9	75 50
PENRITH	11	9	75	MAC UNI WARRIORS	17	14	116
CAMDEN	9	17	71	MAC UNI KOOKAS	3	10	28
SAINTS afc	22	13	145	SYDNEY UNIVERSITY	1	3	9
UNSW/ES	16	8	104	HOLROYD-PARRAMATTA	5	0	30
UTS	10	2	62	AUBURN	21	10	136
Round 14							
HOLROYD-PARRAMATTA	0	1	1	UTS	29	18	192
MAC UNI KOOKAS	16	18	114	SYDNEY UNIVERSITY	4	4	28
PENRITH	15	21	111	MANLY-WARRINGAH	6	6	42
MOOREBANK SPORTS AUBURN	11 16	14 14	80 110	NOR-WEST MAC UNI WARRIORS	12	5	47 77
SAINTS afc	22	17	149	SOUTHERN POWER	5	6	36
UNSW/ES	14	17	101	CAMDEN	6	9	45
Round 15							
MANLY-WARRINGAH	1	3	9	SAINTS afc	20	14	134
SOUTHERN POWER	16	22	118	HOLROYD-PARRAMATTA	3	4	22
MOOREBANK SPORTS	7	12	54	PENRITH	6	5	41
NOR-WEST	7	7	49	AUBURN	17	14	116
MAC UNI KOOKAS	4	7	31	UNSW/ES	11	16	82
MAC UNI WARRIORS UTS	19 11	13 8	127	CAMDEN SYDNEY UNIVERSITY	3	4	22 35
013		0	14	STERET ONVERSIT	×.		
Round 16						8	26
UTS HOLROYD-PARRAMATTA	15	11	101	SOUTHERN POWER NOR-WEST	3	26	152
CAMDEN	7	10	52	MANLY-WARRINGAH	15	16	106
AUBURN	12	23	95	UNSW/ES	6	3	39
MAC UNI WARRIORS	12	15	87	MOOREBANK SPORTS	8	15	63
MAC UNI KOOKAS				SAINTS afc	3.5557	FEIT	
SYDNEY UNIVERSITY	5	7	37	PENRITH	10	13	73
Round 17							
MANLY-WARRINGAH	6	11	47	MAC UNI WARRIORS	5	8	38
SYDNEY UNIVERSITY	12	18	90	CAMDEN	4	2	26
SOUTHERN POWER MOOREBANK SPORTS	18	13	121	MAC UNI KOOKAS	2	5	17
PENRITH	11 25	4	70	AUBURN	12	6	78
NOR-WEST	25	2	32	HOLROYD-PARRAMATTA SAINTS afc	17	2	44 111
UNSW/ES	6	9	45	UTS	11	17	83
Round 18							
SOUTHERN POWER	6	7	43	PENRITH	6	4	40
HOLROYD-PARRAMATTA	5	4	34	MAC UNI KOOKAS	10	5	65
MAC UNI WARRIORS	13	10	88	SYDNEY UNIVERSITY	6	6	42
CAMDEN UNSW/ES	4	2	26	UTS	12	20	92
AUBURN	8 17	79	55 111	NOR-WEST	14	7	91
SAINTS afc	3	2	20	MANLY-WARRINGAH MOOREBANK SPORTS	4	8 19	32 97
Victor 1978/06/06	1	-		INCOLEDANT OF UR 13	15	18	9/

UNDER 18 CHALLENGE CUP

Round 1 SOUTHERN POWER EAST COAST EAGLES MOOREBANK SPORTS PENRITH	8	12 6	60 54	MACQUARIE UNIVERSITY HOLROYD-PARRAMATTA MANLY-WARRINGAH BYE	FOR 7 18	FEIT 7 10	49 118
Round 2 HOLROYD-PARRAMATTA SOUTHERN POWER MACQUARIE UNIVERSITY EAST COAST EAGLES	10 3	12 2	72 20	MOOREBANK SPORTS PENRITH MANLY-WARRINGAH BYE	6 FOR 17	FEIT	40 121
Round 3 PENRITH MANLY-WARRINGAH MOOREBANK SPORTS SOUTHERN POWER	19 3 7	20 6 3	134 24 45	EAST COAST EAGLES HOLROYD-PARRAMATTA MACQUARIE UNIVERSITY BYE	3 20 11	1 13 11	19 133 77
Bound 4 HOLROYD-PARRAMATTA MOOREBANK SPORTS MACQUARIE UNIVERSITY MANLY WARRINGAH	11 7	9 9	75 51	EAST COAST EAGLES SOUTHERN POWER PENRITH BYE	6 11 FOR	2 9 FEIT	38 75
Round 5 HOLROYD-PARRAMATTA PENRITH SOUTHERN POWER MOOREBANK SPORTS	5 15	10 12	40 102	MACQUARIE UNIVERSITY MANLY-WARRINGAH EAST COAST EAGLES BYE	9 FOR 2	11 FEIT 3	65 15
Round 6 MANLY-WARRINGAH EAST COAST EAGLES PENRITH MACQUARIE UNIVERSITY	7 11 12	4 6 17	46 72 89	SOUTHERN POWER MOOREBANK SPORTS HOLROYD-PARRAMATTA BYE	10 7 2	11 8 2	71 50 14
Round 7 HOLROYD-PARRAMATTA MANLY-WARRINGAH MOOREBANK SPORTS PENRITH	9 10 17	12 7 17	66 67 119	SOUTHERN POWER EAST COAST EAGLES MACOUARIE UNIVERSITY BYE	6 3 4	7 7 4	43 25 28
Round B MOOREBANK SPORTS EAST COAST EAGLES MACQUARIE UNIVERSITY SOUTHERN POWER	10 3 9	9 3 6	69 21 60	HOLROYD-PARRAMATTA PENRITH MANLY-WARRINGAH BYE	8 16 14	8 16 11	55 112 95
Round 9 PENRITH EAST COAST EAGLES HOLROYD-PARRAMATTA MACQUARIE UNIVERSITY	21 4 27	12 5 20	138 29 182	MOOREBANK SPORTS SOUTHERN POWER MANLY-WARRINGAH BYE	3 14 3	10 8 1	28 92 19
Round 10 MACQUARIE UNIVERSITY EAST COAST EAGLES MANLY-WARRINGAH HOLROYD PARRAMATTA	1 9 1	2 2 4	8 56 10 BYE	SOUTHERN POWER MOOREBANK SPORTS PENRITH	15 12 24	22 20 20	112 92 164
Round 11 HOLROYD-PARRAMATTA SOUTHERN POWER EAST COAST EAGLES MOOREBANK SPORTS	4 11 5	4 11 8	28 77 38	PENRITH MANLY-WARRINGAH MACQUARIE UNIVERSITY BYE	27 8 11	16 9 9	178 57 75
Round 12 MACQUARIE UNIVERSITY MANLY-WARRINGAH PENRITH EAST COAST EAGLES	6 26 18	9 11 21	45 167 129	HOLROYD-PARRAMATTA MOOREBANK SPORTS SOUTHERN POWER BYE	9 5 1	8 1 4	62 31 10
Round 13 SOUTHERN POWER EAST COAST EAGLES PENRITH MANLY WARRINGAH	11 7	12 8	78 50	MOOREBANK SPORTS HOLROYD-PARRAMATTA MACQUARIE UNIVERSITY BYE	7 12 FOF	1 9 RFEIT	43 81
Round 14 MACQUARIE UNIVERSITY MODREBANK SPORTS MANLY-WARRINGAH HOLROYD PARRAMATTA	7 3 1	494	46 27 10	SOUTHERN POWER EAST COAST EAGLES PENRITH BYE	9 0 26	9 0 16	63 0 172
Round 15 MOOREBANK SPORTS SOUTHERN POWER EAST COAST EAGLES MACQUARIE UNIVERSITY	0 7 13	1 17 17	1 59 95 BYE	PENRITH HOLROYD-PARRAMATTA MANLY-WARRINGAH	20 2 8	20 9 9	140 21 57
Round 15 HOLROYD-PARRAMATTA MACQUARIE UNIVERSITY PENRITH SOUTHERN POWER	18 26	20 22	128 178	MANLY-WARRINGAH MOOREBANK SPORTS EAST COAST EAGLES BYE	FOF 6 0	UFE17 3 0	39 0
Round 17 MANLY-WARRINGAH SOUTHERN POWER PENRITH MOOREBANK SPORTS	9 19 18	12 9 10	66 123 118	MACQUARIE UNIVERSITY EAST COAST EAGLES HOLROYD-PARRAMATTA BYE	4 4 0	651	30 29 1
Round 11 HOLROYD-PARRAMATTA SOUTHERN POWER MACQUARIE UNIVERSITY MANLY WARRINGAH	18 2 4	13 4 12	121 16 36	MOOREBANK SPORTS PENRITH EAST COAST EAGLES BYE	17 4	2 10 5	14 112 29

CLUB STATISTICS

Best & Fairest Winners

	Seniors	Reserves	U18's	Thirds	Fourths	Fifths
Auburn	Majed Hussein					
Balmain Dockers	Rohan Bates	Jason Fretwell				
Camden	Josiah Ayling	Ben Wright				
Campbelltown	Ryan Bottin-Noonan	Jared Mullaney	Zenton Cook			
East Coast Eagles	Damien Bowles	Luke McLeod	Dean Costello	James Ford	Adam Hutt (U18CC)	
Holroyd Parramatta	Andrew Munns	Shannon Altorjay	Jarryd Smith	Nathaniel Fennel		
Macquarie University	Dean Connors	Mark Bell	Adam Brockway	Steven Powell	Chris Day	
Manly Warringah	Anthony Robertson	Byron Horrell	Jasper Lambe	Owen Williams & Adam Jones		
Moorebank Sports	Rhys Horton	Matthew Paull	Ryan Forrester			
North Shore	Jeremy Stiller	Matt Thomas & Jason Harry	Michael Trent			
Nor West	Paul Sherwood	Nick Milkins				
Pennant Hills	Kieran Wright	James Ellison	Thomas Edmonds	Blair Hatherley		
Penrith	Lachlan Smith & David Bradley	Christian Triffit	Matthew Payne			
Saints afc	Simon Graham					
St George	Steve Wilsen	Adam Pearsall	Ben Jones			
Southern Power	Matt Graham & Phil Hamer	Joel Thomson	Andre Clark	Paul Love		
St Ignatius, Riverview			Jack Lynch			
Sydney University	Adam McConnochie	Seb Wende	Todd Considine	Adam Clark	Taimus Werner Giddings	Rob Fallon
UNSW/ES	Max Collett	Aaron Bantoft	Andrew Duthie & Tom Williamson	Chris Peters	Michael Hutchings	
UTS						
Western Suburbs	Rohan Lilly & David Linsen	Chris Drum	Seamus Pearson			
Wollongong	Ken Ewen-Chappel	Ryan Wells	Jacob Brookfield			
NSWUA	Matt Gestier			_		

Players Used

	Total	Senior	Reserves	U18's	Thirds	Fourths	Fifths	U18's Played 1 st Grade	U18's Played other Seniors
Auburn	37	37	110301703	0103	Thirus	i ourtiis	111113	3	0
	÷							-	
Balmain Dockers	89	50	62					5	2
Camden	79	42	61					2	2
Campbelltown	110	44	68	33				6	10
East Coast	159	40	61	61	54			8	8
Holroyd Parramatta	145	43	66	35	71			3	12
Macquarie Uni	169	51	58	22	62	78		1	8
Manly Warringah	167	44	63	36	77			2	5
Moorebank Sports	130	54	72	38				4	6
Nor West	80	47	58					2	0
North Shore	98	43	58	36				4	8
Pennant Hills	153	50	62	43	79			14	14
Penrith	99	48	73	32				10	10
Riverview	44			44					
Saints afc	51	51						0	0
Southern Power	146	46	64	29	65			2	4
St George	104	50	75	37				11	14
Sydney Uni	226	36	59	33	62	74	85	3	5
UNSW/ES	208	38	73	36	76	65		4	17
UTS	177	55	70		92	88		0	0
Western Suburbs	104	36	51	35				4	2
Wollongong	99	44	70	27				3	14

BEST & FAIREST VOTING PHELAN MEDAL PREMIER DIVISION BEST & FAIREST

Dam		Bowles **	EAST COAST EAGLES	21	Dwain	Watkins	WESTERN SUBURBS	4	Anthony	Rodrigues	UNSW/ES	2
	ander	Lee	SYDNEY UNIVERSITY	19	Bill	Lafferty	WESTERN SUBURBS	4	Mitchell	Thompson	SYDNEY UNIVERSITY	2
Decl		Donohue	ST GEORGE	17	Troy	Bartlett	WOLLONGONG	4	Damian	Dell'Aquila	PENNANT HILLS	2
	amin	Mankarious	SYDNEY UNIVERSITY	17	Teddy	Strudwick	NORTH SHORE	4	Chris	Lees	WESTERN SUBURBS	2
Kiera	an	Wright	PENNANT HILLS	16	Aaron	Crisfield	PENNANT HILLS	4	Jonathan	Shineberg	ST GEORGE	2
Kris		Cochrane	WESTERN SUBURBS	13	Timothy	Schmidt	BALMAIN DOCKERS	4	Nic	Fosdike	BALMAIN DOCKERS	2
Tom		Elkington	SYDNEY UNIVERSITY	12	Peter	Dugmore	EAST COAST EAGLES	4	Patrick	Brackin	NORTH SHORE	2
Jami		Vlatko	EAST COAST EAGLES	11	Rohan	Lilly	WESTERN SUBURBS	4	Peter	Kefalas	UNSW/ES	2
Shar		Kershaw	CAMPBELLTOWN	11	Tim	Barton	SYDNEY UNIVERSITY	4	Dale	Chivas	CAMPBELLTOWN	2
Chao		Fletcher	BALMAIN DOCKERS	11	Owen	Love	CAMPBELLTOWN	4	Jason	Saddington	BALMAIN DOCKERS	2
Earl		Shaw	UNSW/ES	11	Bryce	Addison	ST GEORGE	3	Fraser	Brown	CAMPBELLTOWN	2
Sam		Carruthers	NORTH SHORE	9	Nicholas	Davis	BALMAIN DOCKERS	3	Joshua	Parmenter	UNSW/ES	2
Matt		Eurell	WESTERN SUBURBS	9	Troy	Luff	UNSW/ES	3	Benjamin	Rogers	EAST COAST EAGLES	2
Matt		Edwins	CAMPBELLTOWN	9	Mark	Powell	NORTH SHORE	3	Kieran	Emery	NORTH SHORE	2
Alex		Goodall	PENNANT HILLS	9	Trent	Baker	EAST COAST EAGLES	3	Oscar	Sidlo-Jones	UNSW/ES	2
Bren	nton	Mumme	WESTERN SUBURBS	9	Kyle	Underwood	BALMAIN DOCKERS	3	Jake	Trestrail	PENNANT HILLS	2
Ben		Absolum	WESTERN SUBURBS	8	Sam	Crichton	SYDNEY UNIVERSITY	3	Christopher	Murphy	NORTH SHORE	2
Mark		Egan	SYDNEY UNIVERSITY	8	Stephen	Wilsen	ST GEORGE	3	Lynn	Roehrig	WESTERN SUBURBS	2
Dani	iel	Spiten	EAST COAST EAGLES	8	James	Weavers	WOLLONGONG	3	Matthew	Carey	PENNANT HILLS	2
Rona	ald	Wason	NORTH SHORE	8	David	Goodley	WOLLONGONG	3	Tate	Dimech	EAST COAST EAGLES	2
Kenr	neth	Ewen- Chappel	WOLLONGONG	8	Russell	Grigg	NORTH SHORE	3	Eugene	Kruger	EAST COAST EAGLES	2
Jerei	my	Stiller	NORTH SHORE	7	Jon	Vlatko	EAST COAST EAGLES	3	Alexander	Fraunfelter	PENNANT HILLS	1
Joel		Minichiello	WESTERN SUBURBS	7	Nick	Egan	NORTH SHORE	3	Shane	Demir	ST GEORGE	1
Lach	nlan	Pryor	NORTH SHORE	7	Blake	Guthrie	ST GEORGE	3	Jack	Caspersonn	SYDNEY UNIVERSITY	1
Shar	ne	Ryan	EAST COAST EAGLES	6	Mohammed	Kassem	WESTERN SUBURBS	3	Erin	Franklin	WOLLONGONG	1
Eid		Kassem	WESTERN SUBURBS	6	Brad	Abbott	UNSW/ES	3	Paul	Sain	ST GEORGE	1
Roha	an	Bates	BALMAIN DOCKERS	6	Ben	Physick	EAST COAST EAGLES	3	Andrew	Kraefft	SYDNEY UNIVERSITY	1
Janis	S	Blums	BALMAIN DOCKERS	6	Thomas	Betlehem	UNSW/ES	3	Joshua	Low	PENNANT HILLS	1
Barro	on	Hanson	WOLLONGONG	6	Nukarin	Lewington	SYDNEY UNIVERSITY	3	Maximilian	Collett	UNSW/ES	1
Jess	e	Martin	SYDNEY UNIVERSITY	5	Jeremy	Kiel	UNSW/ES	3	Zach	Manley	NORTH SHORE	1
Josh	nua	Houlihan	NORTH SHORE	5	Michael	Higgins	SYDNEY UNIVERSITY	3	Adam	Gulden	UNSW/ES	1
Davi	d	Mitchell	SYDNEY UNIVERSITY	5	Ryan	Fitton	EAST COAST EAGLES	3	Adrian	Harry	NORTH SHORE	1
Luke	9	Bilbe	PENNANT HILLS	5	Jeremy	Daniher	WOLLONGONG	3	Rowan	Bilkey	EAST COAST EAGLES	1
Jake)	Brazill	CAMPBELLTOWN	5	Nick	Bills	PENNANT HILLS	3	Brendan	Fitzgerald	NORTH SHORE	1
Dani	iel	De Looze	PENNANT HILLS	5	Jackson	Potter	PENNANT HILLS	2	Sam	Sloane	SYDNEY UNIVERSITY	1
Davi	d	Clout	WESTERN SUBURBS	5	Daniel	Rixon	ST GEORGE	2	Ben	Yakimov	CAMPBELLTOWN	1
Ben		Attwood	NORTH SHORE	5	Ryan	Bottin-Noonan	CAMPBELLTOWN	2	Chris	King	NORTH SHORE	1
Adar	n	McConnochie	SYDNEY UNIVERSITY	5	James	Miller	BALMAIN DOCKERS	2	Christopher	Jordan	CAMPBELLTOWN	1
Ryar	n	Meldrum	NORTH SHORE	4	Leigh	Lavery	UNSW/ES	2	Darren	Chapman	EAST COAST EAGLES	1
Mike		Beardsley	EAST COAST EAGLES	4	Tom	Angel	PENNANT HILLS	2	Benjamin	Woods	UNSW/ES	1
Matt	hew	Withers	WESTERN SUBURBS	4	Kieran	McRedmond	EAST COAST EAGLES	2	Daryn	Cresswell	WESTERN SUBURBS	1

** Damien Bowles was ineligible to win as he was suspended during the year

SNOW MEDAL DIVISION ONE BEST & FAIREST

DeanConnorsMACQUARIE UNIVERSITY22TyroneArmitageMANLY-WARRINGAHEricBurkeMANLY-WARRINGAH22PaterVesthuisWOLLONGONGAlanKymantasUTS22ClintonMcGrathWESTERN SUENicholasBaglinPENNANT HILLS17BrockHationNORTH SHOREBrettHarlandMACQUARIE UNIVERSITY14AndrewJuthieUNSW/ESPatrickWilsonUTS12BenjaminCantrallPENNANT HILLDustinTeasdaleUTS11JaeonJussEAST COAST EJarrydBoydSYDNEY UNIVERSITY11TeddyStrudwickNORTH SHOREAnthonyRobertsonMANLY-WARRINGAH11DeanCostelloEAST COAST EBlakeBrendenMANLY-WARRINGAH9ScottHencockWOLLONGONGJoshuaBarkerUNSW/ES9DylanBroganMACQUARIE ULakeStaterNORTH SHORE9East on NORTH SHOREEast coAst EDanielCoughlinWESTERN SUBURBS9BenBeastonPENNANT HILLLukeMcLeodEAST COAST EAGLES6CoryJurieEAST COAST ERyanWallsWOLLONGONG5HenryWofregorUTSMarkTrehwellaUTS5MichaelTrentNORTH SHOREAndrewPolinghorneMACQUARIE UNIVERSITY8AndrewHenryNORTH SH	3 3 Scott Lear WESTERN SUBURBS 2 BURBS 3 Andrew Keith UTS 2 E 3 Ben Rundle UTS 2 3 Joshua Cole NORTH SHORE 2 4 Joshua Cole NORTH SHORE 2 5 Joshua Cole NORTH SHORE 2 5 Joshua Cole NORTH SHORE 2 5 Josh Feneroli PENNANT HILLS 2 5 Jess McGuirk SYDNEY UNIVERSITY 2 5 Adam Zino NORTH SHORE 2 5 Johnston WESTERN SUBURBS 2 6 3 Thomae Johnston WESTERN SUBURBS 2 7 3 Daniel O'Keeffe WOLLONGONG 2 1 S Jackson MANLY-WARRINGAH 1 2.S 3 Ben Joseph MANLY-WARRINGAH 2.AGLES 3 Damian Gate EAST COAST EAGLES 1 2.AGLES 3 Joshua Terrey NORTH SHORE 1
AlanKymantasUTS22ClintonMcGrathWESTERN SUENicholasBaglinPENNANT HILLS17BrockfationNORTH SHOREBrotitHarlandMACQUARIE UNIVERSITY14AndrewJuhieUNSW/ESPatrickWilsonUTS12BenjaminCantrallPENNANT HILLDusinTeasdaleUTS11JasonJussEAST COAST EJarrydBoydSYDNEY UNIVERSITY11TeddyStrudwickNORTH SHOREAnthonyRobertsonMANLY-WARRINGAH11DeanCostelloEAST COAST EBlakeBrendianMANLY-WARRINGAH9ScottHancockWOLLONGONGJoshuaBarkerUNSW/ES9DylanBrogenMACQUARIELakeMcLeodEAST COAST EAGLES6CoryJurieEAST COAST EDanielCoughlinWESTERN SUBURBS9BenBeastonPENNANT HILLLukeMcLeodEAST COAST EAGLES6CoryJurieEAST COAST ERyanWellsWOLLONGONG8HenryWoGregorUTSMarkTrehwellaUTS5MichaelTrentNORTH SHOREAndrewPolinghorneMACQUARIE UNIVERSITY8AndrewHolmesSYDNEY UNIV	BURBS 3 Andrew Keith UTS 2 E 3 Joshua Cole NORTH SHORE 2 Josh Joshua Cole NORTH SHORE 2 Josh Fenardi PENNANT HILLS 2 EAGLES 3 Jess McGuirk SYDNEY UNIVERSITY 2 EAGLES 3 Jess McGuirk SYDNEY UNIVERSITY 2 EAGLES 3 Adam Zino NORTH SHORE 2 G 3 Thomae Johnston WESTERN SUBURBS 2 JUNVERSITY 3 Daniel O'Keeffe WOLLONGONG 2 E 3 Alex Whooley UTS 2 LS 3 Ben Joseph MANLY-WARRINGAH 1 EAGLES 3 Demian Gatte EAST COAST EAGLES 1 Joshua Terrey NORTH SHORE 1
NicholasBaglinPENNANT HILLS17BrockfattonNORTH SHOREBrettHarlandMACQUARIE UNIVERSITY14AndrewDutieUNSWESPatrickWilsonUTS12BenjaminCentrallPENNANT HILLDustinTeasdaleUTS11JaeonDussEAST COAST EJarrydBoydSYDNEY UNIVERSITY11TeddyStrudwickNORTH SHOREAnthonyRobertsonMANLY-WARRINGAH11DeanCostelloEAST COAST EBlakeBrendenMANLY-WARRINGAH9ScottHancockWOLLONGONGJoshuaBarkerUNSW/ES9DylanBroganMACQUARIE UBanielCoughlinWESTERN SUBURBS9BenBeastonPENNANT HILLLukeMcLeodEAST COAST EAGLES6CoryJurieEAST COAST EAGLES6RyanWellsWOLLONGONG8HenryWolfregorUTSMarkewMarkTrehwellaUTS5MichaelTrentNORTH SHOREAndrewPolininghomeMACQUARIE UNIVERSITY8ArdrewHolmesSYDNEY UNIVERSITY	E 3 Ben Rundle UTS 2 3 Joshus Cole NORTH SHORE 2 EAGLES 3 Josh Fenardi PENNANT HILLS 2 EAGLES 3 Josh Fenardi SYDNEY UNIVERSITY 2 EAGLES 3 Adam Zino NORTH SHORE 2 EAGLES 3 Thomae Johnston WESTERN SUBURDS 2 CAGLES 3 Thomae Johnston WESTERN SUBURDS 2 Ca 3 Daniel O'Keeffe WOLLONGONG 2 E 3 Alex Whooley UTS 2 ES 3 Ben Joseph MANLY-WARRINGAH 1 EAGLES 3 Demina Gatte EAST COAST EAGLES 1 Joshua Terrey NORTH SHORE 1
Breit Harland MACQUARIE UNIVERSITY 14 Andrew Juthie UNSW/ES Patrick Wilson UTS 12 Benjamin Cantrall PENNANT HILL Dustin Teasdale UTS 11 Jaeon Duss EAST COAST E Jarryd Boyd SYDNEY UNIVERSITY 11 Teddy Strudwick NORTH SHORE Jarryd Boyd SYDNEY UNIVERSITY 11 Dean Costello EAST COAST E Jarryd Boyd Strudwick NORTH SHORE Dean Costello EAST COAST E Jarryd Boyd Brendain MANLY-WARRINGAH 9 Scott fancock WOLLONGONG Joshua Barker UNSWWES 9 Dylan Brogen MACQUARIE U Joshua Barker UNSWWES 9 Ben Beaston PENNANT HILL Luke McLeod EAST COAST EAGLES 6 Cory Jurie EAST COAST E Ryan Wells WollconGONG	3 Joshua Cole NORTH SHORE 2 LB 3 Josh Fenaroli PENNANT HILLS 2 EAGLES 3 Jess McGuirk SYDNEY UNIVERSITY 2 EAGLES 3 Jess McGuirk SYDNEY UNIVERSITY 2 EAGLES 3 Adam Zino NORTH SHORE 2 EAGLES 3 Thomae Johnston WESTERN SUBURDS 2 G 3 Paul Jackson MACQUARIE UNIVERSITY 2 INIVERSITY 3 Daniel O'Keeffe WOLLONGONG 2 LS 3 Ben Joseph MANLY-WARRINGAH 1 EAGLES 3 Damian Gatte EAST COAST EAGLES 1 BAGLES 3 Joshua Terrey NORTH SHORE 1
Brett Harland MACQUARIE UNIVERSITY 14 Andrew Duthie UNSW/ES Patrick Wilson UTS 12 Benjamin Cantrall PENNANT HILL Dustin Teasdale UTS 11 Jacon Duss EAST COAST E Jarryd Boyd SYDNEY UNIVERSITY 11 Teddy Strudwick NORTH SHORE Anthony Robertson MANLY-WARRINGAH 11 Dean Costello EAST COAST E Blake Brendein MANLY-WARRINGAH 9 Scott 4encock WOLLONGONG Joshua Barker UNSW/ES 9 Dylan 3rogan MACQUARIE U Baniel Coughlin WESTERN SUBURBS 9 Ben Beaston PENNANT HILL Luke McLeod EAST COAST EAGLES 6 Cory Jurie EAST COAST E Ryan Walis WollchnGONG 6 Herry Vicreager UTS Mark Trehwella UTS 5 Mi	L8 3 Josh Fenaroli PENNANT HILLS 2 EAGLES 3 Jess McGuirk SYDNEY UNIVERSITY 2 E 3 Adam Zino NORTH SHORE 2 EAGLES 3 Thomae Johnston WESTERN SUBURDS 2 G 3 Paul Jackson MACQUARIE UNIVERSITY 2 INIVERSITY 3 Daniel O'Keeffe WOLLONGONG 2 LS 3 Ben Joseph MANLY-WARRINGAH 1 EAGLES 3 Damian Gatte EAST COAST EAGLES 1 Joshua Terrey NORTH SHORE 1
Patrick Wilson UTS 12 Benjamin Cantrall PENNANT HILL Dusin Teasdate UTS 11 Jaeon Juss EAST COAST E Jarryd Boyd SYDNEY UNIVERSITY 11 Teddy Strudwick NORTH SHORE Jarryd Boyd SYDNEY UNIVERSITY 11 Teddy Strudwick NORTH SHORE Jarryd Boyd Strudwick MANLY-WARRINGAH 11 Dean Costello EAST COAST E Blake Brendsin MANLY-WARRINGAH 9 Scott Hancock WOLLONGONG Joshua Barker UNSWES 9 Dylan Brogen MACQUARIE U Joshua Barker UNSWES 9 Luke Slater NORTH SHORE Daniel Coughin WESTERN SUBURBS 9 Ben Beaston PENNANT HILL Luke McLeod EAST COAST EAGLES 6 Cory Jurie EAST COAST E Ryan Wells WollLONGONG	EAGLES 3 Jess McGuirk SYDNEY UNIVERSITY 2 E 3 Adam Zino NORTH SHORE 2 EAGLES 3 Thomae Johnston WESTERN SUBURBS 2 G 3 Paul Jackson MACQUARIE UNIVERSITY 2 JNIVERSITY 3 Daniel O'Keeffe WOLLONGONG 2 LS 3 Ben Joseph MANLY-WARRINGAH 1 EAGLES 3 Demian Gatte EAST COAST EAGLES 1
Jarryd Boyd SYDNEY UNIVERSITY 11 Teddy Strudwick NORTH SHORE Anthony Robertson MANLY-WARRINGAH 11 Dean Dostello EAST COAST E Blake Brenden MANLY-WARRINGAH 9 Scott Hancock WOLLONGONG Joshua Barker UNSW/ES 9 Dylan Brogan MACQUARIE U Lance Doherty WESTERN SUBURBS 9 Luke Stater NORTH SHORE Daniel Coughlin WESTERN SUBURBS 9 Ben Beaston PENNANT HILL Luke McLeod EAST COAST EAGLES 6 Cory Durie EAST COAST E Ryan Wells WOLLONGONG 8 Henry VicGregor UTS Mark Trehwella UTS 8 Michael Trent NORTH SHORE Andrew Polkinghome MACQUARIE UNIVERSITY 8 Ardrew Holmes SYDNEY UNIV	E 3 Adam Zino NORTH SHORE 2 EAGLES 3 Thomae Johnston WESTERN SUBURDS 2 G 3 Paul Jackson MACQUARIE UNIVERSITY 2 INIVERSITY 3 Daniel O'Keeffe WOLLONGONG 2 E 3 Alex Whooley UTS 2 LS 3 Ben Joseph MANLY-WARRINGAH 1 EAGLES 3 Joshua Terrey NORTH SHORE 1
Anthony Robertson MANLY-WARRINGAH 11 Dean Costello EAST COAST E Blake Brendan MANLY-WARRINGAH 9 Scott Hancock WOLLONGONG Joshus Barker UNSW/ES 9 Dylan Brogan MACQUARIE U Land Deen Brogan MACQUARIE U Barker NORTH SHORE Eamonn Doherty WESTERN SUBURBS 9 Ben Beaston PENNANT HILL Luke McLeod EAST COAST EAGLES 6 Cory Durie EAST COAST E Ryan Walis WOLLONGONG 6 Henry McGregor UTS Mark Trehwella UTS 5 Michael Trent NORTH SHORE Andrew Polkinghome MACQUARIE UNIVERSITY 8 Ardrew Holmes SYDNEY UNIVER	EAGLES 3 Thomae Johnston WESTERN SUBURBS 2 G 3 Paul Jackson MACQUARIE UNIVERSITY 2 INIVERSITY 3 Daniel O'Keeffe WOLLONGONG 2 E 3 Alex Whooley UTS 2 LS 3 Ben Joseph MANLY-WARRINGAH 1 EAGLES 3 Damian Gattle EAST COAST EAGLES 1
Anthony Robertson MANLY-WARRINGAH 11 Dean Costello EAST COAST E Blake Brendan MANLY-WARRINGAH 9 Scott Hancock WOLLONGONG Joshua Barker UNSW/ES 9 Dylan Brogan MACQUARIE U Joshua Barker UNSW/ES 9 Dylan Brogan MACQUARIE U Eamonn Doherty WESTERN SUBURBS 9 Luke Stater NORTH SHORI Daniel Coughlin WESTERN SUBURBS 9 Ben Beaston PENNANT HILL Luke McLeod EAST COAST EAGLES 6 Cory Jurie EAST COAST E Ryan Walis WOLLONGONG 5 Henry Wolfregor UTS Mark Trehwella UTS 5 Michael Trent NORTH SHORIS Andrew Polkinghome MACQUARIE UNIVERSITY 8 Ardrew Henry Holmes SYDNEY UNIVERSITY	G 3 Paul Jackson MACQUARIE UNIVERSITY 2 INIVERSITY 3 Daniel O'Keeffe WOLLONGONG 2 E 3 Alex Whooley UTS 2 LS 3 Ben Joseph MANLY-WARRINGAH 1 EAGLES 3 Damian Gatte EAST COAST EAGLES 1 3 Joshua Terrey NORTH SHORE 1
Blake Brendism MANLY-WARRINGAH 9 Scott Hancock WOLLONGONG Joshua Barker UNSW/ES 9 Dylan Brogen MACQUARIE U Eamonn Doherty WESTERN SUBURBS 9 Luke Stater NORTH SHORE Daniel Couphin WESTERN SUBURBS 9 Ben Beaston PENNANT HILL Luke McLeod EAST COAST EAGLES 6 Cory Jurie EAST COAST EAGLES Ryan Wells WOLLONGONG 6 Henry McCreaper UTS Mark Trehwella UTS 5 Michael Trent NORTH SHORE Andrew Polkinghome MACQUARIE UNIVERSITY 8 Andrew Holmes SYDNEY UNIVERSITY	INIVERSITY 3 Daniel O'Keeffe WOLLONGONG 2 E 3 Alex Whooley UTS 2 LS 3 Ben Joseph MANLY-WARRINGAH 1 EAGLES 3 Damian Gatte EAST COAST EAGLES 1 3 Joshua Terrey NORTH SHORE 1
Joshua Barker UNSW/ES 9 Dylan Brogan MACQUARIE U Eamonn Doherty WESTERN SUBURBS 9 Luke Stater NORTH SHORE Daniel Coughim WESTERN SUBURBS 9 Ben Beaston PENNANT HILL Luke McLeod EAST COAST EAGLES 8 Cory Jurie EAST COAST E Ryan Wells WOLLONGONG 6 Henry McGregor UTS Mark Trethwella UTS 8 Michael Trent NORTH SHORE Andrew Polkinghome MACQUARIE UNIVERSITY 8 Ardrew Hoimes SYDNEY UNIVERSITY	E 3 Alex Whooley UTS 2 LS 3 Ben Joseph MANLY-WARRINGAH 1 EAGLES 3 Damian Gatte EAST COAST EAGLES 1 3 Joshue Terrey NORTH SHORE 1
Daniel Coughin WESTERN SUBURBS 9 Ben Beaston PENNANT HILL Luke McLeod EAST COAST EAGLES 6 Cory Jurie EAST COAST E Ryan Walis WOLLONGONG 6 Henry McGregor UTS Mark Trehwella UTS 5 Michael Trent NORTH SHORE Andrew Polkinghome MACQUARIE UNIVERSITY 8 Andrew Holmes SYDNEY UNIVERSITY	LS 3 Ben Joseph MANLY-WARRINGAH 1 EAGLES 3 Demian Gate EAST COAST EAGLES 1 3 Joshue Terrey NORTH SHORE 1
Luke McLeod EAST COAST EAGLES 8 Cory Durie EAST COAST E Ryan Wells WOLLONGONG 8 Henry VicGregor UTS Mark Trehwella UTS 8 Michael Trent NORTH SHORE Andrew Polkinghome MACQUARIE UNIVERSITY 8 Ardrew Homes SYDNEY UNIVERSITY	EAGLES 3 Damian Gate EAST COAST EAGLES 1 3 Joshus Terrey NORTH SHORE 1
Ryan Wells WOLLONGONG 8 Henry VcGregor UTS Mark Trehwella UTS 8 Michael Trent NORTH SHORE Andrew Polkinghome MACQUARIE UNIVERSITY 8 Ardrew Homes SYDNEY UNIVERSITY	3 Joshua Terrey NORTH SHORE 1
Mark Trehwella UTS 8 Michael Trent NORTH SHORE Andrew Polkinghome MACQUARIE UNIVERSITY 8 Ardrew Holmes SYDNEY UNIVERSITY	
Mark Trehwella UTS 8 Michael Trent NORTH SHORE Andrew Polkinghome MACQUARIE UNIVERSITY 8 Andrew Holmes SYDNEY UNIVERSITY	F B Inthe Reference PERMANY (N. P.
	E 3 Jack Schwarze PENNANT HILLS 1
	ERSITY 3 Wills Brassil MANLY-WARRINGAH 1
Ashwin Govender PENNANT HILLS 8 Ryan Pike UNSW/ES	3 Jack Lumsden NORTH SHORE 1
Leigh McWhiter SYDNEY UNIVERSITY 7 Thomas Chadwick UTS	3 Jared Medden EAST COAST EAGLES 1
Ben Youlten NORTH SHORE 6 William ³ earse SYDNEY UNIV	ERSITY 3 Sandy Bent MANLY-WARRINGAH 1
Tim Scoular MACQUARIE UNIVERSITY 6 James Dwyer EAST COAST E	EAGLES 3 Benjamin Woods UNSW/ES 1
Chris Cook WOLLONGONG 6 Rory Viller NORTH SHORE	E 3 Scott Easiey NORTH SHORE 1
Matthew Power EAST COAST EAGLES 6 Michael Gilicoat SYDNEY UNIV	ERSITY 3 Craig Pridgeon MANLY-WARRINGAH 1
Luke Murfitt MANLY-WARRINGAH 6 Gareth Benbow MANLY-WARR	INGAH 3 Kepen Cott WESTERN SUBURBS 1
Michael Atkinson SYDNEY UNIVERSITY 5 Jacob 3raham MANLY-WARR	INGAH 3 Jade Collyer WOLLONGONG 1
Richard Lynch NORTH SHORE 5 Patrick reland WOLLONGON	G 3 David Waters WESTERN SUBURBS 1
Jamea Mann EAST COAST EAGLES 5 Christopher Kendrick SYDNEY UNIV	ERSITY 3 Patrick Coghian SYDNEY UNIVERSITY 1
Michael Voyage NORTH SHORE 5 Jack Hawkine MANLY-WARR	UNGAH 3 Steven McWilliam WESTERN SUBURBS 1
Jonathan Lynes UTS 5 Daniel Keating PENNANT HILL	
Matthew Ahern MANLY-WARRINGAH 5 Brad Moore MACQUARIE U	JNIVERSITY 2 Joshua Shephard EAST COAST EAGLES 1
Kade Tangney NORTH SHORE 5 Dion Shaw SYDNEY UNIV	ERSITY 2 Liam Maddon EAST COAST EAGLES 1
Paul Kapiris UTS 5 Tom Hill NORTH SHORE	E 2 Simon Nash SYDNEY UNIVERSITY 1
James Brackin MACQUARIE UNIVERSITY 5 Kent Weir PENNANT HILI	LS 2 Joel McInemey PENNANT HILLS 1
Justin Hall MANLY-WARRINGAH 5 Daniel Kulk NORTH SHORI	E 2 Cameron Holmes NORTH SHORE 1
Luke Turner PENNANT HILLS 5 Troy Bartiett WOLLONGON	G 2 David Green WESTERN SUBURBS 1
Aaron Bantoft UNSW/ES 4 Anthony Clarke UNSW/ES	2 Cameron McManus MANLY-WARRINGAH 1
Brodie Gooper MACQUARIE UNIVERSITY 4 Jason Herry NORTH SHORE	E 2 Devid Smith PENNANT HILLS 1
Trent Roddan PENNANT HILLS 4 Tony _y SYDNEY UNIV	RESITY 2 Sam Pinchen EAST COAST EAGLES 1
Adrian Harry NORTH SHORE 4 Kevin Jones MACQUARIE U	JNIVERSITY 2 Chris Walsh SYDNEY UNIVERSITY 1
Levi Brain MANLY-WARRINGAH 3 Gary Jurch SYDNEY UNIV	ERSITY 2 David Lavender UTS 1
Cameron Smith PENNANT HILLS 3 Scott Dations MACQUARIEU	
Timothy Weston NORTH SHORE 3 James Costi NORTH SHOR	E 2 Darren Chapman EAST COAST EAGLES
Jordan Sarkodee WESTERN SUBURBS 3 Chris MacKinnon NORTH SHOR	

KEALY MEDAL UNDER 18 PREMIER CUP BEST & FAIREST

Monty	Krochmal	SYDNEY UNIVERSITY	16	Kane	Clark	PENNANT HILLS	4	Anthony	Hurst	NORTH SHORE	2
Dean	Costello	EAST COAST EAGLES	15	Tom	Davis	ST IGNATIUS, RIVERVIEW	4	Adam	Nixon	PENNANT HILLS	2
Dominic	Killworth	EAST COAST EAGLES	13	Louis	Feneroli	PENNANT HILLS	4	Dane	Roberton	SYDNEY UNIVERSITY	2
Ryan	Terrey	NORTH SHORE	12	Alexander	Foote	UNSW/ES	4	Daniel	Robinson	ST IGNATIUS, RIVERVIEW	2
Jarryd	Polley	WESTERN SUBURBS	11	Ben	Hyndes	WOLLONGONG	4	Blake	Schneider	WOLLONGONG	2
Todd	Considine	SYDNEY UNIVERSITY	10	Jay	Lewis	PENNANT HILLS	4	Jaren	Serdar	EAST COAST EAGLES	2
Fraser	Nixon	PENNANT HILLS	10	Aidan	MacCulloch	NORTH SHORE	4	Jordan	Stenmark	NORTH SHORE	2
Michael	Trent	NORTH SHORE	10	Harrison	Orr	SYDNEY UNIVERSITY	4	Joel	Sutherland	WOLLONGONG	2
Ben	Jones	ST GEORGE	9	Seamus	Pearson	WESTERN SUBURBS	4	Jonathon	Vitale	ST GEORGE	2
Thomas	Kickett	ST IGNATIUS, RIVERVIEW	9	Lachlan	Perris	ST GEORGE	4	Stephen	Wray	PENNANT HILLS	2
Alex	Foxall	EAST COAST EAGLES	8	Stuart	Turner	PENNANT HILLS	4	Callum	Andrews	ST GEORGE	2
Tate	Dimech	EAST COAST EAGLES	7	Jed	Anderson	ST IGNATIUS, RIVERVIEW	3	Fraser	Brown	CAMPBELLTOWN	1
Gabriel	Robbie	SYDNEY UNIVERSITY	7	Sean	Bowen	ST GEORGE	3	Ben	Catigiore	SYDNEY UNIVERSITY	1
Thomas	Aitken	SYDNEY UNIVERSITY	6	Max	Carter	NORTH SHORE	3	Kade	Drury	WOLLONGONG	1
Jacob	Brookfield	WOLLONGONG	6	Mitchell	Crawford	PENNANT HILLS	3	Charlie	El Zaibak	WESTERN SUBURBS	1
Patrick	Codling	NORTH SHORE	6	Thomas	Edmonds	PENNANT HILLS	3	Zachariah	Fenn	PENNANT HILLS	1
Mathew	Lemme	WESTERN SUBURBS	6	Adam	Flagg	ST IGNATIUS, RIVERVIEW	3	Max	Granger	WESTERN SUBURBS	1
Cameron	McKinlay	UNSW/ES	6	Matthew	Johnson	UNSW/ES	3	Thomas	Green	WOLLONGONG	1
Christian	Specha	WESTERN SUBURBS	6	Riordan	Lee	SYDNEY UNIVERSITY	3	Lachlan	Harris	NORTH SHORE	1
Nathan	Weldon-Bowen	SYDNEY UNIVERSITY	6	Stephen	Michaels	SYDNEY UNIVERSITY	3	Michael	Hartley	SYDNEY UNIVERSITY	1
Timothy	Weston	NORTH SHORE	6	James	Newbury	WESTERN SUBURBS	3	Alex	Hawtin	ST IGNATIUS, RIVERVIEW	1
Ethan	Barclay	EAST COAST EAGLES	5	Richard	Newell	NORTH SHORE	3	Brendan	Hogan	WOLLONGONG	1
Don	Bull	PENNANT HILLS	5	Jackson	Pecqueux	EAST COAST EAGLES	3	Barton	McCann	CAMPBELLTOWN	1
Andrew	Duthie	UNSWIES	5	Christopher	Polkinghorne	EAST COAST EAGLES	3	Bryce	McEvoy	ST GEORGE	1
Campbell	Ford	EAST COAST EAGLES	5	Giles	Robinson	UNSW/ES	3	Tate	Meredith	ST IGNATIUS, RIVERVIEW	1
Daniel	Lim	EAST COAST EAGLES	5	Joshua	Roebuck	WOLLONGONG	3	Kieren	Monteleone	CAMPBELLTOWN	1
David	Lycakis	ST GEORGE	5	Fletcher	Rowe	UNSW/ES	3	Mark	Mura	WOLLONGONG	1
Jack	Lynch	ST IGNATIUS, RIVERVIEW	5	Tom	Williamson	UNSW/ES	3	Kane	Murphy	ST IGNATIUS, RIVERVIEW	1
Jack	McAnespie	UNSW/ES	5	Anthony	Baddock	EAST COAST EAGLES	2	Michael	Nance	EAST COAST EAGLES	1
Joel	McInerney	PENNANT HILLS	5	James	Bloor	ST GEORGE	2	Gilbert	Patterson	WOLLONGONG	1
Yannick	Milligan-Saville	WESTERN SUBURBS	5	Tim	Bransgrove	NORTH SHORE	2	Angus	Robson	UNSWIES	1
Ben	Sharp	ST GEORGE	5	Dustin	Brown	ST GEORGE	2	Nick	Roubicek	ST IGNATIUS, RIVERVIEW	1
Mason	Thomson	WOLLONGONG	5	Zenton	Cook	CAMPBELLTOWN	2	Damon	Steer	EAST COAST EAGLES	1
Oliver	Tweeddale	PENNANT HILLS	5	Daniel	Cullen	ST GEORGE	2	Tom	Welch	ST IGNATIUS, RIVERVIEW	1
Jason	Andriske	ST GEORGE	4	Kenneth	Duthie	UNSW/ES	2	David	Wolfe	CAMPBELLTOWN	1
Robert	Bamford	WESTERN SUBURBS	4	Justin	Falconer	NORTH SHORE	2				
Tim	Barren	SYDNEY UNIVERSITY	4	Josh	Haddan	WOLLONGONG	2				
Alexander	Brooks	ST GEORGE	4	Geordie	Hawkins	WESTERN SUBURBS	2				

SANDERS MEDAL DIVISION TWO BEST & FAIREST

Liam	Davis	SOUTHERN POWER	23	Ben	Laid	CAMDEN	4	Paul	Sherwood	NOR-WEST	3	Jacob	Prince	UTS	1
Phillip	Hamer	SOUTHERN POWER	18	William	Oakley	SOUTHERN POWER	4	Gavin	Nottle	HOLROYD-PARRAMATTA	3	Tom	McGregor	UTS	1
Alan	Fritsch	SOUTHERN POWER	15	George	Capozzi	UTS	4	Andrew	Kyprianou	BALMAIN DOCKERS	3	Tommy	Randall	MANLY-WARRINGAH	1
Anthony	Bishop	HOLROYD-PARRAMATTA	15	Daniel	Graham	CAMDEN	4	Chris	Cranston	CAMDEN	3	Michael	Killicoat	SYDNEY UNIVERSITY	1
Matthew	Graham	SOUTHERN POWER	14	Stuart	McKelvie	UTS	4	Lewis	Bond	BALMAIN DOCKERS	3	Andrew	Travers	NOR-WEST	1
Josiah	Ayling	CAMDEN	12	Sireli	Fifita	HOLROYD-PARRAMATTA	3	John	Hook	UNSW/ES	3	Lachlan	Eldridge	NOR-WEST	1
Joshua	Cass	NOR-WEST	11	Steven	Neal	UTS	3	Luke	Lecek	ST GEORGE	2	Chris	Donovan	MANLY-WARRINGAH	1
Andrew	Thain	UTS	10	Jack	Pascoe	NOR-WEST	3	Aidan	Walsh	SYDNEY UNIVERSITY	2	lan	Allsop	MANLY-WARRINGAH	1
Bryce	Mayne	HOLROYD-PARRAMATTA	9	Phillip	Potter	UNSW/ES	3	David	Coffey	UTS	2	Jonathan	Vadasz	MANLY-WARRINGAH	1
Adam	Clark	SYDNEY UNIVERSITY	9	Luke	Schafer	UNSW/ES	3	David	Lavender	UTS	2	Luke	Jansson	SOUTHERN POWER	1
Jacob	Fox	UTS	8	David	Taylor	SOUTHERN POWER	3	Ryan	Eagle	UTS	2	Adrian	Ireland	UTS	1
Roch	Hanmore	UTS	8	Angus	Buncle	MANLY-WARRINGAH	3	Blake	Brendan	MANLY-WARRINGAH	2	Matthew	Pink	HOLROYD-PARRAMATTA	1
Chris	Peters	UNSW/ES	8	Evan	Kerr	SYDNEY UNIVERSITY	3	Joseph	Bray	HOLROYD-PARRAMATTA	2	Brad	Humphry	UNSW/ES	1
Alexander	Hinson	ST GEORGE	8	Max	Burch	BALMAIN DOCKERS	3	Mick	Carey	SYDNEY UNIVERSITY	2	Daniel	Coleman	CAMDEN	1
Joseph	La Pasta	SYDNEY UNIVERSITY	8	Michael	Kennedy	CAMDEN	3	Adam	Pearsall	ST GEORGE	2	Simon	Paterson	BALMAIN DOCKERS	1
Matthew	Scully	HOLROYD-PARRAMATTA	7	Gavin	Raper	ST GEORGE	3	Ben	Allen	HOLROYD-PARRAMATTA	2	David	Williams	ST GEORGE	1
Markus	Busch	BALMAIN DOCKERS	7	Anthony	Robertson	MANLY-WARRINGAH	3	Samuel	Way	UTS	2	Flynn	Pettersson	MANLY-WARRINGAH	1
Adam	Carmody	SOUTHERN POWER	7	Michael	Bellman	SOUTHERN POWER	3	Stephen	Davidson	NOR-WEST	2	Andv	Boehm	UNSW/ES	1
Alex	Whooley	UTS	6	John	Little	BALMAIN DOCKERS	3	Zac	Jardine	UTS	2	Paul	Di Vito	BALMAIN DOCKERS	1
Luke	Ayling	NOR-WEST	6	Ben	Cain	NOR-WEST	3	Jack	Scully	ST GEORGE	2	Josh	Evans	BALMAIN DOCKERS	1
Johnathon	Dowl	NOR-WEST	6	Mitchell	New	SOUTHERN POWER	3	Tony	Lv	SYDNEY UNIVERSITY	2	Christopher	Hickford	MANLY-WARRINGAH	1
Aaron	Cottrell	BALMAIN DOCKERS	6	Matthew	Dempster	ST GEORGE	3	Brendan	Cameron	NOR-WEST	2	Luke	Maunder	ST GEORGE	1
Ryan	Kennedy	SYDNEY UNIVERSITY	õ	Boyd	Arndell	BALMAIN DOCKERS	3	Troy	Taylor	MANLY-WARRINGAH	2	Daniel	Mountford	MANLY-WARRINGAH	1
Nicholas	Haslem	UTS	5	Jarod	Thomson	NOR-WEST	3	Michael	Goodwin	BALMAIN DOCKERS	2	Shaun	Fewings	UNSW/ES	1
Chris	Graf	NOR-WEST	5	Andrew	Munns	HOLROYD-PARRAMATTA	à	Thomas	Whiting	UTS	2	Justin	Hall	MANLY-WARRINGAH	1
Philip	Horrell	MANLY-WARRINGAH	5	Rhvs	Lawson	CAMDEN	ã	David	Backler	UNSW/ES	2	Liam	Aggett	SOUTHERN POWER	1
Andrew	Tarasuik	ST GEORGE	5	Nicholas	Robinson	UTS	à	Rowan	Barnes	SYDNEY UNIVERSITY	2	Ashlev	Condon	NOR-WEST	1
Kale	Temple	SYDNEY UNIVERSITY	5	Rhys	Davis	SOUTHERN POWER	3	Matthew	Ryan	UTS	2	Luke	Mansbridge	HOLROYD-PARRAMATTA	1
Dion	Burke	BALMAIN DOCKERS	5	Daniel	Pearson	MANLY-WARRINGAH	3	Evan	Corvino	ST GEORGE	2	Cameron	McManus	MANLY-WARRINGAH	1
Troy	Cole	ST GEORGE	5	Matthew	Ophof	HOLROYD-PARRAMATTA	3	Ryan	Johnston	HOLROYD-PARRAMATTA	2	Casev	Wenselowski	NOR-WEST	1
Beniamin	Reid	CAMDEN	5	Jonathan	Spragg	UTS	3	Andrew	Holmes	SYDNEY UNIVERSITY	2	Christopher	Reichman	BALMAIN DOCKERS	1
Paul	Sain	ST GEORGE	5	Alex	Crowe	SYDNEY UNIVERSITY	3	Christian	Van Reede	UNSW/ES	2	Owen	Butcher	NOR-WEST	1
Joel	Parsons	HOLROYD-PARRAMATTA	5	Daniel	Rixon	ST GEORGE	2	David	Fiora	SYDNEY UNIVERSITY	2	Mark	Hill	HOLROYD-PARRAMATTA	4
Jacob	Swarts	SYDNEY UNIVERSITY	1	Barry	Holland	UTS	2	Simon	Davies	SOUTHERN POWER	2	Stuart	Brierty	SOUTHERN POWER	1
Paul	Webster	NOR-WEST	4	Joshua	Young	MANLY-WARRINGAH	3	Josh	James	NOR-WEST	2	Stuart	Diferty	SOUTHERN FOWER	'
Mark	Leach	HOLROYD-PARRAMATTA	4	Scott	Middleton	SYDNEY UNIVERSITY	3	Brenton	Sommerville	HOLROYD-PARRAMATTA	2 1				
Paul	Kapiris	UTS	4	Ben	Thomas	NOR-WEST	2	Thomas	Chadwick	UTS	1				
		UTS	4	Nick			3				1				
Andrew	Davis	015	4	INICK	Whitehead	BALMAIN DOCKERS	3	Lawson	Williams	BALMAIN DOCKERS	1				

MCFARLANE MEDAL DIVISION THREE BEST & FAIREST

Lachlan	Smith	PENRITH	27	Peter	Le Breton	MACQUARIE UNIVERSITY	4	Trent	Wright	CAMPBELLTOWN	2	Dean	Murrav	HOLROYD-PARRAMATTA	1
Daniel	Gojanovic	MOOREBANK SPORTS	13	Marc	Summers	PENNANT HILLS	4	Campbell	Ford	EAST COAST EAGLES	2	Bradley	Freney	HOLROYD-PARRAMATTA	1
James	Ford	EAST COAST EAGLES	12	Beniamin	Robinson	PENRITH	4	Jared	Madden	EAST COAST EAGLES	2	Mark	Rice	MACQUARIE UNIVERSITY	1
David	Bradlev	PENRITH	11	Ryan	Murphy	SOUTHERN POWER	4	Phil	Ragno	EAST COAST EAGLES	2	Warren	LM	MACQUARIE UNIVERSITY	1
Mark	Woodford	PENRITH	11	Jamie	Crichton	SYDNEY UNIVERSITY	4	Nathan	Pram	EAST COAST EAGLES	2	Shaun	Wicker)	MOOREBANK SPORTS	1
Douglas	Showell	SOUTHERN POWER	9	Rowan	BARNES	SYDNEY UNIVERSITY	4	Matthew	Scoular	MACQUARIE UNIVERSITY	2	Nathan	Breen	PENNANT HILLS	1
Clint	Colaiacovo	SOUTHERN POWER	ğ	Steven	Boyd	UTS	4	Samuel	Midland	MACQUARIE UNIVERSITY	2	Chad	Elegy	PENNANT HILLS	1
John	Colbert	UTS	9	William	Cares	CAMPBELLTOWN	3	Simon	Lawrenson	MACQUARIE UNIVERSITY	2	Josh	Mott	PENNANT HILLS	1
Jared	Mullanev	CAMPBELLTOWN	8	Matthew	Money	CAMPBELLTOWN	3	Charles	Bickersteth	MACQUARIE UNIVERSITY	2	David	Corder	PENNANT HILLS	1
David	Marsh	MACQUARIE UNIVERSITY	8	Gary	Webb	CAMPBELLTOWN	3	Benjamin	Nortie	MOOREBANK SPORTS	2	Michael	White	PENNANT HILLS	1
Daniel	Saunders	MOOREBANK SPORTS	8	Blake	McCrassen	CAMPBELLTOWN	3	Wade	Apps	MOOREBANK SPORTS	2	Brent	Frankish	PENNANT HILLS	1
Adam	Moore	MOOREBANK SPORTS	8	Ben	Hynes	EAST COAST EAGLES	3	Bradley	Schopp	MOOREBANK SPORTS	2	Matthew	Hayman	PENNANT HILLS	1
Paul	Markou	MOOREBANK SPORTS	8	Matthew	Scholz	EAST COAST EAGLES	3	Matthew	Payne	PENRITH	2	Zachariah	Fenn	PENNANT HILLS	1
Taimus	Werner-Gibbings	SYDNEY UNIVERSITY	7	Damian	Gatte	EAST COAST EAGLES	3	Jon	Butcher	SOUTHERN POWER	2	Markus	Fleschutz	PENNANT HILLS	1
Karl	Chesterman	SYDNEY UNIVERSITY	7	Steven	Roberts	EAST COAST EAGLES	3	lan	Holder	SOUTHERN POWER	2	Grant	Kells	PENRITH	1
Shaun	Silver	UTS	7	Liam	Madden	EAST COAST EAGLES	3	Ben	Johnson	SOUTHERN POWER	2	Joshua	Anasis	PENRITH	1
Nicholas	Allardice	UTS	7	Omar	Abdullatif	HOLROYD-PARRAMATTA	3	Joel	Thomson	SOUTHERN POWER	2	Bryce	Roney	PENRITH	1
Hayden	Banger	EAST COAST EAGLES	6	Craig	Watson	HOLROYD-PARRAMATTA	3	Brendan	Mott	SOUTHERN POWER	2	Quinton	Beavan	PENRITH	1
Peter	Hvndman	MACQUARIE UNIVERSITY	6	Jeremy	Baird	HOLROYD-PARRAMATTA	3	Christopher	Perkins	SYDNEY UNIVERSITY	2	Luke	Jansson	SOUTHERN POWER	1
Rhys	Horton	MOOREBANK SPORTS	6	Shannon	Altoriav	HOLROYD-PARRAMATTA	3	Havden	Conrov	SYDNEY UNIVERSITY	2	Duane	Wild	SOUTHERN POWER	1
Max	McNamara	PENRITH	6	Jordan	Bell	MACQUARIE UNIVERSITY	3	Lachlan	McKendrick	SYDNEY UNIVERSITY	2	Callum	Kennedy	SYDNEY UNIVERSITY	1
Rvan	O'Grady	UTS	6	Robert	Thompson-Laing	MOOREBANK SPORTS	3	Alex	Crowe	SYDNEY UNIVERSITY	2	Evan	Kerr	SYDNEY UNIVERSITY	1
Zenton	Cook	CAMPBELLTOWN	5	Blake	Parker	MOOREBANK SPORTS	3	Simon	Cutlack	UTS	2	Lachlan	Godfrey	SYDNEY UNIVERSITY	1
Ashley	Moeller	EAST COAST EAGLES	5	Daniel	McCOrtnac	MOOREBANK SPORTS	3	Andrew	Kardash	UTS	2	Tom	Stemfod	UTS	1
James	Collis	EAST COAST EAGLES	5	Ashwin	Govender	PENNANT HILLS	3	Richard	Benson	UTS	2	Adrian	Ireland	UTS	1
Mark	Bell	MACQUARIE UNIVERSIT2Y	5	Nathan	Rowley	PENRITH	3	Joshua	Cowell	UTS	2				
Gavin	Nixon	MACQUARIE UNIVERSITY	5	Rhys	Davis	SOUTHERN POWER	3	Zac	Jardine	UTS	2				
Jamie	Boyanton	MOOREBANK SPORTS5	5	Ryan	Fornasari	SOUTHERN POWER	3	Hayden	Baker	UTS	2				
Adam	Furley	MOOREB5ANK 5SPORTS	5	Léigh	Hitchcock	SOUTHERN POWER	3	Daniel	McGrath	UTS	2				
Mitchell	Donovan	MOOREBANK SPORTS	5	Cameron	Byrom	SOUTHERN POWER	3	Luke	Zantvood	UTS	2				
Victor	Pham	MOOREBANK SPORTS	5	Daniel	Stanton	SOUTHERN POWER	3	Sam	Lindner	UTS	2				
Andrew	Clarke	PENNANT HILLS	5	Brendan	Andrews	SOUTHERN POWER	3	Luke	McCormack	UTS	2				
Drew	Bribe	PENNANT HILLS	5	Julian	Crowley	SYDNEY UNIVERSITY	3	Raymond	Love	CAMPBELLTOWN	1				
Blair	Hatherley	PENNANT HILLS	5	Keagan	Werner-Gibbings	SYDNEY UNIVERSITY	3	Chantha	Pal	CAMPBELLTOWN	1				
Tayt	Corless	PENRITH	5	Alex	Shain	SYDNEY UNIVERSITY	3	Kieren	Monteleone	CAMPBELLTOWN	1				
Harley	Mangham	SOUTHERN POWER	5	Jacob	Prince	UTS	3	Kyle	Bradley	CAMPBELLTOWN	1				
Chris	Guild	SOUTHERN POWER	5	John	Ritchie	UTS	3	Chris	Schafer	CAMPBELLTOWN	1				
Jenny	Katz	SYDNEY UNIVERSITY	5	Phillip	Taylor	UTS	3	Liam	Patira	EAST COAST EAGLES	1				
Jay	Edwards	CAMPBELLTOWN	5	Henry	Baldock	UTS	3	Matthew	Bailey	EAST COAST EAGLES	1				
Grant	Crompton	CAMPBELLTOWN	4	Daniel	Flanagan	UTS	3	Chad	Herbert	EAST COAST EAGLES	1				
Peter	Grzic	MACQUARIE UNIVERSITY	4	David	Beaton	UTS	3	Scott	Nolan	HOLROYD-PARRAMATTA	1				
Darryn	Avery	MACQUARIE UNIVERSITY	4	Mark	Ciavarella	UTS	3	Nathan	McLean	HOLROYD-PARRAMATTA	1				
Jeff	Hardman	MACQUARIE UNIVERSITY	4	Nick	Hudson	CAMPBELLTOWN	2	Jared	Flemine	HOLROYD-PARRAMATTA	1				

ARMSTRONG MEDAL DIVISION FOUR BEST & FAIREST

Jason	Ware	PENRITH	23	Luke	Coscia	MAC UNI KOOKAS	40	Denist	Gojahovic	MOOREBANK SPORTS	3	Darryn	Avery	MAC UNI WARRIDRS	2
Salem	Kassem	AUBURN	16	Luke	Simpson	UNSWES	4	Sitteri	Hares	UTS	3	Overlief	Schesof	PENHITH	2
Steven	Powell	MAC UNI WARRIORS	15	Ava.	Smith	UNSWES	4	James	Perrett	SOUTHERN POWER	3	Scott	Braid	NOR-WEST	2
Ozem	Kassem	AUBURN	14	Addition	Sitter,	UTS	4	Blake	Parker	MOOREBANK SPORTS	3	Fiyun	Pettersson	MANLY-WARRINGAH	2
Hakam	Kassem	AUBURN	13	Bobhy	Vidakovic	UTS	4	Emad	Et Kheiz	AUBURN	3	Justin	Dit	SYDNEY UNIVERSITY	2
Mark	Ognibere	MANLY-WARRINGAH	12	Benjamin	Stork	MAC UNI WARRIORS	4	Shadi	Falaj	AUBURN	3	Joshua	Martin	UNSIMES	2
Nick	Milkins	NOR-WEST	51	Andrew	Kent	MAG UNI KOOKAS	4	Chris	Coltre	NOR-WEST	2	Zac	Waters	SYDNEY UNIVERSITY	2
Simon	Graham	SAINTS a f.u	31	Robert	Fallon	SYDNEY UNIVERSITY	4	David	Balley	UTS	3	Rowan	Pryor	MAC UNI WARFIORS	2
Cheyne	Anderson	SOUTHERN POWER	10	Blair	McFarlane	SYDNEY UNIVERSITY	4	URan	O'Dwytr	UTS	3	Anthony	Pattison	uts	2
Leigh	Wilson	SAINTS all c	10	Eamoan	Byme	MAC UNI WARRIORS	4	Gordon	Howoff	PENRITH	3	James	Cursidine	MAC UNI KOOK45	2
Chris	Day	MAC UNI KOOKAS	9	South	Uglow	MAC UNI WARRIORS	4	Torry	Rokov	SOUTHERN POWER	3	Martin	Smith	SAINTS alto	2
Mohamed	Moussa	AUBURN	9	Paul	Love	SOUTHERN POWER	+	Time	Bures	SAINTS all c	3	Jeff	Hadman	MAC UNI WARRIORS	2
Ben	Wright	CAMDEN	8	Donald	Diminock	AUBURN	4	Ben	Gwilliam	SYDNEY UNIVERSITY	3	Jarson	Etas	SAINTS #16	2
David	Coakley	SAINTS a f.c.	8	Stephen	Chase	NOR-WEST	4	Robert	Oppenheimer	SYDNEY LINIVERSITY	3	Shane	Cavagnino	MOOREBANK SPORTS	2
dosh	Alport	MOOREBANK SPORTS		Lake	Zaotwood	UTS	3	Doh	Waterston	SANTS a.f.c	3	Adam	Tremetien	SAINTS a.f.c	2
Chris	King	UNSWIES	8	Simon	Lawrenson	MAC UNE KOOKAS	3	Multinese	Seckold	MOOREBANK SPORTS	3.	Bam	Lockhett	PENRITH	2
Deeti	Somerville	GAINTS afc	2	Juseph	Density	MOOREBANK SPORTS	3	Matthew	Payne	PENRITH	3	Ryart	Parsons	SOUTHERN POWER	2
Ty	Devis	MOOREBANK SPORTS	7	Peter	Richardson	NOR-WEST	3	Marcus	Junes	SYDNEY UNIVERSITY	3	Damiais	Trounde	SYDNEY UNIVERSITY	2
Craig	Bames	SAINTS at c	7	Magnus	Minnaar	MOOREBANK SPORTS	3	Nasser	Hussein	AUBURN	3	Matthew	Paall	MOOREBANK SPORTS	2
Adam	Conmy	MANLY-WARRINGAH	7	Gregory	Allets	SAINTS at.c	3	Michael	Twohig	MAC UNI KOOKAS	3	Ryan	O'Grady	UTS	2
Brendan	Ming	MOOREBANK SPORTS	7	Chris	Lowe	NOR-WEST	3	Jesse	Bray	NOR-WEST	3	Citris	Turner	SOUTHERN POWER	2
Michael	Hutching	UNSIWES	6	Matthew	Bourke	MAC UNI WARRIORS	3	Tom	Halt	PENRITH	3	Stewart	Pom	NOR-WEST	2
Doug	Linorth	NOR-WEST	8	Benjamin	Stark	MAC UNI KOOKAS	3	Dasin	Abeygoorawardana	SYDNEY UNIVERSITY	3	Shawn	Wicken	MOOREBANK SPORTS	2
Aaron	Skinner	NOR-WEST	6	Adam	Janes	MANLY-WARRINGAH	3	Rameh	Zaoud	AUBURN	3	Brendan	Contelly	HOLROYD-PARRAMATTA	2
Jonathan	Barry	PENRITH	6	Chris	Graham	MANLY WARRINGAH	3	Nathan	White	PENRITH	Z	Brock	Gibson	NOR-WEST	2
Mark	Jackson	PENRITH	5	Declan	Byrre	MANLY-WARRINGAH	3	Shane	Willoughby	MAC UNI WARRIORS.	2	Benjamet	Cracknell	CAMDEN	2
Chris	Hayes	MAC UNI WARRIORS	6	Christian	Totle.	PENRITH	3	Torn	Humphrey	UTS	2	Greg	Walker	MANLY-WARRINGAH	2
Devid	MacGee	uts	6	Charten	Patridge	UTS	3	Aaron	Parker	SOUTHERN POWER	2	David	Munday	MAC UNI WARRIORS	2
Soott	Laid	CAMDEN	5	Anthony	Leach	UTB .	3	Brendan	Andrews	SOUTHERN POWER	2	Nathan	Jackson	MAC UNI KOOKAS	z
George	Harbor	UTS	5	Jonathan	Bocking	UTS	3	Michael	Davidson	UNSWIES	2	Adam	Stacey	SOUTHERN POWER	2
Kew	Quinn	UNSWES	5	Moustafa	Nahle	AUBURN	3	Aaron	Harch	MAC UN KOOKAS	2	Liam	Waters	UTS	2
Owen	Williams	MANLY WARRINGAH	5	Gareth	Hood	MAC UNI WARRIORS	3	South	AddicidE	MANLY WARRINGAH	2	Steven	Chichester	SAINTS ATE	2
Ganth	Smith	MAC UNI WARRIORS	5	Citris	Midlam	ÚTS.	3	Tenothy	Lawson	MAC UNI KOOKAS	2	Temothy	Lewis	SYDNEY UNIVERSITY	2
Omer	Kassem	ALIEURN	5	netA	Kelly	UTS	3	Jonny	Katz	SYDNEY UNIVERSITY	2	Mapd	Hussein	AUBURN	7
Luke	Slobin	MANLY WARRINGAH	5	20mile	Crichton	SYDNEY UNIVERSITY	3	Leigh	Flavelle	MOOREBANK SPORTS	2	Peter	Gondall	SAINTS at c	2
Peter	Dormeire	MOOREBANK SPORTS	5	Chus	Harry	MOOREBANK SPORTS	3	Kit	Drury	UNSWES	2	Cfets.	Kyle	NOR-WEST	2
Adam	Newton	NOR-WEST	5	Adrian	Lai	MAC UNI WARRIORS	3	Rarbie	Taha	AUBURN	2	Mohamed	Taha	AUBURN	2
Settend	Yotames.	PENRITH	5	Daniel	Human	MOOREBANK SPORTS	3	Andraw	Wright	MANLY-WARRINGAH	2	Matthew	Scoular	MAC UNI KOOKAS	2
Nicholas	Denko	MOOREBANK SPORTS	5	Callan	Kennedy	SYDNEY UNIVERSITY	3	Matthew	Chaplin	MAC UNI KOOKAS	2	Martin	Ingham	NOR WEST	2
David	Elliot	CAMDEN	5	Dane	Dryer	CAMDEN	3	Jason	Ring	SAINTS a t c	2	David	Finta	SYDNEY UNIVERSITY	2
Rodney	Bicomfield	SOUTHERN POWER	5	Lachian	Abbolt	SYDNEY UNIVERSITY	3	Anthony	state	NOR-WEST	2	Motthew	Giles	MOOREBANK SPORTS	2
Siraj	Mustapha	AUBURN	5	Grant	Bartholomieus	SAINTS #1c	3	Paul	Kalogennis	UTS	2	Doug	Stowell	SOUTHERN POWER	2
Michael	Duniea	SAINTS af c	5	Adam	Westwood	MOOREBANK SPORTS	3	Cameron	Gallo	MANLY-WARRINGAH	2	Alex	Growe	SYDNEY UNIVERSITY	2

Rodney	Sheraton	MOOREBANK SPORTS	2	Benjamin	Hutton	MAC UNI KOOKAS	1
Bradley	Cavitnagh	SOUTHERN POWER	2	Juck	Ponton	PENRITH	- 1
Stephan	Marus	MAC UNI WARRIORS	2	Luive	Coscia	MAC UNI WARRIERS	- 0
los	Harte	UTS	2			÷.	
Ryan	Fomasari	SOUTHERN POWER	2				
Jason	Hayes	CAMDEN	7				
Daniel	Hope	MOOREBANK SPORTS	1				
fico#	Barton	SOUTHERN POWER	1				
Menaka	DeAlwis	MAG UNI KOOKAS	1				
Ben	Monaghan	HOLROYD-PARRAMATTA	1				
Logan	Tembuli	MOOREBANK SPORTS	31				
John	Davidson	NOR WEST	1				
Manprent	Banga	CAMDEN	1				
Robbie	Marrison	HOLROYD-PARRAMATTA	1				
Kevin	Bampath	HOLROYD-PARRAMATTA	1				
Darten	Fagan	MANLY-WARRINGAR	3				
Ammar	Jamal edine	AUBURN	0				
Richard	Benson	บาร	1				
David	Peterson	MANLY-WARRINGAH	1				
Richard	Brasier	MAC UNI KOOKAS	1				
Thomas	Shaw	SAINTS a.f.c	1				
Luke	Genunit	MAC UNI KOOKAB	0				
Chris	Hautok	CAMDEN	1				
Cash	Rainbow	MOOREBANK SPORTS	<u>.</u>				
Mark.	Burna	HOLROYD-PARRAMATTA	1				
Nicholas	Peny	UTS	89				
Daniel	Caruana	UTS	1				
Robert	Lavery	SYDNEY UNIVERSITY					
Jarryd	Smith	HOLROYD PARRAMATTA	1				
Chris	Borg	CAMPEN	1				
Robert	Comans	MANLY WARRINGAH	1				
Becjamin	Priest	PENBITH	1				
Nevin	Natio	MAC UNI WARRIORS	1				
Richard	Whatton	MANLY WARRINGAH					
Patrick	flobt	MAC UNI KOOKAS	1				
Peter	Marageow	UNSWIES	1				
Jason	Bradley	PENRIDI	1				
Bergamin	Nortie	MOOREBANK SPORTS	1				
Stephen	Davidson	NOR-WEST					
Michael	Silk	MOOREBANK SPORTS					
Jason	Napiorkowski	SYDNEY UNIVERSITY					
Adrian	Fromm	SYDNEY UNIVERSITY					
Ben	Chapman	MAC UNI WARRIORS					
Nathan	Rowley	PENRTH	1				
Muhamad	Yaghi	AUBURN					
Dyian	Hoskins	CAMDEN					
Jutte	Middlemiss	BOUTHERN POWER					
Luke	Delaney	HOLROYD PARRAMATTA					

HART MEDAL UNDER 18 CHALLENGE CUP BEST & FAIREST

Matthew	Payne	PENRITH	19	Joel	Smith	SOUTHERN POWER	3
Maddis	Bishop	SOUTHERN POWER	17	Jackson	Claridge	MOOREBANK SPORTS	3
Bryce	Mayne	HOLROYD-PARRAMATTA	15	David	Berger	EAST COAST EAGLES	2
Adam	Sharp	PENRITH	14	Alec	Benson	MACQUARIE UNIVERSITY	2
Ryan	Johnston	HOLROYD-PARRAMATTA	13	Jack	Coghlan	MANLY-WARRINGAH	2
Jack	Ponton	PENRITH	13	Walter	Koch	MANLY-WARRINGAH	2
Angus	McKenzie -Wills	MANLY-WARRINGAH	12	Ziggy	Middendorf	MACOUARIE UNIVERSITY	2
George	Fourtsadakis	SOUTHERN POWER	11	Lewis	Dawson	MOOREBANK SPORTS	2
Adam	Hutt	EAST COAST EAGLES	8	David	Jackson	SOUTHERN POWER	2
Scott	Nolan	HOLROYD-PARRAMATTA	7	Adrian	Rodriguez	MOOREBANK SPORTS	2
Adam	Brockway	MACOUARIE UNIVERSITY	6	Jaylan	Tahtali	MANLY-WARRINGAH	2
Jye	Brennan	HOLROYD-PARRAMATTA	6	Albert	Leung	HOLROYD-PARRAMATTA	2
Michael	Prepost	MOOREBANK SPORTS	6	Joshua	Bancroft	EAST COAST EAGLES	2
Brandon	McLean	SOUTHERN POWER	5	Cleveland	Garven	MOOREBANK SPORTS	2
Liam	Murphy	PENRITH	5	Matthew	Cahill	HOLROYD-PARRAMATTA	2
Thomas	Thurgarland	MANLY-WARRINGAH	5	Steven	Acland	EAST COAST EAGLES	2
Elliott	Stillman	MACOUARIE UNIVERSITY	5	James	Furci	SOUTHERN POWER	2
Jackson	Pecqueux	EAST COAST EAGLES	5	Daniel	Schroot	PENRITH	2
Jesse	Clark	EAST COAST EAGLES	5	Zachariah	Fenn	MACOUARIE UNIVERSITY	2
Alex	O'Dea	MACOUARIE UNIVERSITY	4	Matthew	Young	SOUTHERN POWER	2
Nick	Fedor	MANLY-WARRINGAH	3	Thomas	Van Greunsven	SOUTHERN POWER	2
Henry	Tier	MANLY-WARRINGAH	3	Thomas	Martin	HOLROYD-PARRAMATTA	1
Matthew	Digges	MACOUARIE UNIVERSITY	3	Jack	O'Reilly	HOLROYD-PARRAMATTA	1
Jackson	Swarbrick	PENRITH	3	Benjamin	Sewell	MACQUARIE UNIVERSITY	1
Samuel	Johnson	SOUTHERN POWER	3	Tate	Dimech	EAST COAST EAGLES	1
Ben	McGovern	PENRITH	3	Jeremy	Pilat	MANLY-WARRINGAH	1
Shaun	Duggan	MOOREBANK SPORTS	3	Peter	Frost	MACOUARIE UNIVERSITY	1
Bryce	McEvoy	MOOREBANK SPORTS	3	Allan	Leabeater	EAST COAST EAGLES	1
Nicholas	Coaldrake	MACQUARIE UNIVERSITY	3	Jasper	Lambe	MANLY-WARRINGAH	1
Blake	Russell	EAST COAST EAGLES	3	Ned	Simes	MOOREBANK SPORTS	1
Cameron	Ludowyke	MANLY-WARRINGAH	3	Jaylan	Tahtali	MANLY-WARRINGAH	1
Ryan	Forrester	MOOREBANK SPORTS	3	Harley	Stibbard	PENRITH	1
Jarryd	Smith	HOLROYD-PARRAMATTA	3	Grady	Tapping	PENRITH	1
Campbell	Hislop	PENRITH	3	Marco	Coledan	HOLROYD-PARRAMATTA	1
Matthew	Goldsworthy	EAST COAST EAGLES	3	Brent	Johnston	HOLROYD-PARRAMATTA	1
Ryan	Wearne	MANLY-WARRINGAH	3	Sebastian	Bellagamba	MOOREBANK SPORTS	1